# California 540

## 2016 Personal Income Tax Booklet

Members of the Franchise Tax Board

Betty T. Yee, Chair Fiona Ma, CPA, Member Michael Cohen, Member

### **Table of Contents**

Important Dates	2016 California Tax Table792016 California Tax Rate Schedules84How To Get California Tax Information86Privacy Notice86
Instructions for Schedule D (540)	Automated Phone Service87

### **Important Dates**

When the due date falls on a weekend or holiday, the deadline to file and pay without penalty is extended to the next business day.

April 18, 2017**	Last day to file and pay the 2016 amount you owe to avoid penalties and interest.* See form FTB 3519 for more information.
	* If you are living or traveling outside the United States on April 18, 2017, the dates for filing your tax return and paying your tax are different. See form FTB 3519 for more information.
	**Due to the federal Emancipation Day holiday observed on April 17, 2017, tax returns filed and payments mailed or submitted on April 18, 2017, will be considered timely.
October 16, 2017	Last day to file or e-file your 2016 tax return to avoid a late filing penalty and interest computed from the original due date of April 15, 2017.
April 18, 2017* June 15, 2017 September 15, 2017 January 16, 2018	The dates for 2017 estimated tax payments. Generally, you do not have to make estimated tax payments if your California withholding in each payment period totals 90% of your required annual payment. Also, you do not have to make estimated tax payments if you will pay enough through withholding to keep the amount you owe with your tax return under \$500 (\$250 if married/registered domestic partner (RDP) filing separately). However, if you do not pay enough tax either through withholding or by making estimated tax payments, you may have an underpayment penalty. See Form 540-ES instructions for more information.  *Due to the federal Emancipation Day holiday observed on April 17, 2017, tax returns filed and payments mailed or submitted on April 18, 2017, will be considered timely.

#### \$\$\$ for You

#### **Earned Income Tax Credit**

- Federal Earned Income Tax Credit (EIC) EIC reduces your federal tax obligation, or allows a refund if no federal tax is due. You may qualify if you earned less than \$47,955 (\$53,505 if married filing jointly) and have qualifying children or you have no qualifying children and you earned less than \$14,880 (\$20,430 if married filing jointly). Call the Internal Revenue Service (IRS) at 800.829.4477 and when instructed enter topic 601, see the federal income tax booklet, or go to the IRS website at irs.gov and search for eitc assistant.
- California Earned Income Tax Credit (EITC) EITC reduces your California
  tax obligation, or allows a refund if no California tax is due. You may qualify if
  you have wage income earned in California of less than \$14,162. You do not
  need a child to qualify. For more information go to ftb.ca.gov and search for
  EITC or get form FTB 3514 California Earned Income Tax Credit.

**Refund of Excess State Disability Insurance (SDI)** – If you worked for at least two employers during 2016 who together paid you more than \$106,742 in wages, you may qualify for a refund of excess SDI. See the instructions on page 14.

#### **Common Errors and How to Prevent Them**

Help us process your tax return quickly and accurately. When we find an error, it requires us to stop to verify the information on the tax return, which slows processing. The most common errors consist of:

- Claiming the wrong amount of estimated tax payments.
- Claiming the wrong amount of standard deduction or itemized deductions.
- Making tax computation errors.
- · Entering the amounts on the wrong line.
- Claiming the wrong amount of withholding by incorrectly totaling or transferring the amounts from your W-2.
- · Failing to transfer amounts correctly.
- Failing to enter all required information or attach required schedules.
- Claiming the wrong amount of withholding tax credit by incorrectly totaling or transferring the amounts from your withholding documents.

To avoid errors and help process your tax return faster, use these helpful hints when preparing your tax return.

#### Claiming estimated tax payments:

- Verify the amount of estimated tax payments claimed on your tax return
  matches what you sent to the Franchise Tax Board (FTB) for that year. Go
  to ftb.ca.gov and search for myftb account to view your total estimated tax
  payments before you file your tax return.
- Verify the overpayment amount from your 2015 tax return you requested to be applied to your 2016 estimated tax.
- If the FTB records do not match the amount of estimated tax payments claimed, a "Return Information Notice" will be sent explaining the difference.

#### Claiming state disability insurance:

 Verify the amount of State Disability Insurance (SDI) used to figure the amount of excess SDI claimed on Form 540, line 74, matches amounts from your W-2's

#### Claiming standard deduction or itemized deductions:

- Verify the adjusted gross income amount on Form 540, line 17 is calculated correctly.
- See Form 540, line 18 instructions and worksheets for the amount of standard deduction or itemized deductions you can claim.

#### Computing your tax:

- Verify the total tax amount on Form 540, line 64 is calculated correctly.
- Go to ftb.ca.gov and search for tax calculator to compute your tax with the tax calculator or with the tax tables.
- Locate the correct tax amount from the tax table (page 79) and transfer it to your tax return correctly.
- Verify any affected schedule to ensure that the total tax amount is correctly transferred over.

#### Use e-file

 By using e-file, you can eliminate many common errors. Go to ftb.ca.gov and search for efile options.

By using the helpful hints above, you assist in preventing delays in processing your tax return and unnecessary account adjustments.

### Do I Have to File?

#### **Steps to Determine Filing Requirement**

Step 1: Is your gross income (all income received from all sources in the form of money, goods, property, and services that are not exempt from tax) more than the amount shown in the California Gross Income chart below for your filing status, age, and number of dependents? If yes, you have a filing requirement. If no. go to Step 2.

Step 2: Is your adjusted gross income (federal adjusted gross income from all sources reduced or increased by all California income adjustments) more than the amount shown in the California Adjusted Gross Income chart below for your filing status, age, and number of dependents? If yes, you have a filing requirement. If no, go to Step 3.

Step 3: If your income is less than the amounts on the chart you may still have a filing requirement. See "Requirements for Children with Investment Income" and "Other Situations When You Must File." Do those instructions apply to you? If yes, you have a filing requirement. If no, go to Step 4.

Step 4: Are you married/registered domestic partner (RDP) filing separately with separate property income? If no, you do not have a filing requirement. If yes, prepare a tax return. If you owe tax, you have a filing requirement.

On 12/31/16,	and on 12/31/16,	California Gross Income		California Adjusted Gross Income				
my filing status was:	my age was:		Dependents		Dependents			
	(If your 65th birthday is on January 1, 2017, you are considered to be age 65 on December 31, 2016)	0	1	2 or more	0	1	2 or more	
Single or Head of household	Under 65 65 or older	16,597 22,147	28,064 30,747	36,664 37,627	13,278 18,828	24,745 27,428	33,345 34,308	
Married/RDP filing jointly Married/RDP filing separately (The income of both spouses/RDPs must be combined; both spouses/RDPs may be required to file a tax return even if only one spouse/RDP had income over the amounts listed.)	Under 65 (both spouses/RDPs) 65 or older (one spouse/RDP) 65 or older (both spouses/RDPs)	33,197 38,747 44,297	44,664 47,347 52,897	53,264 54,227 59,777	26,558 32,108 37,658	38,025 40,708 46,258	46,625 47,588 53,138	
Qualifying widow(er)	Under 65 65 or older		28,064 30,747	36,664 37,627		24,745 27,428	33,345 34,308	
Dependent of another person Any filing status	Any age	More than your standard deduction (Use the California Standard Deduction Worksheet for Dependents on page 11 to figure your standard deduction.)						

#### **Requirements for Children with Investment Income**

California law conforms to federal law which allows parents' election to report a child's interest and dividend income from children under age 19 or a student under age 24 on the parent's tax return. For each child under age 19 or student under age 24 who received more than \$2,100 of investment income in 2016, complete Form 540 and form FTB 3800, Tax Computation for Certain Children with Investment Income, to figure the tax on a separate Form 540 for your child.

If you qualify, you may elect to report your child's income of \$10,500 or less (but not less than \$1,050) on your tax return by completing form FTB 3803, Parents' Election to Report Child's Interest and Dividends. To make this election, your child's income must be only from interest and/or dividends. To get forms FTB 3800 or FTB 3803, see "Order Forms and Publications" or go to ftb.ca.gov.

#### Other Situations When You Must File

If you have a tax liability for 2016 or owe any of the following taxes for 2016, you must file Form 540.

- Tax on a lump-sum distribution.
- Tax on a qualified retirement plan including an Individual Retirement Arrangement (IRA) or an Archer Medical Savings Account (MSA).
- Tax for children under age 19 or student under age 24 who have investment income greater than \$2,100 (see paragraph above).
- Alternative minimum tax.
- Recapture taxes.
- Deferred tax on certain installment obligations.
- Tax on an accumulation distribution from a trust.

#### **Filing Status**

Use the same filing status for California that you used for your federal income tax  $% \left( x\right) =\left( x\right) +\left( x\right)$ return, unless you are a registered domestic partnership (RDP). If you are an RDP and file single for federal, you must file married/RDP filing jointly or married/RDP filing separately for California. If you are an RDP and file head of household for federal purposes, you may file head of household for California purposes only if you meet the requirements to be considered unmarried or considered not in a domestic partnership.

Exception: If you file a joint tax return for federal purposes, you may file separately for California if either spouse was:

- An active member of the United States armed forces or any auxiliary military branch during 2016.
- A nonresident for the entire year and had no income from California sources during 2016.

Community Property States: If the spouse earning the California source income is domiciled in a community property state, community income will be split equally between the spouses. Both spouses will have California source income and they will not qualify for the nonresident spouse exception.

If you had no federal filing requirement, use the same filing status for California that you would have used to file a federal income tax return.

If you filed a joint tax return and either you or your spouse/RDP was a nonresident for 2016, file the Long or Short Form 540NR, California Nonresident or Part-Year Resident Income Tax Return.

#### Single

You are single if any of the following was true on December 31, 2016:

- You were not married or an RDP.
- You were divorced under a final decree of divorce, legally separated under a final decree of legal separation, or terminated your registered domestic partnership.
- You were widowed before January 1, 2016, and did not remarry or enter into another registered domestic partnership in 2016.

#### Married/RDP Filing Jointly

You may file married/RDP filing jointly if any of the following is true:

- You were married or an RDP as of December 31, 2016, even if you did not live with your spouse/RDP at the end of 2016.
- Your spouse/RDP died in 2016 and you did not remarry or enter into another registered domestic partnership in 2016.
- Your spouse/RDP died in 2017 before you filed a 2016 tax return.

#### Married/RDP Filing Separately

- Community property rules apply to the division of income if you use the married/RDP filing separately status. For more information, get FTB Pub. 1031, Guidelines for Determining Resident Status, FTB Pub. 737, Tax Information for Registered Domestic Partners, FTB Pub. 1051A, Guidelines for Married/RDP Filing Separate Returns, or FTB Pub. 1032, Tax Information for Military Personnel. To get forms see "Order Forms and Publications" or go to ftb.ca.gov
- You cannot claim a personal exemption credit for your spouse/RDP even if your spouse/RDP had no income, is not filing a tax return, and is not claimed as a dependent on another person's tax return.
- You may be able to file as head of household if your child lived with you and you lived apart from your spouse/RDP during the entire last six months of 2016.

#### **Head of Household**

For the specific requirements that must be met to qualify for head of household (HOH) filing status, get FTB Pub. 1540, California Head of Household Filing Status. In general, head of household filing status is for unmarried individuals and certain married individuals or RDPs living apart who provide a home for a specified relative. You may be entitled to use head of household filing status if all of the following apply:

- You were unmarried and not in a registered domestic partnership, or you met the requirements to be considered unmarried or considered not in a registered domestic partnership on December 31, 2016.
- You paid more than one-half the cost of keeping up your home for the year in
- For more than half the year, your home was the main home for you and one of the specified relatives who by law can qualify you for head of household filing
- You were not a nonresident alien at any time during the year.

For a child to qualify as your foster child for head of household purposes, the child must either be placed with you by an authorized placement agency or by California requires taxpayers who use head of household filing status to file form FTB 3532, Head of Household Filing Status Schedule to report how the HOH filing status was determined.

For more information, get FTB Pub. 1540 at ftb.ca.gov or see code 934 on page 87 to order FTB Pub.1540 by telephone.

#### Qualifying Widow(er) with Dependent Child

Check the box on Form 540, line 5 and use the joint return tax rates for 2016 if all five of the following apply:

- Your spouse/RDP died in 2014 or 2015 and you did not remarry or enter into another registered domestic partnership in 2016.
- You have a child, stepchild, adopted child, or foster child whom you claim as a dependent.
- This child lived in your home for all of 2016. Temporary absences, such as for vacation or school, count as time lived in the home.
- You paid over half the cost of keeping up your home for this child.
- You could have filed a joint tax return with your spouse/RDP the year he or she died, even if you actually did not do so.

## What's New and Other Important Information for 2016

#### Differences between California and Federal Law

In general, for taxable years beginning on or after January 1, 2015, California law conforms to the Internal Revenue Code (IRC) as of January 1, 2015. However, there are continuing differences between California and federal law. When California conforms to federal tax law changes, we do not always adopt all of the changes made at the federal level. For more information, go to ftb.ca.gov and search for conformity. Additional information can be found in FTB Pub. 1001, Supplemental Guidelines to California Adjustments, the instructions for California Schedule CA (540), and the Business Entity tax booklets.

The instructions provided with California tax forms are a summary of California tax law and are only intended to aid taxpayers in preparing their state income tax returns. We include information that is most useful to the greatest number of taxpayers in the limited space available. It is not possible to include all requirements of the California Revenue and Taxation Code (R&TC) in the instructions. Taxpayers should not consider the instructions as authoritative law.

Conformity - For updates regarding federal acts, go to ftb.ca.gov and search for conformity.

#### 2016 Tax Law Changes/What's New

**Voluntary Contributions –** You may contribute to the following new funds:

- Revive the Salton Sea Fund
- California Domestic Violence Victims Fund
- Special Olympics Fund
- Type 1 Diabetes Research Fund

Low-Income Housing Credit Allocations to Partners – For partnerships owning projects that receive a preliminary reservation of the Low-Income Housing Credit (LIHC) before January 1, 2020, the prior law exception that requires a partnership to allocate the credit among partners based upon the partnership agreement is re-enacted

Sale of Credit - For projects that receive a preliminary reservation of the LIHC beginning on or after January 1, 2016, and before January 1, 2020, a taxpayer may make an irrevocable election in its application to the California Tax Credit Allocation Committee to sell all or any portion of the LIHC allowed to one or more unrelated parties for each taxable year in which the credit is allowed. An original purchaser is allowed a one-time resale of that credit to one or more unrelated parties. For more information, get form FTB 3521, Low-Income Housing Credit, or go to the California Tax Credit Allocation Committee website at treasurer.ca.gov/ctcac.

California Achieving a Better Life Experience (ABLE) Program - For taxable years beginning on or after January 1, 2016, the California Qualified ABLE Program was established and California generally conforms to the federal income tax treatment of ABLE accounts. This program was established to help blind or disabled people save money in a tax-favored ABLE account to maintain health, independence, and quality of life. Additional information can be found in the instructions of Form 3805P, Additional Taxes on Qualified Plans (Including IRAs) and Other Tax-Favored Accounts.

New California Motion Picture and Television Production Credit - For taxable years beginning on or after January 1, 2016, a new California motion picture and television production credit will be allowed to a qualified taxpayer. The credit is allocated and certified by the California Film Commission (CFC). The qualified taxpayer can:

- Offset the credit against income tax liability.
- Sell the credit to an unrelated party (independent films only).
- Assign the credit to an affiliated corporation.
- Apply the credit against qualified sales and use taxes.

For more information, get form FTB 3541, California Motion Picture and Television Production Credit, form FTB 3551, Sale of Credit Attributable to an Independent Film, go to **ftb.ca.gov** and search for **motion picture**, or go to the CFC website at film.ca.gov and search for incentives.

Native American Income - California does not tax reservation sourced income earned or received from the same Indian country in which you live and are an enrolled member. Additional information can be found in the instructions for California Schedule CA (540) and form FTB 3504, Enrolled Tribal Member Certification.

#### Other Important Information

Electronic Funds Withdrawal (EFW) - Make extension or estimated tax payments using tax preparation software. Check with your software provider to determine if they support EFW for extension or estimated tax payments.

Earned Income Tax Credit - For taxable years beginning on or after January 1, 2015, the refundable California Earned Income Tax Credit (EITC) is available to taxpayers who earned wage income within California. This credit is similar to the federal Earned Income Credit (EIC). This credit is available to taxpayers with earned income of less than \$14,162. Additional information can be found on California Form FTB 3514 - California Earned Income Tax Credit.

Payments and Credits Applied to Use Tax - For taxable years beginning on or after January 1, 2015, if a taxpayer includes use tax on their personal income tax return, payments and credits will be applied to use tax first, then towards income tax, interest, and penalties. Additional information can be found in the instructions for California Form 540.

Dependent Social Security Number (SSN) - For taxable years beginning on or after January 1, 2015, taxpayers claiming an exemption credit must write each dependent's SSN in the spaces provided within Line 10 for the California Form 540 and California Form 540NR (long and short).

Financial Incentive for Seismic Improvement – For taxable years beginning on or after January 1, 2015, taxpayers can exclude from gross income any amount received as loan forgiveness, grant, credit, rebate, voucher, or other financial incentive issued by the California Residential Mitigation Program or the California Earthquake Authority to assist a residential property owner or occupant with expenses paid, or obligations incurred, for earthquake loss mitigation. Additional information can be found in the instructions for California Schedule CA (540 and

Natural Heritage Preservation Credit - For qualified contributions made on or after January 1, 2015, the credit carryover period has been extended to 15 years or until exhausted, whichever occurs first. Any unused credits remaining before January 1, 2015, will remain subject to an eight-year carryover provision. In addition, the period for when a qualified contribution is made, for which a tax credit will be allowed, has been extended to June 30, 2020.

Disaster Losses - For taxable years beginning on or after January 1, 2014, and before January 1, 2024, taxpayers may deduct a disaster loss for any loss sustained in any city, county, or city and county in California that is proclaimed by the Governor to be in a state of emergency. For these Governor-only declared disasters, subsequent state legislation is not required to activate the disaster loss provisions. Additional information can be found in the instructions for California form FTB 3805V, Net Operating Loss (NOL) Computation and NOL and Disaster Loss Limitations – Individuals, Estates, and Trusts.

**Head of Household** – For taxable years beginning on or after January 1, 2015. California requires taxpayers who use head of household (HOH) filing status to file form FTB 3532 - Head of Household Filing Status Schedule, to report how the HOH filing status was determined.

Financial Incentive for Turf Removal – For taxable years beginning on or after January 1, 2014, and before January 1, 2019, taxpayers can exclude from gross income any amount received as a rebate, voucher, or other financial incentive issued by a local water agency or supplier for participation in a turf removal water conservation program. Additional information can be found in the instructions for California Schedule CA (540 and 540NR).

Penalty Assessed by Professional Sports League - For taxable years beginning on or after January 1, 2014, an owner of all or part of a professional sports franchise will not be allowed a deduction for the amount of any fine or penalty paid or incurred, that was assessed or imposed by the professional sports league that includes that franchise. Additional information can be found in the instructions for California Schedule CA (540 and 540NR).

New Employment Credit - For taxable years beginning on or after January 1, 2014, and before January 1, 2021, the New Employment Credit (NEC) is available to a qualified taxpayer that hires a qualified full-time employee on or after January 1, 2014, and pays or incurs qualified wages attributable to work performed by the qualified full-time employee in a designated census tract or economic development area, and receives a tentative credit reservation for that qualified full-time employee. In addition, an annual certification of employment is required with respect to each qualified full-time employee hired in a previous taxable year. In order to be allowed a credit, the qualified taxpayer must have a net increase in the total number of full-time employees in California. Any credits not used in the taxable year may be carried forward up to five years. If a qualified employee is terminated within the first 36 months after beginning employment, the employer may be required to recapture previously taken credits. For more information, go to ftb.ca.gov and search for nec or get form FTB 3554, New Employment Credit.

Repeal of Geographically Targeted Economic Development Area Tax Incentives - The California legislature repealed and made changes to all of the Geographically Targeted Economic Development Area (G-TEDA) Tax Incentives. Enterprise Zones (EZ) and Local Agency Military Base Recovery Areas (LAMBRA) were repealed on January 1, 2014. The Targeted Tax Areas (TTA) and Manufacturing Enhancement Areas (MEA) both expired on December 31, 2012. For more information, go to ftb.ca.gov and search for repeal tax incentives.

California Competes Tax Credit - For taxable years beginning on and after January 1, 2014, and before January 1, 2025, the California Competes Tax Credit is available to businesses that want to come to California or stay and grow in California. Tax credit agreements will be negotiated by the Governor's Office of Business and Economic Development (GO-Biz) and approved by the California Competes Tax Credit Committee. The California Competes Tax Credit only applies to state income or franchise tax. Taxpayers who are awarded a contract by the committee will claim the credit on their income or franchise tax returns using credit code 233. The credit can reduce tax below the tentative minimum tax. Any credits not used in the taxable year may be carried forward up to six years. For more information, go to the GO-Biz website at business.ca.gov or ftb.ca.gov and search for ca competes or get form FTB 3531, California Competes Tax Credit.

Like-Kind Exchanges - For taxable years beginning on or after January 1, 2014, California requires taxpayers who exchange property located in California for like-kind property located outside of California, and meet all of the requirements of the Internal Revenue Code Section 1031, to file an annual information return with the Franchise Tax Board (FTB). For more information, get form FTB 3840, California Like-Kind Exchanges, or go to ftb.ca.gov and search for like kind.

College Access Tax Credit - For taxable years beginning on or after January 1, 2014, and before January 1, 2017, a credit is available to taxpayers who contribute to the College Access Tax Credit Fund. Taxpayers who receive a certificate from the California Educational Facilities Authority (CEFA) may claim the credit on their income or franchise tax returns using credit code 235. The CEFA will provide a copy of each credit certificate issued, to the Franchise Tax Board (FTB). Any credits not used in the taxable year may be carried forward up to six years. For more information, go to treasurer.ca.gov/cefa or get form FTB 3592, College Access Tax Credit.

Cancellation of Debt Income (CODI) - For taxable years beginning on or after January 1, 2014, and before January 1, 2019, California did not conform to the federal recognition of business debt reacquisition CODI under IRC Section 108(i). If you recognized the CODI for federal tax purposes, then you must deduct the federal CODI amount. See Sch. CA (540) line 12 instructions for more information.

Net Operating Loss (NOL) Carryback - NOLs incurred in taxable years beginning on or after January 1, 2013, shall be carried back to each of the preceding two taxable years.

The allowable NOL carryback percentage varies. For an NOL incurred in a taxable year beginning on or after:

- January 1, 2013, and before January 1, 2014, the carryback amount shall not exceed 50% of the NOL.
- January 1, 2014, and before January 1, 2015, the carryback amount shall not exceed 75% of the NOL.
- January 1, 2015, the carryback amount shall be 100% of the NOL.

Individuals, Estates, and Trusts compute the NOL carryback in Part IV of form FTB 3805V. For more information, get form FTB 3805V.

Election to Waive Carryback - Any taxpayer entitled to a carryback period pursuant to Internal Revenue Code (IRC) Section 172(b)(3) may elect to relinquish/waive the entire carryback period with respect to an NOL incurred in the 2013 taxable year. By making the election, the taxpayer is electing to carry an NOL forward instead of carrying it back in the previous two years.

To make the election, check the box in Part I under Section C - Election to Waive Carryback, of form FTB 3805V, and attach form FTB 3805V to the tax return. For more information, get form FTB 3805V.

Mandatory Electronic Payments - You are required to remit all your payments electronically once you make an estimate or extension payment exceeding \$20,000 or you file an original tax return with a total tax liability over \$80,000. Once you meet this threshold, all subsequent payments regardless of amount, tax type, or taxable year must be remitted electronically. The first payment that would trigger the mandatory e-pay requirement does not have to be made electronically. Individuals that do not send the payment electronically will be subject to a 1% noncompliance penalty.

You can request a waiver from mandatory e-pay if one or more of the following is true:

- You have not made an estimated tax or extension payment in excess of \$20,000 during the current or previous taxable year.
- Your total tax liability reported for the previous taxable year did not exceed \$80,000.
- The amount you paid is not representative of your total tax liability.

For more information or to obtain the waiver form, go to ftb.ca.gov and search for mandatory epay. Electronic payments can be made using Web Pay on FTB's website, electronic funds withdrawal (EFW) as part of the e-file return, or your credit card.

Estimated Tax Payments - Taxpayers are required to pay 30% of the required annual payment for the 1st required installment, 40% of the required annual payment for the 2nd required installment, no installment is due for the 3rd required installment, and 30% of the required annual payment for the 4th required installment.

Taxpayers with a tax liability less than \$500 (\$250 for married/RDP filing separately) do not need to make estimated tax payments.

Mortgage Forgiveness Debt Relief - California law does not conform to federal law regarding the discharge of indebtedness from the disposition of your principal residence occurring on or after January 1, 2014. For more information, get Schedule CA (540).

Backup Withholding - With certain limited exceptions, payers that are required to withhold and remit backup withholding to the Internal Revenue Service (IRS) are also required to withhold and remit to the FTB on income sourced to California. If the payee has backup withholding, the payee must contact the FTB to provide a valid taxpayer identification number, before filing the tax return. Failure to provide a valid taxpayer identification number may result in a denial of the backup withholding credit. For more information, go to ftb.ca.gov and search for backup withholding.

Registered Domestic Partners (RDP) - Under California law, RDPs must file their California income tax return using either the married/RDP filing jointly or married/RDP filing separately filing status. RDPs have the same legal benefits, protections, and responsibilities as married couples unless otherwise specified.

If you entered into a same sex legal union in another state, other than a marriage, and that union has been determined to be substantially equivalent to a California registered domestic partnership, you are required to file a California income tax return using either the married/RDP filing jointly or married/RDP filing separately filing status.

For purposes of California income tax, references to a spouse, husband, or wife also refer to a California RDP, unless otherwise specified. When we use the initials RDP they refer to both a California registered domestic "partner" and a California registered domestic "partnership," as applicable. For more information on RDPs, get FTB Pub. 737, Tax Information for Registered Domestic Partners.

Direct Deposit Refund - You can request a direct deposit refund on your tax return whether you e-file or file a paper tax return. Be sure to fill in the routing and account numbers carefully and double-check the numbers for accuracy to avoid it being rejected by your bank.

Direct Deposit for ScholarShare 529 College Savings Plans - If you have a ScholarShare 529 College Savings Plan account maintained by the ScholarShare Investment Board, you may have your refund directly deposited to your ScholarShare account.

California Disclosure Obligations - If the individual was involved in a reportable transaction, including a listed transaction, the individual may have a disclosure requirement. Attach federal Form 8886, Reportable Transaction Disclosure Statement, to the back of the California tax return along with any other supporting schedules. If this is the first time the reportable transaction is disclosed on the tax return, send a duplicate copy of the federal Form 8886 to the address below. The FTB may impose penalties if the individual fails to file federal Form 8886, or fails to provide any other required information. A material advisor is required to provide a reportable transaction number to all taxpayers and material advisors for whom the material advisor acts as a material advisor.

TAX SHELTER FILING ATSU 398 MS F385 FRANCHISE TAX BOARD PO BOX 1673 **SACRAMENTO CA 95812-9900** 

For more information, go to **ftb.ca.gov** and search for **disclosure obligation**.

### Which Form Should I Use?



e-file and you won't have to decide which form to use! The software will select the correct form for you.

#### Were you and your spouse/RDP residents during the entire year 2016?

Yes. Check the chart below to see which form to use.

No. Use the Long or Short Form 540NR. To download or order the California Nonresident or Part-Year Resident Income Tax Booklet, go to **ftb.ca.gov** or see, "Where to Get Income Tax Forms and Publications."

	Form 540 2EZ	<b>Form 540</b>	
	Form not included in this booklet. If you qualify to use Form 540 2EZ, see "Where To Get Income Tax Forms and Publications" to download or order this form.		
Filing Status	Single, married/RDP filing jointly, head of household, qualifying widow(er)	Any filing status	
Dependents	0-3 allowed	All dependents you are entitled to claim	
Amount of Income	Total income of:	Any amount of income	
	<ul> <li>\$100,000 or less if single or head of household</li> <li>\$200,000 or less if married/RDP filing jointly or qualifying widow(er)</li> </ul>		
	You cannot use Form 540 2EZ if you (or your spouse/RDP) can be claimed as a dependent by another taxpayer, and your TOTAL income is less than or equal to \$13,679 if single; \$27,408 if married/RDP filing jointly or qualifying widow(er); or \$19,408 if head of household.		
Sources of Income	<ul> <li>Only income from:</li> <li>Wages, salaries, and tips</li> <li>Taxable interest, dividends, and pensions</li> <li>Taxable scholarship and fellowship grants (only if reported on Form(s) W-2)</li> <li>Capital gains from mutual funds (reported on Form 1099-DIV, box 2a only)</li> <li>Unemployment compensation reported on Form 1099-G</li> <li>Paid Family Leave Insurance</li> <li>U.S. social security benefits</li> <li>Tier 1 and tier 2 railroad retirement payments</li> </ul>	All sources of income	
Adjustments to ncome	No adjustments to income	All adjustments to income	
Standard Deduction	Allowed	Allowed	
temized Deductions	No itemized deductions	All itemized deductions	
Payments	Only withholding shown on Form(s) W-2 and 1099-R	Withholding from all sources     Estimated tax payments     Payments made with extension     Excess State Disability Insurance (SDI) or Voluntary Plan Disability Insurance (VPDI)	
Tax Credits	<ul> <li>California earned income tax credit</li> <li>Personal exemption credit</li> <li>Senior exemption credit</li> <li>Up to three dependent exemption credits</li> <li>Nonrefundable renter's credit</li> </ul>	All tax credits	
Other Taxes	Only tax computed using the 540 2EZ Table	All taxes	
<b>✓Tip</b>	If you qualify to use Form 540 2EZ, you may be eligit Visit <b>ftb.ca.gov</b> and search for <b>calfile</b> . It's fast, easy, If you don't qualify for CalFile, you qualify for e-file.		

Go to ftb.ca.gov and search for efile options.

## THIS PAGE INTENTIONALLY LEFT BLANK

# Visit our website:

ftb.ca.gov

### 2016 Instructions for Form 540 — California Resident Income Tax Return

References in these instructions are to the Internal Revenue Code (IRC) as of January 1, 2015, and the California Revenue and Taxation Code (R&TC).

#### **Before You Begin**

Complete your federal income tax return (Form 1040, Form 1040A, or Form 1040EZ) before you begin your California Form 540. Use information from your federal income tax return to complete your Form 540. Complete and mail Form 540 by April 18, 2017. Due to the federal Emancipation Day holiday observed on April 17, 2017, tax returns filed and payments mailed or submitted on April 18, 2017, will be considered timely. If unable to mail your tax return by this date, see page 2.



You may qualify for the federal earned income credit. See page 2 for more information.

**Note:** The lines on Form 540 are numbered with gaps in the line number sequence. For example, lines 20 through 30 do not appear on Form 540, so the line number that follows line 19 on Form 540 is line 31.

**Caution:** Form 540 has five sides. When filing Form 540, you must send all five sides to the Franchise Tax Board (FTB).

#### **Filling in Your Tax Return**

- Use black or blue ink on the tax return you send to the FTB.
- Enter your social security number(s) or individual taxpayer identification number(s) at the top of Form 540, Side 1.
- Print numbers and CAPITAL LETTERS between the combed lines. Be sure to line up dollar amounts.
- If you do not have an entry for a line, leave it blank unless the instructions for a line specifically tell you to enter -0-. Do not enter a dash, or the word "NONE."

#### Name(s) and Address

Print your first name, middle initial, last name, and street address in the spaces provided at the top of the form.

#### Suffix

Use the Suffix field for generational name suffixes such as "SR", "JR", "III", "IV". Do not enter academic, professional, or honorary suffixes.

#### **Additional Information**

Use the Additional Information field for "In-Care-Of" name and other supplemental address information only.

#### **Foreign Address**

If you have a foreign address, follow the country's practice for entering the city, county, province, state, country, and postal code, as applicable, in the appropriate boxes. **Do not** abbreviate the country name.

#### Principal Business Activity (PBA) Code

For federal Schedule C (Form 1040), Profit or Loss From Business (Sole Proprietorship) business filers, enter the numeric PBA code from federal Schedule C (Form 1040), line B.

#### Date of Birth (DOB)

Enter your DOBs (mm/dd/yyyy) in the spaces provided. If your filing status is married/RDP filing jointly or married/RDP filing separately, enter the DOBs in the same order as the names.

#### **Prior Name**

If you or your spouse/RDP filed your 2015 tax return under a different last name, write the last name **only** from the 2015 tax return.

## Social Security Number (SSN) or Individual Taxpayer Identification Number (ITIN)

Enter your SSN in the spaces provided. If filing a joint tax return, enter the SSNs in the same order as the names.

If you do not have an SSN because you are a nonresident or resident alien for federal tax purposes, and the Internal Revenue Service (IRS) issued you an ITIN, enter the ITIN in the space for the SSN. An ITIN is a tax processing number issued by the IRS to foreign nationals and others who have a federal tax filing requirement and do not qualify for an SSN. It is a nine-digit number that always starts with the number 9.

#### **Filing Status**

#### Line 1 through Line 5 – Filing Status

Check only one box for line 1 through line 5. Enter the required additional information if you checked the box on line 3 or line 5. For filing status requirements, see page 3.

Use the same filing status for California that you used for your federal income tax return.

**Exception:** If you file a joint tax return for federal, you may file separately for California if either spouse was:

- An active member of the United States armed forces or any auxiliary military branch during 2016.
- A nonresident for the entire year and had no income from California sources during 2016.

**Caution – Community Property States:** If the spouse earning the California source income is domiciled in a community property state, community income will be split equally between the spouses. Both spouses will have California source income and they will not qualify for the nonresident spouse exception.

If you had no federal filing requirement, use the same filing status for California you would have used to file a federal income tax return.

Registered domestic partners (RDPs) who file single for federal **must file** married/RDP filing jointly or married/RDP filing separately for California. If you are an RDP and file head of household for federal purposes, you may file head of household for California purposes only if you meet the requirements to be considered unmarried or considered not in a domestic partnership.

If you filed a joint tax return and either you or your spouse/RDP was a nonresident for 2016, you **must file** the Long or Short Form 540NR, California Nonresident or Part-Year Resident Income Tax Return.

### **Exemptions**

#### Line 6 - Can be Claimed as Dependent



Check the box on line 6 if someone else can claim you or your spouse/RDP as a dependent on their tax return, even if they chose not to.

#### **Line 7 – Personal Exemptions**

Did you check the box on line 6?

No Follow the instructions on line 7.

Yes Ignore the instructions on line 7. Instead, enter in the box on line 7 the amount shown below for your filing status:

- Single or married/RDP filing separately, enter -0-.
- Head of household, enter -0-.
- Married/RDP filing jointly and both you and your spouse/RDP can be claimed as dependents, enter -0-.
- Married/RDP filing jointly and only one spouse/RDP can be claimed as a dependent, enter 1.

Do not claim this credit if someone else can claim you as a dependent on their tax return.

Instructions: Form 540 e-file at ftb.ca.gov

#### Line 8 - Blind Exemptions

The first year you claim this exemption credit, attach a doctor's statement to the back of Form 540 indicating you or your spouse/RDP are visually impaired. If you e-file, attach any requested forms, schedules and documents according to your software's instructions. Visually impaired means not capable of seeing better than 20/200 while wearing glasses or contact lenses, or if your field of vision is not more than 20 degrees.

Do not claim this credit if someone else can claim you as a dependent on their tax return.

#### Line 9 - Senior Exemptions

If you were 65 years of age or older by December 31, 2016,\* you should claim an additional exemption credit on line 9. If you are married/or an RDP, each spouse/RDP 65 years of age or older should claim an additional credit. You may contribute all or part of this credit to the California Seniors Special Fund. See "Voluntary Contribution Fund Descriptions" for more information.

\*If your 65th birthday is on January 1, 2017, you are considered to be age 65 on December 31, 2016.

Do not claim this credit if someone else can claim you as a dependent on their tax return.

#### Line 10 - Dependent Exemptions

To claim an exemption credit for each of your dependents, you must write each dependent's first and last name, SSN and relationship to you in the space provided. If you are claiming more than three dependents, attach a statement with the required dependent information to your tax return. Count the number of dependents listed and enter the total in the box on line 10. Multiply the number you entered by the pre-printed dollar amount and enter the result.

If your dependent child was born and died in 2016 and you do not have an SSN for the child, enter "Died" in the space provided for the SSN and include a copy of the child's birth certificate, death certificate, or hospital records. The document must show the child was born alive. If you e-file, attach any requested forms, schedules and documents according to your software's instructions.

#### **Line 11 – Exemption Amount**

Add line 7 through line 10 and enter the total dollar amount of all exemptions for personal, blind, senior, and dependent.

#### **Taxable Income**

Refer to your completed federal income tax return to complete this section.

#### Line 12 – State Wages



Enter the total amount of your state wages from all states from each of your Form(s) W-2, Wage and Tax Statement. This amount appears on Form W-2, box 16.

If you received wages and do not have a Form W-2, see "Attachments to your tax return."

## Line 13 – Federal Adjusted Gross Income (AGI) from Form 1040, line 37; 1040A, line 21; or 1040EZ, line 4

RDPs who file a California tax return as married/RDP filing jointly and have no RDP adjustments between federal and California, combine their individual AGIs from their federal tax returns filed with the IRS. Enter the combined AGI on line 13.

RDP adjustments include but are not limited to the following:

- Transfer of property between spouses/RDPs
- Capital loss
- Transactions between spouses/RDPs
- Sale of residence
- Dependent care assistance

- Investment interest
- Qualified residence interest acquisition loan & equity loan
- Expense depreciation property limits
- Individual Retirement Account
- Interest education loan
- Rental real estate passive loss
- Rollover of publicly traded securities gain into specialized small business investment companies

RDPs filing as married/RDP filing separately, former RDPs filing separately, and RDPs with RDP adjustments will use the California RDP Adjustments Worksheet in FTB Pub. 737, Tax Information for Registered Domestic Partners, or complete a federal pro forma Form 1040. Transfer the amount from the California RDP Adjustments Worksheet, line 37, column D, or federal pro forma Form 1040, line 37, to Form 540, line 13.

## Line 14 – California Adjustments – Subtractions [from Schedule CA (540), line 37, column B]

If there are no differences between your federal and California income or deductions, do not file a Schedule CA (540), California Adjustments — Residents.

If there are differences between your federal and California income or deductions, complete Schedule CA (540). Follow the instructions for Schedule CA (540). Enter on line 14 the amount from Schedule CA (540), line 37, column B. If a negative amount, see Schedule CA (540), line 37 instructions.

#### Line 15 - Subtotal

Subtract the amount on line 14 from the amount on line 13. Enter the result on line 15. If the amount on line 13 is less than zero, combine the amounts on line 13 and line 14 and enter the result in parentheses. For example: "(12,325)."

#### Line 16 – California Adjustments – Additions [from Schedule CA (540), line 37, column C]

If there are differences between your federal and California income or deductions, complete Schedule CA (540). Follow the instructions for Schedule CA (540). Enter on line 16 the amount from Schedule CA (540), line 37, column C. If a negative amount, see Schedule CA (540), line 37 instructions.

### Line 18 – California Itemized Deductions or California Standard Deduction

Decide whether to itemize your charitable contributions, medical expenses, mortgage interest paid, taxes, etc., or take the standard deduction. Your California income tax will be less if you take the **larger** of:

- Your California itemized deductions.
- Your California standard deduction.

California itemized deductions may be limited based on federal AGI. To compute limitations, use Schedule CA (540). RDPs use your recalculated federal AGI to figure your itemized deductions.

On federal tax returns, individual taxpayers who claim the standard deduction are allowed an additional deduction for net disaster losses. For California, deductions for disaster losses are only allowed for those individual taxpayers who itemized their deductions.

If married/or an RDP and filing separate tax returns, you and your spouse/RDP must either both itemize your deductions (even if the itemized deductions of one spouse/RDP are less than the standard deduction) or both take the standard deduction.

If someone else can claim you as a dependent, you may claim the greater of the standard deduction or your itemized deductions. To figure your standard deduction, use the Form 540 – California Standard Deduction Worksheet for Dependents.

**Itemized deductions.** Figure your California itemized deductions by completing Schedule CA (540), Part II, line 38 through line 44. Enter the result on Form 540, line 18.

#### e-file is fast, easy, and secure!

If you did not itemize deductions on your federal income tax return but will itemize deductions for your Form 540, first complete federal Schedule A (Form 1040), Itemized Deductions. Then complete Schedule CA (540), Part II, line 38 through line 44. Attach both the federal Schedule A (Form 1040) and California Schedule CA (540) to the back of your tax return.

**Standard deduction.** Find your standard deduction on the California Standard Deduction Chart for Most People. If you checked the box on Form 540, line 6, use the California Standard Deduction Worksheet for Dependents.

#### California Standard Deduction Chart for Most People

Do not use this chart if your parent, or someone else, can claim you (or your spouse/RDP) as a dependent on their tax return.

Your Filing Status	Enter On Line 18
1 – Single	\$4,129
2 – Married/RDP filing jointly	\$8,258
3 – Married/RDP filing separately	\$4,129
4 – Head of household	\$8,258
5 – Qualifying widow(er)	\$8,258

The California standard deduction amounts are less than the federal standard deduction amounts.

#### California Standard Deduction Worksheet for Dependents

Use this worksheet only if your parent, or someone else, can claim you (or your spouse/RDP) as a dependent on their return. **Use whole dollars only.** 

Enter your earned income from: line 1 of the "Standard Deduction Worksheet for Dependents in the instructions for federal Form 1040; Form 1040A; or from line A of the worksheet on the back of Form 1040EZ		
2. Minimum standard deduction	2_	\$1,050.00
3. Enter the larger of line 1 or line 2 here	3_	
4. Enter the amount shown for your filing status  • Single or married/RDP filing separately, enter \$4,129  • Married/RDP filing jointly, head of household, or qualifying widow(er), enter \$8,258	4_	

**5. Standard deduction.** Enter the **smaller** of line 3 or line 4 here and on Form 540, line 18 . . . 5

#### Line 19 - Taxable Income

Capital Construction Fund (CCF). If you claim a deduction on your federal Form 1040, line 43 for the contribution made to a capital construction fund set up under the Merchant Marine Act of 1936, reduce the amount you would otherwise enter on line 19 by the amount of the deduction. Next to line 19, enter "CCF" and the amount of the deduction. For details, see federal Publication 595, Capital Construction Fund for Commercial Fishermen.

#### Tax

When figuring your tax, use the correct filing status and taxable income amount.

#### Line 31 - Tax

To figure your tax, use one of the following methods and check the matching box on line 31:

 Tax Table. If your taxable income on line 19 is \$100,000 or less, use the tax table beginning on page 79. Use the correct filing status column in the tax table.  Tax Rate Schedules. If your taxable income on line 19 is over \$100,000, use the tax rate schedule for your filing status on page 84.

Instructions: Form 540

- FTB 3800. Generally, use form FTB 3800, Tax Computation for Certain Children with Investment Income, to figure the tax on a separate Form 540 for your child who was 18 and under or a student under age 24 on January 1, 2017, and who had more than \$2,100 of investment income. Attach form FTB 3800 to the child's Form 540.
- FTB 3803. If, as a parent, you elect to report your child's interest and dividend income of \$10,500 or less (but not less than \$1,050) on your tax return, complete form FTB 3803, Parents' Election to Report Child's Interest and Dividends. File a separate form FTB 3803 for each child whose income you elect to include on your Form 540. Add the amount of tax, if any, from each form FTB 3803, line 9, to the amount of your tax from the tax table or tax rate schedules and enter the result on Form 540, line 31. Attach form(s) FTB 3803 to your tax return

To prevent possible delays in processing your tax return or refund, enter the correct tax amount on this line. To automatically figure your tax or to verify your tax calculation, use our online tax calculator. Go to **ftb.ca.gov** and search for **tax calculator**.



CalFile or e-file and you won't have to do the math. Go to **ftb.ca.gov** and search for **efile**.

#### Line 32 – Exemption Credits

Exemption credits reduce your tax. If your federal adjusted gross income (AGI) on line 13 is more than the amount shown below for your filing status, your credits will be limited.

For purposes of computing limitations based upon AGI, RDPs, recalculate their AGI using a federal pro forma or California RDP Adjustments Worksheet (located in FTB Pub. 737). If your recalculated federal AGI is more than the amount shown below for your filing status, your credits will be limited.

If your filing status is:	<b>Is</b> line 13	more than:
Single or married/RDP filing separately		
Married/RDP filing jointly or qualifying widow(er) .		
Head of household		. \$273.692

Yes Complete the AGI Limitation Worksheet below. No Follow the instructions on Form 540, line 32.

	Follow the instructions on Form 540, line 32.					
	AGI Limitation Worksheet Use whole dollars only.					
a b	Enter the amount from line 13a  Enter the amount for your filing status on line b:  • Single or married/RDP filing separately\$182,459  • Married/RDP filing jointly or qualifying widow(er)\$364,923	_				
c d	Head of household					
e f	Multiply line d by \$6					
g h i	Multiply line e by line fg	_				
j k	Enter the number from the box on line 10 (not the dollar amount)	_				
I m n	Enter the <b>dollar amount</b> from line 10					

Instructions: Form 540 e-file at ftb.ca.gov

#### Line 34 – Tax from Schedule G-1 and Form FTB 5870A

If you received a qualified lump-sum distribution in 2016 and you were born before January 2, 1936, get California Schedule G-1, Tax on Lump-Sum Distributions to figure your tax by special methods that may result in less tax.

If you received accumulation distributions from foreign trusts or from certain domestic trusts, get form FTB 5870A, Tax on Accumulation Distribution of Trusts, to figure the additional tax.

To get these forms, see "Order Forms and Publications."

#### **Special Credits and Nonrefundable Credits**

A variety of California tax credits are available to reduce your tax if you qualify. To figure and claim most special credits, you must complete a separate form or schedule and attach it to your Form 540. The Credit Chart on page 24 describes the credits and provides the name, credit code, and number of the required form or schedule. Many credits are limited to a certain percentage or a certain dollar amount. In addition, the total amount you may claim for all credits is limited by tentative minimum tax (TMT); go to Box A to see if your credits are limited.

If you are not claiming any special credits go to line 40 and line 46 to see if you qualify for the nonrefundable child and dependent care expenses credit or the nonrefundable renter's credit.

- Box A Did you complete federal Schedule C, D, E, or F and claim or receive any of the following (Note: If your business gross receipts are less than \$1,000,000 from all trades or businesses, you do not have to report alternative minimum tax (AMT). For more information, see line 61 instructions.):
  - · Accelerated depreciation in excess of straight-line
  - Intangible drilling costs
  - Depletion
  - Circulation expenditures
  - · Research and experimental expenditures
  - · Mining exploration/development costs
  - Amortization of pollution control facilities
  - Income/loss from tax shelter farm activities
  - Income/loss from passive activities
  - Income from long-term contracts using the percentage of completion method
  - Pass-through AMT adjustment from an estate or trust reported on Schedule K-1 (541)

Yes Complete Schedule P (540). See "Order Forms and Publications."

No Go to Box B.

Box B - Did you claim or receive any of the following:

- Investment interest expense 226
- Income from incentive stock options in excess of the amount reported on your tax return 225
- Income from installment sales of certain property

Yes Complete Schedule P (540). See "Order Forms and Publications."

No Go to Box C.

Yes Complete Schedule P (540). See "Order Forms and Publications."

No Your credits are not limited. Go to the instructions for line 40.

#### Line 40 – Nonrefundable Child and Dependent Care Expenses Credit

Claim this credit if you paid someone to care for your qualifying child under the age of 13, other dependent who is physically or mentally incapable of caring for him or herself, or spouse/RDP if physically or mentally incapable of caring for him or herself. The care must be provided in California. To claim this credit, your federal AGI must be \$100,000 or less and you must complete and attach form FTB 3506, Child and Dependent Care Expenses Credit, included in this booklet.

#### Line 43 through Line 45 – Additional Special Credits

A code identifies each credit. To claim only one or two credits, enter the credit name, code, and amount of the credit on line 43 and line 44.

To claim more than two credits, use Schedule P (540), Part III. See Schedule P (540) instructions, "How to Claim Your Credits."

**Important:** Attach Schedule P (540) and any supporting schedules or statements to your Form 540.

**Carryovers:** If you claim a credit with carryover provisions and the amount of the credit available this year exceeds your tax, carry over any excess credit to future years until the credit is used (unless the carryover period is a fixed number of years). If you claim a credit carryover for an expired credit, use form FTB 3540, Credit Carryover and Recapture Summary, to figure the amount of the credit. Otherwise, enter the amount of the credit on Schedule P (540), Part III, and **do not** attach form FTB 3540.

#### Credit for Joint Custody Head of Household — Code 170

You may **not** claim this credit if you used the married/RDP filing jointly, head of household, or qualifying widow(er) filing status.

Claim the credit if unmarried and not an RDP at the end of 2016 (or if married/or an RDP, you lived apart from your spouse/RDP for all of 2016 and you used the married/RDP filing separately filing status); and if you furnished more than one-half the household expenses for your home that also served as the main home of your child, step-child, or grandchild for at least 146 days but not more than 219 days of the taxable year. If the child is married/or an RDP, you must be entitled to claim a dependent exemption credit for the child.

Also, the custody arrangement for the child must be part of a decree of dissolution or legal separation or part of a written agreement between the parents where the proceedings have been initiated, but a decree of dissolution or legal separation has not yet been issued.

Use the worksheet below to figure the Joint Custody Head of Household credit  ${\bf using\ whole\ dollars\ only}.$ 

1.	Enter the amount from Form 540, line 35	1_		
2.	Credit percentage — 30%	2	Χ	.30
3.	Credit amount. Multiply line 1 by line 2.	-		
	Enter the result or \$440, whichever is less	3_		

If you qualify for the Credit for Joint Custody Head of Household and the Credit for Dependent Parent, claim only one credit. Select the credit that allows the maximum benefit.

#### Credit for Dependent Parent — Code 173

You may **not** claim the Credit for Dependent Parent if you used the single, head of household, qualifying widow(er), or married/RDP filing jointly filing status.

Claim this credit only if all of the following apply:

- You were married/or an RDP at the end of 2016 and you used the married/RDP filing separately filing status.
- Your spouse/RDP was not a member of your household during the last six months of the year.
- You furnished over one-half the household expenses for your dependent mother's or father's home, whether or not she or he lived in your home.

To figure the amount of this credit, use the worksheet for the Credit for Joint Custody Head of Household. If you qualify for the Credit for Joint Custody Head of Household and the Credit for Dependent Parent, claim only one. Select the credit that will allow the maximum benefit.

#### Credit for Senior Head of Household — Code 163

You may claim this credit if you:

- Were 65 years of age or older on December 31, 2016.\*
- Qualified as a head of household in 2014 or 2015 by providing a household for a qualifying individual who died during 2014 or 2015.
- Did not have AGI over \$71,370 for 2016.
- \* If your 65th birthday is on January 1, 2017, you are considered to be age 65 on December 31, 2016.

If you meet all the conditions listed above, you do not need to qualify to use the head of household filing status for 2016 in order to claim this credit.

Use this worksheet to figure this credit using whole dollars only.

1. Enter the amount from line 191
2. Credit percentage — 2%
3. Credit amount. Multiply line 1 by line 2.
Enter the result or \$1,345, whichever is less3

#### Credit for Child Adoption Costs — Code 197

For the year in which an adoption decree or an order of adoption is entered (e.g., adoption is final), claim a credit for 50% of the cost of adopting a child who was both:

- A citizen or legal resident of the United States.
- In the **custody** of a California public agency or a California political subdivision.

Treat a prior unsuccessful attempt to adopt a child (even when the costs were incurred in a prior year) and a later successful adoption of a different child as one effort when computing the cost of adopting the child. Include the following costs if directly related to the adoption process:

- Fees for Department of Social Services or a licensed adoption
- Medical expenses not reimbursed by insurance.
- Travel expenses for the adoptive family.

#### Note:

- This credit does not apply when a child is adopted from another country or another state, or was not in the custody of a California public agency or a California political subdivision.
- Any deduction for the expenses used to claim this credit must be reduced by the amount of the child adoption costs credit claimed.

Use the worksheet below to figure this credit using whole dollars only. If more than one adoption qualifies for this credit, complete a separate worksheet for each adoption. The maximum credit is limited to \$2,500 per minor child.

1. Enter qualifying costs for the child	
2. Credit percentage — 50%	
3. Credit amount. Multiply line 1 by line 2.	
Do not enter more than \$2,500	

Your allowable credit is limited to \$2,500 for 2016. Carry over the excess credit to future years until the credit is used.

#### Line 46 – Nonrefundable Renter's Credit

If you paid rent for at least six months in 2016 on your principal residence located in California you may qualify to claim the nonrefundable renter's credit which may reduce your tax. Complete the qualification record on page 21.

#### Line 48

Subtract the amount on line 47 from the amount on line 35. Enter the result on line 48. If the amount on line 47 is more than the amount on line 35, enter -0-.

Instructions: Form 540

#### **Other Taxes**

Attach the specific form or statement required for each item below.

#### Line 61 – Alternative Minimum Tax (AMT)

If you claim certain types of deductions, exclusions, and credits, you may owe AMT if your total income is more than:

- \$89,467 married/RDP filing jointly or qualifying widow(er)
- \$67,101 single or head of household
- \$44,732 married/RDP filing separately

A child under age 19 or a student under age 24 may owe AMT if the sum of the amount on line 19 (taxable income) and any preference items listed on Schedule P (540) and included on the return is more than the sum of \$7,400 and the child's earned income.

AMT income does not include income, adjustments, and items of tax preference related to any trade or business of a qualified taxpayer who has gross receipts, less returns and allowances, during the taxable year of less than \$1,000,000 from all trades or businesses.

Get Schedule P (540) for more information. See "Order Forms and Publications."

#### Line 62 – Mental Health Services Tax

If your taxable income is more than \$1,000,000, compute the Mental Health Services Tax using whole dollars only:

1. Taxable income from line 19	
2. Less	\$(1,000,000)
3. Subtotal	
4. Tax rate – 1%4	x .01
5. Mental Health Services Tax – Multiply line 3 by	
line 4. Enter this amount here and on line 625.	

#### Line 63 – Other Taxes and Credit Recapture

If you received an early distribution of a qualified retirement plan and were required to report additional tax on your federal tax return, you may also be required to report additional tax on your California tax return. Get form FTB 3805P, Additional Taxes on Qualified Plans (including IRAs) and Other Tax-Favored Accounts. If required to report additional tax, report it on line 63 and write "FTB 3805P" to the left of the amount.

California conforms to federal law for income received under IRC Section 409A on a nonqualified deferred compensation (NQDC) plan and discounted stock options and stock appreciation rights. Income received under IRC Section 409A is subject to an additional 5% tax of the amount required to be included in income plus interest. Include the additional tax, if any, on line 63. Write "NQDC" on the dotted line to the left of the amount.

If you owe interest on deferred tax from installment obligations, include the additional tax, if any, in the amount you enter on line 63. Write "IRC Section 453A interest" and the amount on the dotted line to the left of the amount on line 63.

If you used form(s):

- FTB 3540, Credit Carryover and Recapture Summary
- FTB 3554, New Employment Credit
- FTB 3805Z, Enterprise Zone Deduction and Credit Summary
- FTB 3807, Local Agency Military Base Recovery Area Deduction and Credit Summary
- FTB 3808. Manufacturing Enhancement Area Credit Summary
- FTB 3809, Targeted Tax Area Deduction and Credit Summary

Include the additional tax for credit recapture, if any, on line 63. Write the form number and the amount on the dotted line to the left of the amount on line 63.

**Instructions: Form 540** e-file at ftb.ca.gov

#### **Payments**

To avoid a delay in the processing of your tax return, enter the correct amounts on line 71 through line 74.

#### Line 71 – California Income Tax Withheld

Enter the total California income tax withheld from your:

- Form(s) W-2. Wage and Tax Statement, box 17
- Form(s) W-2G, Certain Gambling Winnings, box 15
- Form(s) 1099-DIV, Dividends and Distributions, box 14
- Form(s) 1099-INT, Interest Income, box 17
- Form(s) 1099-MISC, Miscellaneous Income, box 16
- Form(s) 1099-OID, Original Issue Discount, box 14
- Form(s) 1099-R, Distributions from Pensions, Annuities, Retirement, or Profit Sharing Plans, IRAs, Insurance Contracts, etc., box 12

Do not include city, local, or county tax withheld, tax withheld by other states, or nonconsenting nonresident (NCNR) member's tax from Schedule K-1 (568), line 15e. Do not include withholding from Forms 592-B, Resident and Nonresident Withholding Tax Statement, or Form 593, Real Estate Withholding Tax Statement, on this line. For more details, see instructions for line 73.

Generally, tax should not be withheld on federal Form 1099-MISC. If you want to pre-pay tax on income reported on federal Form 1099-MISC, use Form 540-ES, Estimated Tax for Individuals.

#### Line 72 – 2016 CA Estimated Tax and Other Payments

Enter the total of any:

- California estimated tax payments you made using 2016 Form 540-ES, electronic funds withdrawal. Web Pay, or credit card.
- Overpayment from your 2015 California income tax return that you applied to your 2016 estimated tax.
- Payment you sent with form FTB 3519, Payment for Automatic Extension for Individuals.
- California estimated tax payments made on your behalf by an estate, trust, or S corporation on Schedule K-1 (541) or Schedule K-1 (100S).



To view payments made or get your current account balance, go to ftb.ca.gov and search for myftb account.

If you and your spouse/RDP paid joint estimated taxes but are now filing separate income tax returns, either of you may claim the entire amount paid, or each may claim part of the joint estimated tax payments. If you want the estimated tax payments to be divided, notify the FTB before you file the tax returns so the payments can be applied to the proper account. The FTB will accept in writing, any divorce agreement (or court-ordered settlement) or a statement showing the allocation of the payments along with a notarized signature of both taxpayers.

Send statements to:

JOINT ESTIMATED CREDIT ALLOCATION MS F225 TAXPAYER SERVICES CENTER FRANCHISE TAX BOARD PO BOX 942840 SACRAMENTO, CA 94240-0040

If you or your spouse/RDP made separate estimated tax payments, but are now filing a joint income tax return, add the amounts you each paid. Attach a statement to the front of Form 540 explaining that payments were made under both SSNs. If you e-file, attach any requested forms, schedules and according to your software's instructions

You do not have to make estimated tax payments if you are a nonresident or new resident of California in 2017 and did not have a California tax liability in 2016.

#### Line 73 – Withholding (Form 592-B and/or 593)

Enter the total of California withholding from Form 592-B and Form 593. Attach a copy of Form(s) 593 and 592-B to the lower front of Form 540. Side 1.

If your filing status changed after escrow closed and before filing your California tax return, please contact us at 888.792.4900, prior to filing your California tax return, for instructions on how to claim your withholding credit.

Caution: Do not include withholding from federal Form(s) W-2, W-2G. or 1099, or NCNR member's tax from Schedule K-1 (568), line 15e on this line.

#### Line 74 – Excess California SDI (or VPDI) Withheld

You may claim a credit for excess State Disability Insurance (SDI) or Voluntary Plan Disability Insurance (VPDI) if you meet all of the following conditions:

- You had **two or more** California employers during 2016.
- You received more than \$106,742 in gross wages from California
- The amounts of SDI (or VPDI) withheld appear on your Form(s) W-2. Be sure to attach your Form(s) W-2 to the lower front of your Form 540.

If SDI (or VPDI) was withheld from your wages by a single employer, at more than 0.9% of your gross wages, you may not claim excess SDI (or VPDI) on your Form 540. Contact the employer for a refund.

To determine the amount to enter on line 74, complete the Excess SDI (or VPDI) Worksheet below. If married/RDP filing jointly, figure the amount of excess SDI (or VPDI) separately for each spouse/RDP.

#### **Excess SDI (or VPDI) Worksheet** Use whole dollars only.

Follow the instructions below to figure the amount of excess SDI to enter on Form 540, line 74. If you are married/RDP and file a joint return, you must figure the amount of excess SDI (or VPDI) separately for each spouse/RDP.

		You	Your Spouse/ RDP
1.	Add amounts of SDI (or VPDI) withheld shown on your Forms W-2. Enter the total here		1101
2.	2016 SDI (or VPDI) limit	\$960.68	\$960.68
3.	Excess SDI (or VPDI) withheld. Subtract line 2 from line 1. Enter the results here. Combine the amounts on line 3 and enter the total, in whole dollars only on line 74		
	If zero or less, enter -0- on line 74.		

#### Line 75 – Earned Income Tax Credit (EITC)

Enter your Earned Income Tax Credit from form FTB 3514, California Earned Income Tax Credit.

#### Line 76

For the Claim of Right credit, follow the reporting instructions in Schedule CA (540), line 41 under the Claim of Right.

Claim of Right: If you are claiming the tax credit on your California tax return, include the amount of the credit in the total for this line. Write in "IRC 1341" and the amount of the credit to the left of the amount column.

To determine if you are entitled to this credit, refer to your prior year California Form 540, Form 540NR (Long or Short), or Schedule CA (540 or 540NR) to verify the amount was included in your CA taxable income. If the amount repaid under a "Claim of Right" was not originally taxed by California, you are not entitled to claim the credit.

#### **Use Tax**

#### Line 91 - Use Tax.

You may owe use tax if you make purchases from out-of-state retailers (for example, purchases made by telephone, online, by mail, or in person) where sales or use tax was not paid and you use those items in California. If you have questions about whether a purchase is taxable, go to the Board of Equalization's website at boe.ca.gov, or call its Customer Service Center at 1.800.400.7115 or (TTY) 711 (for hearing and speech disabilities).

Some taxpayers are required to report business purchases subject to use tax directly to the Board of Equalization. However, they may report certain personal purchases subject to use tax on the FTB income tax

You may not report business purchases subject to use tax on your income tax return if you:

- Have or are required to hold a California seller's permit.
- Receive \$100,000 or more per year in gross receipts from business operations.
- Are otherwise registered or required to be registered with the Board of Equalization to report use tax.

Note: You may not report use tax on your income tax return for certain types of transactions. These types of transactions are described in detail below in the instructions.

The Use Tax Worksheet and Estimated Use Tax Lookup Table will help you determine how much use tax to report. If you owe use tax but you do not report it on your income tax return, you must report and pay the tax to the Board of Equalization. For information on how to report use tax directly to the Board of Equalization, go to their website at boe.ca.gov and click on Find Information About Use Tax under the heading How Do I.

Failure to report and pay timely may result in the assessment of interest. penalties, and fees.

See page 22 for a general explanation of California use tax.

#### **Use Tax Worksheet**

You must use the Use Tax Worksheet to calculate your use tax liability, if any of these apply:

- You prefer to calculate the amount of use tax due based upon your actual purchases subject to use tax, rather than based on an estimate.
- You owe use tax on any item purchased for use in a trade or business and you are not registered or required to be registered with the Board of Equalization to report sales or use tax.
- You owe use tax on purchases of individual items with a purchase price of \$1,000 or more each.

**Example 1:** You purchased a television for \$2,000 from an out-of-state retailer that did not collect tax. You must use the Use Tax Worksheet to calculate the tax due on the price of the television, since the price of the television is \$1,000 or more.

**Example 2:** You purchased a computer monitor for \$300, a rare coin for \$500, and designer clothing for \$250 from out-of-state retailers that did not collect tax. Although the total price of all the items is \$1,050, the price of each item is less than \$1,000. Since none of these individual items are \$1,000 or more, you are not required to use the Use Tax Worksheet and may choose to use the Estimated Use Tax Lookup Table.

If you have a combination of individual non-business items purchased for \$1,000 or more each, and/or items purchased for use in a trade or business in addition to individual, non-business items purchased for less than \$1,000, you may either:

Instructions: Form 540

- Use the Use Tax Worksheet to compute use tax due on all purchases,
- Use the Use Tax Worksheet to compute use tax due on all individual items purchased for \$1,000 or more plus all items purchased for use in a trade or business. Use the Estimated Use Tax Lookup Table to estimate the use tax due on individual, non-business items purchased for less than \$1,000, then add the amounts and report the total use tax on Line 91.

**Example 3:** The total price of the items you purchased from out-of-state retailers that did not collect use tax is \$2,300, which includes a \$1,000 television, a \$900 painting, and a \$400 table for your living room.

- You may choose to calculate the use tax due on the total price of \$2,300 using the Use Tax Worksheet, or
- You may choose to calculate the use tax due on the \$1,000 price of the television using the Use Tax Worksheet and estimate your use tax liability for the painting and table by using the Estimated Use Tax Lookup Table, then add the amounts and report the total use tax on 91.

### Use Tax Worksheet (See Instructions Below)

	Use whole dollars only	
1.	Enter purchases from out-of-state sellers made without payment of California sales/use tax. If you choose to estimate the use tax due on individual, non-business items purchased for less than \$1,000 each, only enter purchases of items with a purchase price of \$1,000 or more plus items purchased for use in a trade or business not registered with the Board of Equalization \$	00
2.	Enter the applicable sales and use tax rate	
3.	Multiply Line 1 by the tax rate on Line 2.  Enter result here\$	00
4.	If you choose to estimate the use tax due on individual, non-business items purchased for less than \$1,000 each, enter the use tax amount due from the Estimated Use Tax Lookup Table. If all of your purchases are included in Line 1, enter -0\$	00
5.	Add Lines 3 and 4. This is your total use tax \$	00
6.	Enter any sales or use tax you paid to another state for purchases included on Line 1.  See worksheet instructions below	.00
7.	Subtract Line 6 from Line 5. This is the total use tax due. Enter the amount due on Line 91. If the amount is less	
	than zero, enter -0\$	00

#### Worksheet, Line 1, Purchases Subject to Use Tax

Report purchases of items that would have been subject to sales tax if purchased from a California retailer unless your receipt shows that California tax was paid directly to the retailer. For example, generally, you would include purchases of clothing, but not exempt purchases of food products or prescription medicine. For more information on nontaxable and exempt purchases, you may visit the Board of Equalization's website at boe.ca.gov.

- Include handling charges.
- Do not include any other state's sales or use tax paid on the
- Enter only purchases made during the year that corresponds with the tax return you are filing.

**Instructions: Form 540** e-file at ftb.ca.gov

- If you traveled to a foreign country and hand-carried items back to California, generally use tax is due on the purchase price of the goods you listed on your U.S. Customs Declaration less an \$800 perperson exemption. For the hand carried items, you should report the amount of purchases in excess of the \$800 per-person exemption. This \$800 exemption does not apply to goods sent or shipped to California by mail or other common carrier. For goods sent or shipped, you should report the entire amount of the purchases.
- If your filing status is "married/RDP filing separately," you may elect to report one-half of the use tax due or the entire amount on your income tax return. If you elect to report one-half, your spouse/RDP may report the remaining half on his or her income tax return or on the individual use tax return available from the Board of Equalization.

**Note:** You cannot report the following types of purchases on your income tax return.

- Vehicles, vessels, and trailers that must be registered with the Department of Motor Vehicles.
- Mobile homes or commercial coaches that must be registered annually as required by the Health and Safety Code.
- Vessels documented with the U.S. Coast Guard.
- Aircraft.
- Rental receipts from leasing machinery, equipment, vehicles, and other tangible personal property to your customers.
- Cigarettes and tobacco products when the purchaser is registered with the Board of Equalization as a cigarette and/or tobacco products

#### Worksheet, Line 2, Sales and Use Tax Rate

Enter the sales and use tax rate applicable to the place in California where the property was used, stored, consumed, or given away. To find your sales and use tax rate using your computer or mobile device, please go to the Board of Equalization's website at **boe.ca.gov**. Look under the heading, **Popular Topics**, then click on **City and County Sales** and Use Tax Rates. You may also call their Customer Service Center at 800.400.7115 or (TTY) 711 (for hearing and speech disabilities).

#### Worksheet, Line 6, Credit for Tax Paid to Another State

This is a credit for tax paid to other states on purchases reported on Line 1. You can claim a credit up to the amount of tax that would have been due if the purchase had been made in California. For example, if you paid \$8.00 sales tax to another state for a purchase, and would have paid \$6.00 in California, you can claim a credit of only \$6.00 for that purchase.

#### **Estimated Use Tax Lookup Table**

You may use the Estimated Use Tax Lookup Table to estimate and report the use tax due on individual non-business items you purchased for less than \$1,000 each. This option is only available if you are permitted to report use tax on your income tax return and you are not required to use the Use Tax Worksheet to calculate the use tax owed on all your purchases. Simply include the use tax liability that corresponds to your California Adjusted Gross Income (found on Line 17) and enter it on Line 91. You will not be assessed additional use tax on the individual non-business items you purchased for less than \$1,000 each.

You may not use the Estimated Use Tax Lookup Table to estimate and report the use tax due on purchases of items for use in your business or on purchases of individual non-business items you purchased for \$1,000 or more each. See the instructions for the Use Tax Worksheet if you have a combination of purchases of individual non-business items for less than \$1,000 each and purchases of individual non-business items for \$1,000 or more.

Adjusted G	iross	Income (AGI) Range	Use Tax Liability
Less Than	\$10,0	000	\$2
\$10,000	to	\$19,999	\$6
\$20,000	to	\$29,999	\$10
\$30,000	to	\$39,999	\$14
\$40,000	to	\$49,999	\$17
\$50,000	to	\$59,999	\$21
\$60,000	to	\$69,999	\$25
\$70,000	to	\$79,999	\$29
\$80,000	to	\$89,999	\$33
\$90,000	to	\$99,999	\$37
\$100,000	to	\$124,999	\$44
\$125,000	to	\$149,999	\$53
\$150,000	to	\$174,999	\$63
\$175,000	to	\$199,999	\$73
More than	\$199	,999 – Multiply AGI by 0	.039% (x0.00039)

Enter your use tax liability on Line 4 of the worksheet, or if you are not required to use the worksheet, enter the amount on Line 91 of your income tax return.

#### **Overpaid Tax or Tax Due**

To avoid delay in processing of your tax return, enter the correct amounts on line 94 through line 97.

If you received a refund for 2015, you may receive a federal Form 1099-G. The refund amount reported on your federal Form 1099-G will be different from the amount shown on your tax return if you claimed the refundable California Earned Income Tax Credit. This is because the credit is not part of the refund from withholding or estimated tax payments.

#### Line 94 – Overpaid Tax

If the amount on line 92 is more than the amount on line 64, your payments and credits are more than your tax. Subtract the amount on line 64 from the amount on line 92. Enter the result on line 94.

#### Line 95 – Amount You Want Applied to Your 2017 Estimated Tax

Apply all or part of the amount on line 94 to your estimated tax for 2017. Enter on line 95 the amount of line 94 that you want applied to your 2017 estimated tax.

An election to apply an overpayment to estimated tax is binding. Once the election is made, the overpayment cannot be applied to a deficiency after the due date of the tax return.

#### Line 96 – Overpaid Tax Available This Year

If you entered an amount on line 95, subtract it from the amount on line 94. Enter the result on line 96. Choose to have this entire amount refunded to you or make voluntary contributions from this amount. See "Voluntary Contribution Fund Descriptions" for more information.

#### Line 97 – Tax Due

If the amount on line 92 is less than the amount on line 64, subtract the amount on line 92 from the amount on line 64. Enter the result on line 97. Your tax is more than your payments and credits.

There is a penalty for not paying enough tax during the year. You may have to pay a penalty if:

- The tax due on line 97 is \$500 or more (\$250 or more if married/RDP filing separately).
- The amount of state income tax withheld on line 71 is less than 90% of the amount of your total tax on line 64.

If this applies to you, see instructions on line 113.

#### e-file is fast, easy, and secure!

Increasing your withholding could eliminate the need to make a large payment with your tax return. To increase your withholding, complete EDD Form DE 4, Employee's Withholding Allowance Certificate, and give it to your employer's appropriate payroll staff. Get this form from your employer or by calling EDD at 888.745.3886. Download the DE 4 at edd.ca.gov or to use the online calculator, go to ftb.ca.gov and search for de 4.

Form DE 4 specifically adjusts your California state withholding and is not the same as the federal Form W-4, Employee's Withholding Allowance Certificate.

#### **Contributions**

You can make voluntary contributions to the funds listed on Side 4. See "Voluntary Contributions Fund Descriptions" for more information.

You may also contribute any amount to the State Parks Protection Fund/Parks Pass Purchase. To receive a single annual park pass, your contribution must equal or exceed \$195. When applicable, FTB will forward your name and address from your tax return to the Department of Parks and Recreation (DPR) who will issue a single Vehicle Day Use Annual Pass to you. Only one pass will be provided per tax return. You may contact DPR directly to purchase additional passes. If there is an error on your tax return in the computation of total contributions or if we disallow the contribution you requested because there is no credit available for the tax year, your name and address will not be forwarded to DPR. Any contribution less than \$195 will be treated as a voluntary contribution and may be deducted as a charitable contribution. For more information go to parks.ca.gov/annualpass/ or email info@parks.ca.gov.

#### **Amount You Owe**

Add or subtract correctly to figure the amount you owe.

#### Line 111 – Amount You Owe

If you do not have an amount on line 96, add the amount on line 93, line 97, and line 110, if any. Enter the result on line 111.

If you have an amount on line 96 and the amount on line 110 is more than line 96, subtract line 96 from line 110 and enter the difference on line 111.

To avoid a late filing penalty, file your Form 540 by the extended due date even if you cannot pay the amount you owe.

Mandatory Electronic Payments. You are required to remit all your payments electronically once you make an estimate or extension payment exceeding \$20,000 or you file an original return with a total tax liability over \$80,000. Once you meet this threshold, all subsequent payments regardless of amount, tax type, or taxable year must be remitted electronically. The first payment that would trigger the mandatory e-pay requirement does not have to be made electronically. Individuals that do not send the payment electronically will be subject to a 1% noncompliance penalty.

You can request a waiver from mandatory e-pay if one or more of the following is true:

- You have not made an estimated tax or extension payment in excess of \$20,000 during the current or previous taxable year.
- Your total tax liability reported for the previous taxable year did not exceed \$80,000.
- The amount you paid is not representative of your total tax liability.

Electronic payments can be made using Web Pay on FTB's website. electronic funds withdrawal (EFW) as part of the e-file return, or your credit card. For more information or to obtain the waiver form, go to ftb.ca.gov and search for mandatory epay.

#### **Payment Options**

• Electronic Funds Withdrawal – Instead of paying by check or money order, use this convenient option if you e-file. Simply provide your bank information, amount you want to pay, and the date you want the balance due to be withdrawn from your account. Your tax preparation software will offer this option.

Instructions: Form 540

- **Web Pay** Pay the amount you owe using our secure online payment service. Go to **ftb.ca.gov** for more information.
- Credit Card Use your Discover, MasterCard, Visa, or American Express card to pay your tax. If you pay by credit card, do not mail form FTB 3519 to us. Call 800.272.9829 or go to the Official Payments Corp. website at officialpayments.com, and use the jurisdiction code 1555. Official Payments Corp. charges a convenience fee for using this service.
- Check or Money Order Using black or blue ink, make your check or money order payable to the "Franchise Tax Board." Do not send cash or other items of value (such as stamps, lottery tickets, foreign currency, and gift cards). Write your SSN or ITIN and "2016 Form 540" as applicable on the check or money order. Enclose, but do not staple, your payment with your tax return.

Make all checks or money orders payable in U.S. dollars and drawn against a U.S. financial institution. **Do not** combine your 2016 tax payment and any 2017 estimated tax payment in the same check. Prepare two separate checks and mail each in a separate envelope.

If you e-filed your tax return, mail your check or money order with form FTB 3582, Payment Voucher for Individual e-filed Returns. **Do not** mail a copy of your e-filed tax return.

A penalty may be imposed if your check is returned by your bank for insufficient funds.

Paying by Credit Card – Whether you e-file or file by mail, use your Discover, MasterCard, Visa, or American Express card to pay your personal income taxes (tax return balance due, extension payment, estimated tax payment, or tax due with bill notice). There is a convenience fee for this service. This fee is paid directly to Official Payments Corp. based on the amount of your tax payment.

#### Convenience Fee

- 2.30% of the tax amount charged (rounded to the nearest cent)
- Minimum fee: \$1

Tax Payment = \$753.56 Convenience Fee = \$17.33

#### When will my payments be effective?

Your payment is effective on the date you charge it.

#### What if I change my mind?

If you pay your tax liability by credit card and later reverse the credit card transaction, you may be subject to penalties, interest, and other fees imposed by the FTB for nonpayment or late payment of your tax liability.

#### How do I use my credit card to pay my income tax bill?

Once you have determined the type of payment and how much you owe. have the following ready:

- Your Discover, MasterCard, Visa, or American Express card
- Credit card number
- Expiration date
- Amount you are paying
- Your and your spouse's/RDP's SSN or ITIN
- First 4 letters of your and your spouse's/RDP's last name
- Taxable vear
- Home phone number (including area code)
- ZIP Code for address where your monthly credit card bill is sent
- FTB Jurisdiction Code: 1555

Instructions: Form 540 e-file at ftb.ca.gov

Go to the Official Payments Corp. online payment center at
officialpayments.com or call 800.2PAY.TAX or 800.272.9829 and follow
the recorded instructions. Official Payments Corp. provides customer
assistance at 877.297.7457 Monday through Friday, 5:00 a.m. to
5:00 p.m. PST.
Payment Date:
Confirmation Number:

If you cannot pay the full amount or can only make a partial payment for the amount shown on Form 540, line 114, see the information regarding Installment Payments.

#### **Interest and Penalties**

If you file your tax return or pay your tax after the due date, you may owe interest and penalties on the tax due.

Do not reduce the amount on line 94 or increase the amount on line 97 by any penalty or interest amounts. Enter on Form 540, line 112 the amount of interest and penalties.

#### **Line 112 – Interest and Penalties**

Interest. Interest will be charged on any late filing or late payment penalty from the original due date of the return to the date paid. In addition, if other penalties are not paid within 15 days, interest will be charged from the date of the billing notice until the date of payment. Interest compounds daily and the interest rate is adjusted twice a year. The FTB website has a chart of interest rates in effect since 1976. Go to ftb.ca.gov and search for interest rates.

Late Filing of Tax Return. If you do not file your tax return by October 16, 2017, you will incur a late filing penalty plus interest from the original due date of the tax return. The maximum total penalty is 25% of the tax not paid if the tax return is filed after October 16, 2017. The minimum penalty for filing a tax return more than 60 days late is \$135 or 100% of the balance due, whichever is less.

Late Payment of Tax. If you fail to pay your total tax liability by April 18, 2017, you will incur a late payment penalty plus interest. The penalty is 5% of the tax not paid when due plus 1/2% for each month, or part of a month, the tax remains unpaid. We may waive the late payment penalty based on reasonable cause. Reasonable cause is presumed when 90% of the tax shown on the return is paid by the original due date of the return. However, the imposition of interest is mandatory. If, after April 18, 2017, you find that your estimate of tax due was too low, pay the additional tax as soon as possible to avoid or minimize further accumulation of penalties and interest.

**Penalties.** To avoid late payment penalties for use tax, you must report and pay the use tax with a timely filed income tax return, or California Individual Use Tax return.

**Other Penalties.** We may impose other penalties if a payment is returned for insufficient funds. We may also impose penalties for negligence, substantial understatement of tax, and fraud.

#### Line 113 – Underpayment of Estimated Tax

You may be subject to an estimated tax penalty if any of the following is true:

- Your withholding and credits are less than 90% of your current tax year liability.
- Your withholding and credits are less than 100% of your prior year tax liability (110% if AGI is more than \$150,000 or \$75,000 if married/RDP filing separately).
- You did not pay enough through withholding to keep the amount you owe with your tax return under \$500 (\$250 if married/RDP filing separately).

The FTB can figure the penalty for you when you file your tax return and send you a bill.

Is line 97 less than \$500 (\$250 if married/RDP filing separately)?

**Yes Stop.** You are not subject to an estimated payment penalty. **No** Continue. You may be subject to an estimated payment penalty. Is line 97 less than 10% of the amount on line 48? Form 540 filers: this excludes the tax on lump-sum distributions on Form 540, line 34.

Yes Stop. You are not subject to an estimated payment penalty.

No You may be subject to an estimated payment penalty; get form FTB 5805, Underpayment of Estimated Tax by Individuals and Fiduciaries (or form FTB 5805F, Underpayment of Estimated Tax by Farmers and Fishermen).

The underpayment of estimated tax penalty shall not apply to the extent the underpayment of an installment was created or increased by any provision of law that is chaptered during and operative for the taxable year of the underpayment. To request a waiver of the underpayment of estimated tax penalty, get form FTB 5805 or form FTB 5805F. See "Where To Get Income Tax Forms and Publications."

If you complete one of these forms, attach it to the back of your Form 540. Enter the amount of the penalty on line 113 and check the correct box on line 113. Complete and attach the form if you claim a waiver, use the annualized income installment method, or pay tax according to the schedule for farmers and fishermen, even if you do not owe a penalty.

See "Important Dates" for more information on estimated tax payments and how to avoid the underpayment penalty.

See the instructions for Form 540, line 114 for information about figuring your payment, if any.

#### Line 114 – Total Amount Due

Is there an amount on line 111?

**Yes** Add line 111, line 112, and line 113. Enter the result on line 114. For payment options, see line 111 instructions.

No Go to line 115.

Make all checks or money orders payable in U.S. dollars and drawn against a U.S. financial institution.

#### **Refund or No Amount Due**

#### Line 115 – Refund or No Amount Due

Did you report amounts on line 110, line 112, or line 113?

No Enter the amount from line 96 on line 115. This is your refund amount. If it is less than \$1, attach a written statement to your Form 540 requesting the refund.

**Yes** Combine the amounts from line 110, line 112, and line 113. If the result is:

- Less than line 96, subtract the sum of line 110, line 112, and line 113 from line 96 and enter on line 115. This is your refund amount.
- More than line 96, subtract line 96 from the sum of line 110, line 112, and line 113 and enter the result on line 114. This is your total amount due. For payment options, see line 111 instructions.

#### **Direct Deposit (Refund Only)**

#### Line 116 and Line 117 – Direct Deposit of Refund

Direct deposit is safe and convenient. To have your refund directly deposited into your bank account, fill in the account information on line 116 and line 117. Fill in the routing and account numbers and indicate the account type. Verify routing and account numbers with your financial institution. Do not attach a voided check or deposit slip. See the illustration below.

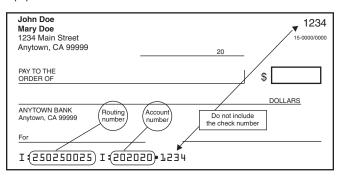
Individual taxpayers may request that their refund be electronically deposited into more than one checking or savings account. This allows more options for managing your refund. For example, you can request part of your refund go to your checking account to use now and the rest to your savings account to save for later.

The routing number must be nine digits. The first two digits must be 01 through 12 or 21 through 32. On the sample check, the routing number is 250250025. The account number can be up to 17 characters and can include numbers and letters. Include hyphens but omit spaces and special symbols. On the sample check, the account number is 202020. Check the appropriate box for the type of account. Do not check more than one box for each line.

Enter the portion of your refund you want directly deposited into each account. Each deposit must be at least \$1. The total of line 116 and line 117 must equal the total amount of your refund on line 115. If line 116 and line 117 do not equal line 115, the FTB will issue a paper check.

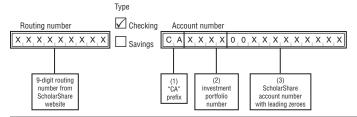
**Caution:** Check with your financial institution to make sure your deposit will be accepted and to get the correct routing and account numbers. The FTB is not responsible for a lost refund due to incorrect account information entered by you or your representative.

Some financial institutions will not allow a joint refund to be deposited to an individual account. If the direct deposit is rejected, the FTB will issue a paper check.



Direct Deposit for ScholarShare 529 College Savings Plans - If you have a ScholarShare 529 College Savings Plan account maintained by the ScholarShare Investment Board, you may have your refund directly deposited to your ScholarShare account.

Fill in the routing number, account type and account number. To obtain the nine-digit routing number go to scholarshare.com or call 800.544.5248. Check "Checking" as type of account. Enter your complete account number that includes (1) the "CA" prefix, (2) your four-digit investment portfolio number, and (3) your ScholarShare account number (for account numbers less than 11 digits, add leading zeros).



#### **Sign Your Tax Return**

You must sign your tax return in the space provided on Form 540, Side 5. If you file a joint tax return, your spouse/RDP must also sign it.

Instructions: Form 540

Include your preferred phone number and email address in case the FTB needs to contact you regarding your tax return. By providing this information the FTB will be able to provide you better customer service.

Joint Tax Return. If you file a joint tax return, both you and your spouse/RDP are generally responsible for the tax and any interest or penalties due on the tax return. This means that if one spouse/RDP does not pay the tax due, the other may be liable. See "Innocent Joint Filer Relief.'

Paid Preparer's Information. If you pay a person to prepare your Form 540, that person signs and completes the area at the bottom of Side 5 including an identification number. The IRS requires a paid tax preparer to get and use a preparer tax identification number (PTIN). If the preparer has a federal employer identification number (FEIN), it should be entered only in the space provided. A paid preparer must give you a copy of your tax return to keep for your records.

Third Party Designee. If you want to allow your preparer, a friend, family member, or any other person you choose to discuss your 2016 tax return with the FTB, check the "Yes" box in the signature area of your tax return. Also print the designee's name and telephone number.

If you check the "Yes" box you, and your spouse/RDP, if filing a joint tax return, are authorizing the FTB to call the designee to answer any questions that may arise during the processing of your tax return. You are also authorizing the designee to:

- Give the FTB any information that is missing from your tax return.
- Call the FTB for information about the processing of your tax return or the status of your refund or payments.
- Receive copies of notices or transcripts related to your tax return, upon request.
- Respond to certain FTB notices about math errors, offsets, and tax return preparation.

You are not authorizing the designee to receive any refund check, bind you to anything (including any additional tax liability), or otherwise represent you before the FTB. If you want to expand or change the designee's authorization, go to ftb.ca.gov and search for poa.

The authorization will automatically end no later than the due date (without regard to extensions) for filing your 2017 tax return. This is April 15, 2018, for most people. If you wish to revoke the authorization before it ends, notify us by telephone at 800.852.5711 or by writing to Franchise Tax Board, PO Box 942840, Sacramento, CA 94240-0040, include your name, SSN, and the designee's name.

Power of Attorney. If another person prepared your tax return, he or she is not automatically granted access to your tax information in future dealings with us. At some point, you may wish to designate someone to act on your behalf in matters related or unrelated to this tax return (e.g., an audit examination). To protect your privacy, you must submit to us a legal document called a "Power of Attorney" (POA) authorizing another person to discuss or receive personal information about your income tax

For more information, go to ftb.ca.gov and search for poa.

Instructions: Form 540 e-file at ftb.ca.gov

#### **Filing Your Tax Return**

#### Attachments to your tax return.

Do I need to attach a copy of federal Form 1040?

Other than Schedule A (Form 1040) or Schedule B (Form 1040), did you attach any federal forms or schedules to your federal Form 1040? If **No**, do not attach a copy of your federal Form 1040 return to Form 540.

If **Yes**, attach a copy of your federal Form 1040 return and all supporting federal forms and schedules to Form 540.

**Exception:** If you did not itemize deductions on your federal tax return but will itemize deductions on your California tax return, complete and attach a copy of the federal Schedule A (Form 1040) to Form 540.

**Do not** attach any documents to your tax return unless specifically instructed. This will help us reduce government processing and storage costs.

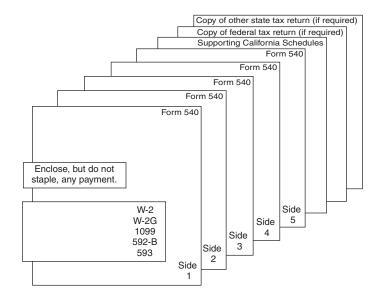
Federal Form(s) W-2, W-2G, and 1099, and CA Form(s) 592-B and 593. Attach all the Form(s) W-2 and W-2G you received to the lower front of your tax return. Also, attach any Forms(s) 1099, 592-B, and 593 showing California income tax withheld.

If you do not receive your Form(s) W-2 by January 31, 2017, contact your employer or go to ftb.ca.gov and search for myftb account. Only your employer can issue or correct a Form W-2. If you cannot get a copy of your Form W-2, you must complete form FTB 3525, Substitute for Form W-2, Wage and Tax Statement, or Form 1099-R, Distributions From Pensions, Annuities, Retirement or Profit Sharing Plans, IRAs, Insurance Contracts, etc. See "Order Forms and Publications" or go to ftb.ca.gov.

If you forget to send your Form(s) W-2 or other withholding forms with your income tax return, do not send them separately, or with another copy of your tax return. Wait until the FTB requests them from you.

#### **Assembling Your Tax Return**

Assemble your tax return in the order shown below.



Caution: Form 540 has five sides. When filing Form 540, you must send all five sides to the FTB.

#### **Mailing Your Tax Return**

If your tax return has an amount due, mail your tax return to the following address:

FRANCHISE TAX BOARD PO BOX 942867 SACRAMENTO CA 94267-0001

If your tax return shows a **refund or no amount due**, mail your tax return to the following address:

FRANCHISE TAX BOARD PO BOX 942840 SACRAMENTO CA 94240-0001

### Nonrefundable Renter's Credit Qualification Record



e-file and skip this page! The tax software product you use to e-file will help you find out if you qualify for this credit and will figure the correct amount of the credit automatically. Go to **ftb.ca.gov** to check your e-file options. You can claim the nonrefundable renter's credit using CalFile.

If you were a resident of California and paid rent on property in California, which was your principal residence, you may qualify for a credit that you can use to reduce your tax. Answer the questions below to see if you qualify. For purposes of California income tax, references to a spouse, husband, or wife also refer to a California Registered Domestic Partner (RDP), unless otherwise specified. When we use the initials RDP they refer to both a California registered domestic "partner" and a California registered domestic "partnership," as applicable. For more information on RDPs, get FTB Pub. 737. Do not mail this record. Keep with your tax records.

#### 1. Were you a resident of California for the entire year in 2016?

Military personnel. If you are not a legal resident of California, you do not qualify for this credit. However, your spouse/RDP may claim this credit if he or she was a resident during 2016, and is otherwise qualified.

YES. Go to question 2.

NO. Stop. File the Long or Short Form 540NR, California Nonresident or Part-Year Resident Income Tax Return. See "Order Forms and Publications."

#### 2. Is your California adjusted gross income the amount on line 17:

- \$39,062 or less if single or married/RDP filing separately; or
- \$78,125 or less if married/RDP filing jointly, head of household, or qualifying widow(er)?

YES. Go to question 3.

NO. Stop here. You do not qualify for this credit.

#### 3. Did you pay rent, for at least half of 2016, on property (including a mobile home that you owned on rented land) in California, which was your principal residence?

YES. Go to question 4.

**NO.** Stop here. You do not qualify for this credit.

#### 4. Can you be claimed as a dependent by a parent, foster parent, legal guardian, or any other person in 2016? NO. Go to guestion 6. YES. Go to question 5.

5. For more than half the year in 2016, did you live in the home of the person who can claim you as a dependent? YES. Stop here. You do not qualify for this credit.

#### NO. Go to question 6. 6. Was the property you rented exempt from property tax in 2016?

You do not qualify for this credit if, for more than half of the year, you rented property that was exempt from property taxes. Exempt property includes most government-owned buildings, church-owned parsonages, college dormitories, and military barracks. However, if you or your landlord paid possessory interest taxes for the property you rented, then you may claim this credit.

NO. Go to guestion 7.

YES. Stop here. You do not qualify for this credit.

#### 7. Did you claim the homeowner's property tax exemption anytime during 2016?

You do not qualify for this credit if you or your spouse/RDP received a homeowner's property tax exemption at any time during the year. However, if you lived apart from your spouse/RDP for the entire year and your spouse/RDP received a homeowner's property tax exemption for a separate residence, then you may claim this credit if you are otherwise qualified.

NO. Go to question 8.

YES. If your filing status is single or married/RDP filing separately, stop here, you do not qualify for this credit. If your filing status is married/RDP filing jointly, go to guestion 9.

#### 8. Were you single in 2016?

YES. Go to question 11.

NO. Go to guestion 9.

#### Did your spouse/RDP claim the homeowner's property tax exemption anytime during 2016?

You do not qualify for this credit if you or your spouse/RDP received a homeowner's property tax exemption at any time during the year. However, if you lived apart from your spouse/RDP for the entire year and your spouse/RDP received a homeowner's property tax exemption for a separate residence, then you may claim this credit if vou are otherwise qualified.

NO. Go to guestion 11.

YES. If both you and your spouse/RDP claimed the homeowner's property tax exemption, stop here, you do not qualify for this credit. Otherwise, go to question 10.

#### 10. Did you and your spouse/RDP maintain separate residences for the entire year in 2016?

YES. Go to question 11.

NO. Stop here. You do not qualify for this credit.

#### 11. If you are:

- Single, enter \$60 on line 46.
- Head of household or qualifying widow(er), enter \$120 on line 46.
- Married/RDP filing separately: if you and your spouse/RDP lived in the same rental property and both qualify for this credit, one spouse/RDP may claim the full amount of the credit (\$120), or each spouse/RDP may claim half the amount (\$60 each). If you and your spouse/RDP lived apart for the entire year and you qualify for this credit, you may claim half the amount of the credit (\$60). Enter your credit amount on line 46.
- Married/RDP filing jointly, enter \$120 on line 46. (Exception: If one spouse/RDP claimed the homeowner's tax exemption and you lived apart from your spouse/RDP for the entire year, enter \$60 on line 46.)

Fill in the street address(es) and landlord information below for the residence(s) you rented in California during 2016, which qualified you for this credit.

Street Address	City, State, and ZIP Code	Dates Rented in 2016 (Fromto)
a		
b		
Enter the name, address, and telephone number of your landlord	(s) or the person(s) to whom you paid rent t	for the residence(s) listed above.
Name	Street Address	City, State, ZIP Code, and Telephone Number
a		
b		

### **Additional Information**

#### California Use Tax General Information

The use tax has been in effect in California since July 1, 1935. It applies to purchases of merchandise for use in California from out-of-state sellers and is similar to the sales tax paid on purchases you make in California. If you have not already paid all use tax due to the Board of Equalization, you may be able to report and pay the use tax due on your state income tax return. See the information below and the instructions for Line 91 of your income tax return.

In general, you must pay California use tax on purchases of merchandise for use in California made from out-of-state sellers, for example, by telephone, over the Internet, by mail, or in person.

You must pay California use tax on taxable items if:

- The seller does not collect California sales or use tax, and
- You use, gift, store, or consume the item in this state.

Example: You live in California and purchase a dining table from a company in North Carolina. The company ships the table from North Carolina to your home for your use and does not charge California sales or use tax. You owe use tax on the purchase.

However, not all purchases require you to pay use tax. For example, you would include purchases of clothing, but not exempt purchases of food products or prescription medicine. For more information on nontaxable and exempt purchases, you may refer to Publication 61, Sales and Use Taxes: Exemptions and Exclusions, on the Board of Equalization's website at boe.ca.gov.

For information about California use tax, please refer to the Board of Equalization's website at boe.ca.gov. Under the heading How Do I, click on Find Information About Use Tax.

Complete the Use Tax Worksheet or use the Use Tax Lookup Table on page 15 and 16, to calculate the amount due.

Extensions to File. If you request an extension to file your income tax return, wait until you file your tax return to report your purchases subject to use tax and make your use tax payment.

Interest, Penalties and Fees. Failure to timely report and pay the use tax due may result in the assessment of interest, penalties, and fees.

Application of Payments. For purchases made during taxable years starting on or after January 1, 2015, payments and credits reported on an income tax return will be applied first to the use tax liability, instead of income tax liabilities, penalties, and interest.

Changes in Use Tax Reported. Do not file an Amended Income Tax Return (Form 540X) to revise the use tax previously reported. If you have changes to the amount of use tax previously reported on the original return, contact the Board of

For assistance with your use tax questions, go to the Board of Equalization's website at boe.ca.gov or call their Customer Service Center at 800.400.7115 or (TTY) 711 (for hearing and speech disabilities). For California income tax information, contact the Franchise Tax Board at ftb.ca.gov.

#### **Collection Fees**

The FTB is required to assess collection and filing enforcement cost recovery fees on delinquent accounts.

### **Deceased Taxpayers**

A final return must be filed for a person who died in 2016 if a tax return normally would be required. The administrator or executor, if one is appointed, or beneficiary must file the tax return. Print "deceased" and the date of death next to the taxpayer's name at the top of the tax return.

If you are a surviving spouse/RDP and no administrator or executor has been appointed, file a joint tax return if you did not remarry or enter into another registered domestic partnership during 2016. Indicate next to your signature that you are the surviving spouse/RDP.

You may also file a joint tax return with an administrator or executor acting on behalf of the deceased taxpayer.

If you file a tax return and claim a refund due to a deceased taxpayer, you are certifying under penalty of perjury either that you are the legal representative of the deceased taxpayer's estate (in this case, attach certified copies of the letters of administration or letters testamentary) or that you are entitled to the refund as the deceased's surviving relative or sole beneficiary under the provisions of the California Probate Code. You must also attach a copy of federal Form 1310, Statement of Person Claiming Refund Due a Deceased Taxpayer, or a copy of the death certificate when you file a tax return and claim a refund due.

#### Innocent Joint Filer Relief

If you file a joint tax return, both you and your spouse/RDP are generally responsible for paying the tax and any interest or penalties due on the tax return. However, you may qualify for relief of payment on all or part of the balance as an innocent joint filer. For more information, get FTB Pub. 705, Innocent Joint Filer Relief From Paying California Income Taxes, at ftb.ca.gov or call 916.845.7072, Monday - Friday between 8 a.m. to 5 p.m. except holidays.

#### Military Personnel

If you are a member of the military and need additional information on how to file your tax return, get FTB Pub. 1032, Tax Information for Military Personnel. See "Order Forms and Publications."

#### Requesting a Copy of Your Tax Return

The FTB keeps personal income tax returns for three and one-half years from the original due date. To get a copy of your tax return, write a letter or complete form FTB 3516, Request for Copy of Personal Income Tax or Fiduciary Return. In most cases, a \$20 fee is charged for each taxable year you request. However, no charge applies for victims of a designated California or federal disaster; or you request copies from a field office that assisted you in completing your tax return. See "Where To Get Tax Forms and Publications" to download or order form FTB 3516.

#### **Local Benefits**

You cannot deduct the amounts you pay for local benefits that apply to property in a limited area (construction of streets, sidewalks, or water and sewer systems). You must look at your real estate tax bill to determine if any nondeductible itemized charges are included in your bill. For more information, go to ftb.ca.gov and search for real estate tax or get federal Publication 17, Your Federal Income Tax-For Individuals, Chapter 22.

#### Vehicle License Fees for Federal Schedule A

On your federal Schedule A (Form 1040), you may deduct the California motor vehicle license fee listed on your Vehicle Registration Billing Notice from the Department of Motor Vehicles. The other fees listed on your billing notice such as registration fee, weight fee, and county fees are not deductible.

#### **Voting Is Everybody's Business**

You may register to vote if you meet these requirements:

- You are a United States citizen.
- You are a resident of California.
- You will be 18 years old by the date of the next election.
- You are not in prison or on parole for the conviction of a felony.

You need to re-register every time you move, change your name, or wish to change political parties. In order to vote in an election, you must be registered to vote at least 15 days before that election. If you need to get a Voter Registration Card, call the California Secretary of State's voter hotline at 800.345.VOTE or go to sos.ca.gov.

It's Your Right . . . Register and Vote

### If You File Electronically

If you e-file your tax return, make sure all the amounts entered on the paper copy of your California return are correct before you sign form FTB 8453, California e-file Return Authorization for Individuals, or form FTB 8879, California e-file Signature Authorization for Individuals. If you are requesting direct deposit of a refund, make sure your account and routing information is correct. Your tax return can be transmitted to FTB by your preparer or electronic e-file service only after you sign form FTB 8453 or form FTB 8879. The preparer or electronic e-file service must provide you with:

- A copy of forms FTB 8453 or FTB 8879.
- Any original Forms W-2, 592-B, 593, 1099-G, and other Forms 1099 that you provided.
- A paper copy of your California tax return showing the data transmitted to the

You cannot retransmit an e-filed tax return once we've accepted the original. You can correct an error only by completing Form 540X, Amended Individual Income Tax Return, and mailing the paper copy to us. See "Where To Get Income Tax Forms and Publications

### **Frequently Asked Questions**

### (Go to ftb.ca.gov for more frequently asked questions.)

#### 1. What if I can't file by April 18, 2017, and I think I owe tax?

You must pay 100% of the amount you owe by April 18, 2017, to avoid interest and penalties. If you cannot file because you have not received all your Form(s) W-2, estimate the amount of tax you owe by completing form FTB 3519. Payment for Automatic Extension for Individuals. Mail it to the FTB with your payment by April 18, 2017 or pay online at ftb.ca.gov. Then, when you receive all your Form(s) W-2, complete and mail your tax return by October 16, 2017 (you must use Form 540).

#### 2. I never received a Form W-2. What should I do?



If all of your Form(s) W-2 were not received by January 31, 2017, contact your employer. Only an employer issues or corrects a Form W-2. For more information, call 800.338.0505, follow the recorded instructions and enter code 204.

If you cannot get a copy of your Form(s) W-2, complete form FTB 3525, Substitute for Form W-2, Wage and Tax Statement, or Form 1099-R, Distributions from Pensions, Annuities, Retirement or Profit Sharing Plans, IRAs, Insurance Contracts, etc. See "Where To Get Income Tax Forms and Publications." For online wage and withhold information, go to ftb.ca.gov and search for myftb account.

#### 3. How can I get help?

Throughout California more than 1,200 sites provide trained volunteers offering free help during the tax filing season to persons who need to file simple federal and state income tax returns. Many military bases also provide this service for members of the U.S. Armed Forces. Go to ftb.ca.gov and search for **vita** to find a list of participating locations or call the FTB at 800.852.5711 to find a location near you.


#### 4. What do I do if I can't pay what I owe with my 2016 tax return?

Pay as much as possible when you file your tax return. If unable to pay your tax in full with your tax return, make a request for monthly payments. However, interest accrues and an underpayment penalty may be charged on the tax not paid by April 18, 2017, even if your request for monthly payments is approved. To make monthly payments, complete form FTB 3567, Installment Agreement Request, online or mail it to the address on the form. Do not mail it with your tax return.



610

The Installment Agreement Request might not be processed and approved until after your tax return is processed, and you may receive a bill before you receive approval of your request.



the recorded instructions and enter code 949. For information on how to pay by credit card, go to ftb.ca.gov, or call 800.338.0505, and follow the recorded instructions and enter code 610.

#### 5. Is direct deposit safe?

Direct deposit is safe, and convenient. To have your refund directly deposited into your bank account, fill in the account information on Form 540, Side 5, line 116 and line 117. Fill in the routing and account numbers and indicate the account type.

#### 6. How can I check on the status of my refund?

Go to ftb.ca.gov and search for refund status. You will need your social security number (SSN) or individual taxpayer identification number (ITIN) and the refund amount from your tax return.

You can also call our automated phone service. See page 87 for more information

#### 7. I discovered an error on my tax return. What should I do?



If you discover that you made an error on your California income tax return after you filed it (paper or e-filed), use Form 540X, Amended Individual Income Tax Return, to correct your return. Get Form 540X at ftb.ca.gov or call 800.338.0505 and enter code 908. You cannot e-file an amended return.

#### 8. The Internal Revenue Service (IRS) made changes to my federal tax return. What should I do?

If your federal income tax return is examined and changed by the IRS and you owe additional tax, report these changes to the FTB within six months of the date of the final federal determination. If the changes the IRS made result in a refund due for California, claim a refund within two years of the date of the final federal determination. Either use Form 540X to correct the California income tax return you already filed, or send a copy of the federal changes to:

ATTN RAR/VOL MS F310 FRANCHISE TAX BOARD PO BOX 1998 RANCHO CORDOVA CA 95741-1998

or Fax the information to 916.843.2269.

If you have a question relating to the IRS audit adjustment call 916.845.4028.

For general tax information or questions, call 800.852.5711.

Regardless of which method you use to notify the FTB, you must include a copy of the final federal determination along with all data and schedules on which the federal adjustment was based. Get FTB Pub. 1008, Federal Tax Adjustments and Your Notification Responsibilities to California, for more information. See "Order Forms and Publications.

File Form 540X only if the change affected your California tax liability.

#### 9. How long should I keep my tax information?

Requests for information regarding your California income tax return usually occurs within the California statute of limitations period, which is usually the later of four years from the due date of the tax return or four years from the file date of the tax return. (Exception: An extended statute of limitations period applies for California or federal tax returns related or subject to a federal audit.)

Keep a copy of your tax return and the records that verify the income, deductions, adjustments, or credits reported on your return. Some records should be kept longer. For example, keep property records as long as needed to figure the basis of the property or records needed to verify carryover items (i.e., net operating losses) or records needed to track deferred gains on a 1031 exchange.

#### 10. I will be moving after I file my tax return. How do I notify the FTB of my new address?

Go to ftb.ca.gov and search for myftb account or call 800.852.5711, and follow the recorded instructions to report a change of address. You may also use form FTB 3533, Change of Address. This form is available at ftb.ca.gov. If you change your address online or by phone, you do not need to file form FTB 3533.

After filing your tax return, report a change of address to us for up to four years, especially if you leave the state and no longer have a requirement to file a California tax return.

#### 11. Are all domestic partners required to file joint or separate tax returns?

No, only domestic partners who are registered with the California Secretary of State are required to file using the married/RDP filing jointly or married/ RDP filing separately filing status.

### **CREDIT CHART**

Credit Name	Code	Description			
California Competes Tax – FTB 3531	233	The credit, which is allocated and certified by the California Competes Tax Credit Committee, is available for businesses that want to come to California or to stay and grow in California. Website: <b>business.ca.gov</b>			
California Motion Picture and Television Production – FTB 3541	223	For taxable years beginning on or after January 1, 2011, the <b>original</b> credit is allocated and certified by the California Film Commission, and is available for qualified production expenditures attributable to a qualified motion picture, an independent film, or a TV series that relocates to California. Website: <b>film.ca.gov</b>			
Child Adoption Costs – Worksheet on page 13	197	50% of qualified costs in the year an adoption is ordered			
Child and Dependent Care Expenses – FTB 3506 See the instructions on page 61	232	Similar to the federal credit except that the California credit amount is based on a specified percentage of the federal credit.			
College Access Tax – FTB 3592	235	The credit, which is allocated and certified by the California Educational Facilities Authority, is available for taxpayers who contribute to the College Access Tax Credit Fund.  Website: treasurer.ca.gov/cefa			
Community Development Financial Institutions Investments – Certification Required	209	20% of each qualified investment made to a community development financial institution.  Obtain certification from: California Organized Investment Network (COIN), Department of Insurance, 300 Capitol Mall, Suite 1600, Sacramento CA 95814. Website: insurance.ca.gov.			
Dependent Parent – See page 12	173	Must use married/RDP filing separately status and have a dependent parent			
Disabled Access for Eligible Small Business – FTB 3548	205	Similar to the federal credit but limited to \$125 based on 50% of qualified expenditures that do not exceed \$250			
Donated Agricultural Products Transportation – FTB 3547	204	50% of the costs paid or incurred for the transportation of agricultural products donated to nonprofit charitable organizations			
Donated Fresh Fruits or Vegetables – FTB 3811	224	10% of the donation's costs for qualified taxpayers who donate fresh fruits or fresh vegetables to a California food bank			
Earned Income Tax – FTB 3514	None	This credit is similar to the federal Earned Income Credit (EIC) but with different income limitations.			
Enhanced Oil Recovery – FTB 3546	203	One third of the similar federal credit and limited to qualified enhanced oil recovery projects located within California.			
Enterprise Zone Hiring – FTB 3805Z	176	Hiring credit for an enterprise zone			
Environmental Tax – FTB 3511	218	Five cents (\$.05) for each gallon of ultra low sulfur diesel fuel produced during the taxable year by a small refiner at any facility located in this state			
Joint Custody Head of Household – Worksheet on page 12	170	30% of tax up to \$440 for taxpayers who are single or married/RDP filing separately, who have a child and meet the support test			
Local Agency Military Base Recovery Area Hiring – FTB 3807	198	Hiring credit for a local agency military base recovery area			
Low-Income Housing – FTB 3521	172	Similar to the federal credit but limited to low-income housing in California			
Manufacturing Enhancement Area Hiring – FTB 3808 Natural Heritage Preservation – FTB 3503	211	Hiring credit for a manufacturing enhancement area  55% of the fair market value of any qualified contribution of property donated to the state, any local government, or any nonprofit organization designated by a local government			
New California Motion Picture and Television Production	237	For taxable years beginning on or after January 1, 2016, the <b>new</b> credit is allocated and certified by the California Film Commission, and is available for qualified production expenditures attributable to a qualified motion picture, an independent film, or a TV series that relocates to California. Website: film.ca.gov			
New Employment – FTB 3554	234	The credit is available for a taxpayer that hires a full-time employee and pays or incurs wages in a designated census tract or economic development area, and receives a <b>tentative credit reservation</b> for that full-time employee.			
Nonrefundable Renter's – See page 21	None	For California residents who paid rent for their principal residence for at least 6 months in 2016 and whose AGI does not exceed a certain limit			
Other State Tax – Schedule S	187	Net income tax paid to another state or a U.S. possession on income also taxed by California			
Prior Year Alternative Minimum Tax – FTB 3510	188	Must have paid alternative minimum tax in a prior year and have no alternative minimum tax liability in 2016			
Prison Inmate Labor – FTB 3507	162	10% of wages paid to prison inmates			
Research – FTB 3523 Senior Head of Household –	183 163	Similar to the federal credit but limited to costs for research activities in California  2% of taxable income up to \$1.345 for seniors who qualified for head of household in 2014 or 2015			
Worksheet on page 13	100	and whose qualifying individual died during 2014 or 2015			
Targeted Tax Area Hiring – FTB 3809	210	Hiring credit for a targeted tax area			
unused carryover available from pri Residents, get form FTB 3540, Cred	or years. it Carryo	assed. However, these credits had carryover provisions. You may claim these credits only if you have an If you are not required to complete Schedule P (540), Alternative Minimum Tax and Credit Limitations – ver and Recapture Summary to figure your credit carryover to future years. For LAMBRA or TTA credit			
Agricultural Products	interprise armwork ocal Age Sales o ow-Emis lew Jobs Orphan D Political C	B 3809. See "Where To Get Income Tax Forms and Publications".   rise Zone Sales or Use Tax			

Owe Money? Web Pay lets you pay online, so you can schedule it and forget it! Go to ftb.ca.gov for more information.

### **Voluntary Contribution Fund Descriptions**

Make voluntary contributions of \$1 or more in whole dollar amounts to the funds listed below. To contribute to the California Seniors Special Fund, use the instructions for code 400 below. The amount you contribute either reduces your overpaid tax or increases your tax due. You may contribute only to the funds listed and cannot change the amount you contribute after you file your tax return. For more information, go to ftb.ca.gov and search for voluntary contributions.

Code 400, California Seniors Special Fund - If you and/or your spouse/RDP are 65 years of age or older as of January 1, 2017, and claim the Senior Exemption Credit, you may make a combined total contribution of up to \$222 or \$111 per spouse/RDP. Contributions made to this fund will be distributed to the Area Agency on Aging Councils (TACC) to provide advice on and sponsorship of Senior Citizens issues. Any excess contributions not required by TACC will be distributed to senior citizen service organizations throughout California for meals, adult day care, and transportation.

Code 401. Alzheimer's Disease/Related Disorders Fund - Contributions will be used to provide grants to California scientists to study Alzheimer's disease and related disorders. This research includes basic science, diagnosis, treatment, prevention, behavioral problems, and caregiving. With almost 600,000 Californians living with the disease and another 2 million providing care to a loved one with Alzheimer's, our state is in the early stages of a major public health crisis. Your contribution will ensure that Alzheimer's disease receives the attention, research, and resources it deserves. For more information go to cdph.ca.gov and search for Alzheimer.

Code 403, Rare and Endangered Species Preservation Program -Contributions will be used to help protect and conserve California's many threatened and endangered species and the wild lands that they need to survive, for the enjoyment and benefit of you and future generations of Californians.

Code 405, California Breast Cancer Research Fund – Contributions will fund research toward preventing and curing breast cancer. Breast cancer is the most common cancer to strike women in California. It kills 4.000 California women each year. Contributions also fund research on prevention and better treatment, and keep doctors up-to-date on research progress. For more about the research your contributions support, go to **cbcrp.org**. Your contribution can help make breast cancer a disease of the past.

Code 406, California Firefighters' Memorial Fund – Contributions will be used for the repair and maintenance of the California Firefighters' Memorial on the grounds of the State Capitol, ceremonies to honor the memory of fallen firefighters and to assist surviving loved ones, and for an informational guide detailing survivor benefits to assist the spouses/RDPs and children of fallen firefighters.

Code 407, Emergency Food for Families Fund – Contributions will be used to help local food banks feed California's hungry. Your contribution will fund the purchase of much-needed food for delivery to food banks, pantries, and soup kitchens throughout the state. The State Department of Social Services will monitor its distribution to ensure the food is given to those most in

Code 408, California Peace Officer Memorial Foundation Fund -Contributions will be used to preserve the memory of California's fallen peace officers and assist the families they left behind. Since statehood, over 1,300 courageous California peace officers have made the ultimate sacrifice while protecting law-abiding citizens. The non-profit charitable organization, California Peace Officers' Memorial Foundation, has accepted the privilege and responsibility of maintaining a memorial for fallen officers on the State Capitol grounds. Each May, the Memorial Foundation conducts a dignified ceremony honoring fallen officers and their surviving families by offering moral support, crisis counseling, and financial support that includes academic scholarships for the children of those officers who have made the supreme sacrifice. On behalf of all of us and the law-abiding citizens of California, thank you for your participation.

Code 410, California Sea Otter Fund – The California Coastal Conservancy and the Department of Fish and Wildlife will each be allocated 50% of the contributions. Contributions allocated to the California Coastal Conservancy will be used for research, science, protection, projects, or programs related to the Federal Sea Otter Recovery Plan or improving the nearshore ocean ecosystem, including, program activities to reduce sea otter mortality. Contributions allocated to the Department of Fish and Wildlife will be used to establish a sea otter fund within the department's index coding system for increased investigation, prevention, and enforcement action.

Code 413, California Cancer Research Fund - Contributions will be used to conduct research relating to the causes, detection, and prevention of cancer and to expand community-based education on cancer, and to provide prevention and awareness activities for communities that are disproportionately at risk or afflicted by cancer.

Code 419, Child Victims of Human Trafficking Fund - Contributions will be used to fund, through grants, eligible community-based organizations that agree to provide services to minors who are victims of human trafficking.

Code 422, School Supplies for Homeless Children Fund - Contributions will be used to provide school supplies and health-related products to homeless children.

Code 423, State Parks Protection Fund/Parks Pass Purchase -Contributions will be used for the protection and preservation of California's state parks and for the cost of a Vehicle Day Use Annual Pass valid at most park units where day use fees are collected. The pass is not valid at off-highway vehicle units, or for camping, oversized vehicle, extra vehicle, per-person, or supplemental fees. If a taxpayer's contribution equals or exceeds \$195 the taxpayer will receive a single Vehicle Day Use Annual Pass. Amounts contributed in excess of the parks pass cost may be deducted as a charitable contribution for the year in which the voluntary contribution is made. Any contribution less than \$195 will be treated as a voluntary contribution and may be deducted as a charitable contribution. For more information go to parks.ca.gov/annualpass/ or email info@parks.ca.gov.

Code 424, Protect Our Coast and Oceans Fund - Contributions will be used to provide grants to community organizations working to protect, restore, and enhance the California coast and ocean. Contributions will support shoreline cleanups, habitat restoration, coastal access improvements, and ocean education programs.

Code 425, Keep Arts in Schools Fund - Contributions will be used by the Arts Council for the allocation of grants to individuals or organizations administering arts programs for children in preschool through 12th grade.

Code 430, State Children's Trust Fund for the Prevention of Child Abuse -Contributions will be used to support child abuse prevention programs with demonstrated success, public education efforts to change adult behaviors and educate parents, innovative research to identify best practices, and the replication of those practices to prevent child abuse and neglect.

Code 431, Prevention of Animal Homelessness and Cruelty Fund -Contributions will be used to provide funding to programs designed to prevent and eliminate animal homelessness and cruelty, research that explores novel approaches to preventing and eliminating pet homelessness and the prevention, investigation, and prosecution of animal cruelty and

Code 432, Revive the Salton Sea Fund – Contributions will be used for the restoration and maintenance of the Salton Sea and to develop a mechanism to provide ongoing public awareness.

Code 433, California Domestic Violence Victims Fund - Contributions will be used for the distribution of funds to active grant recipients under the Comprehensive Statewide Domestic Violence Program within the Office of **Emergency Services.** 

Code 434. Special Olympics Fund - Contributions will be used for disbursement to the Special Olympics Northern California and the Special Olympics Southern California for the purpose of funding activities of the Special Olympics in support of children and adults with intellectual

Code 435, Type 1 Diabetes Research Fund – Contributions will be used for the University of California for distribution of grants to authorized diabetes research organizations.

## THIS PAGE INTENTIONALLY LEFT BLANK

# Visit our website:

ftb.ca.gov

### 2016 California Resident Income Tax Return

_	
	ın
36	W

Fiscal	year filers only: Enter month	of year end: month	year 2017.				
Your first	name	Initial Last name		Suffix	Your SSN or ITIN		
						A	
If joint ta	x return, spouse's/RDP's first name	Initial Last name		Suffix	Spouse's/RDP's SSN or ITIN	⊣ ∏ R	
Additiona	al information (see instructions)				PBA code	$\neg \parallel \ \mid$	
						RP	
Street ac	ddress (number and street) or PO bo	)X		Apt. no/ste. r	no. PMB/private mailbox		
						_	
City (If yo	ou have a foreign address, see instru	uctions)		State	ZIP code	$\neg   \bigsqcup $	
Foreign	acuntus nome		Foreign province/state/sounty		Foreign postal code		
Foreign	country name		Foreign province/state/county		Foreign postal code		
th of	Your DOB (mm/dd/yyyy)		Spouse's	/RDP's DOB (mm/dd/	уууу)		
Date of Birth	•		•				
	If you filed your 2015 tax ret	turn under a different	act name, write the last nam	only from the 2015	tay raturn		
or ne	Taxpayer	uni unuer a umerem i	Spouse/F		tax return.		
Prior Name							
1	I Single	4	Head of household (w	ith qualifying person).	. See instructions.		
<u> </u>	2 Married/RDP filing jointly. See inst. 5 Qualifying widow(er) with dependent child. Enter year spouse/RDP died						
Filing	$\exists$				, ' L		
_0, 3			e's/RDP's SSN or ITIN above	L			
	If your California filing status	s is different from you	r federal filing status, check	the box here			
6	6 If someone can claim you (o	or your spouse/RDP) a	s a dependent, check the bo	x here. See inst	● 6		
	For line 7, line 8, line 9, and li	ine 10: Multiply the am	ount you enter in the box by	the pre-printed dollar	amount for that line. Whole	dollars only	
7	Personal: If you checked box	x 1. 3. or 4 above. ent	er 1 in the box. If you check	ed $\qquad \qquad \qquad                               $			
	box 2 or 5, enter 2, in the box		-	- 1 1	X \$111 = • \$		
8	3 ( ) 1	,	•				
ç	if both are visually impaired,  Senior: If you (or your spous			● 8 🖳	X \$111 = • \$		
	if both are 65 or older, enter			• 9	X \$111 = • \$		
<u>S</u> 10					****		
Exemptions 10	Dependent Territ Name	1	Dependent 2		Dependent 3		
хеш	First Name		•		•		
Ш	Last Name				•		
	SSN						
	Dependent's		• <u></u>		•		
	relationship to you				•		
	Total dependent exemptions			• 10	X \$344 = • \$		
11	<b>Exemption amount:</b> Add line	7 through line 10. Tra	ansfer this amount to line 32	)	• 11 \$		

Your name:		e: Your SSN or ITIN:							
	12	State wages from your Form(s) W-2, box 16							
	13								
	14								
ome	15								
e Inc	16	California adjustments – additions. Enter the amount from Schedule CA (540), line 37, column C ● 16							
Taxable Income	17 18	California adjusted gross income. Combine line 15 and line 16							
	40	If Married/RDP filing separately or the box on line 6 is checked, STOP. See instructions • 18							
	19	Subtract line 18 from line 17. This is your <b>taxable income</b> . If less than zero, enter -0							
	31	Tax. Check the box if from: Tax Table Tax Rate Schedule							
		● FTB 3800 ● FTB 3803							
Гах	32	Exemption credits. Enter the amount from line 11. If your federal AGI is more than \$182,459, see instructions							
F	33	Subtract line 32 from line 31. If less than zero, enter -0							
	34	Tax. See instructions. Check the box if from:  Schedule G-1  FTB 5870A							
	35	Add line 33 and line 34							
	40	Nonrefundable Child and Dependent Care Expenses Credit. See instructions							
ts	43	Enter credit name code ● and amount ● 43 00							
Credits	44	Enter credit name							
cial O	45	To claim more than two credits, see instructions. Attach Schedule P (540)							
Special	46	Nonrefundable renter's credit. See instructions							
	47	Add line 40 through line 46. These are your total credits							
	48	Subtract line 47 from line 35. If less than zero, enter -0							
Xes	61	Alternative minimum tax. Attach Schedule P (540)							
Other Taxes	62	Mental Health Services Tax. See instructions. • 6200							
O t	63	Other taxes and credit recapture. See instructions. • 63							
	64	Add line 48, line 61, line 62, and line 63. This is your total tax							

You	ır nam	ne: Your SSN or ITIN:	
	71	California income tax withheld. See instructions	<b>.</b> 00
ţ	72	2016 CA estimated tax and other payments. See instructions	
ner	73	Withholding (Form 592-B and/or 593). See instructions	
Payments	74	Excess SDI (or VPDI) withheld. See instructions	
	75	Earned Income Tax Credit (EITC)	
	76	Add lines 71 through 75. These are your total payments. See instructions	_ 00
Use	91	Use Tax. See instructions . ● 91	
en.	92	Payments balance. If line 76 is more than line 91, subtract line 91 from line 76	_ 00
ax D	93	Use Tax balance. If line 91 is more than line 76, subtract line 76 from line 91	
Тах/Т	94	Overpaid tax. If line 92 is more than line 64, subtract line 64 from line 92	
Overpaid Tax/Tax Due	95	Amount of line 94 you want applied to your <b>2017</b> estimated tax	
	96	Overpaid tax available this year. Subtract line 95 from line 94	
	97	Tax due. If line 92 is less than line 64, subtract line 92 from line 64	_ 00

## This space reserved for 2D barcode

This space reserved for 2D barcode

V			Valle CON as ITIN.	
Your name:			Your SSN or ITIN:	

	Code Amount	
	California Seniors Special Fund. See instructions	_ 00
	Alzheimer's Disease/Related Disorders Fund	_ 00
	Rare and Endangered Species Preservation Program	_ 00
	California Breast Cancer Research Fund	_ 00
	California Firefighters' Memorial Fund	_ 00
	Emergency Food for Families Fund • 407	_ 00
	California Peace Officer Memorial Foundation Fund 408	
	California Sea Otter Fund	00
SI .	California Cancer Research Fund	_ 00
Contributions	Child Victims of Human Trafficking Fund	
Contr	School Supplies for Homeless Children Fund	
	State Parks Protection Fund/Parks Pass Purchase. • 423	
	Protect Our Coast and Oceans Fund	
	Keep Arts in Schools Fund	
	State Children's Trust Fund for the Prevention of Child Abuse	
	Prevention of Animal Homelessness and Cruelty Fund	
	Revive the Salton Sea Fund	
	California Domestic Violence Victims Fund	
	Special Olympics Fund.         ● 434	_ 00
	Type 1 Diabetes Research Fund	_ 00
	110 Add code 400 through code 435. This is your total contribution ● 110	_ 00

Your nam		e:							Your	SSN or ITIN	: _											
Amount	111	Mail to	0: <b>F</b> <b>F</b>	RANCHI PO BOX 9 SACRAM	ISE TAX   942867 IENTO CA	BOAR A 9420	D			add line 93,						ructio	ons.	Do	not	send (	cash.	. 00
Interest and Penalties	112 Interest, late return penaltic					es, and late payment penalties							1	12					. 00			
eres	113 Underpayment of			ent of est	timated ta	ax. Che	eck the box	•	FTB 580	5 attached	•		FTB 580	)5F atta	ched	• 1	13					00
===	114 Total amount due. See inst				See instr	ructions. Enclose, but <b>do not</b> staple, any payment							114						_ 00			
eposit	Fill ir <b>Hav</b> e	Mail to the in <b>e you v</b>	o: F F S forma rerifie	RANCHI PO BOX 9 SACRAM ation to a ed the ro	ISE TAX I 942840 IENTO CA authorize outing an	BOAR A 9424 direct Id acc	<b>D</b> 10-0001 deposit of <b>ount num</b> b	your refu	und into on	line 112 and  e or two acco	ounts	 . Do	 <b>not</b> attac	● th a void	<b>115</b> ded ch	neck o	-,		osit s	slip. S	ee inst	_ 00 ructions.
Refund and Direct Deposit	Routing number					<ul><li>Type</li><li>Checking</li><li>Savings</li></ul> Account number							• 1 <sup>-</sup>	16	Dir	ect d	eposi	t amou	unt • 00			
Ref	The remaining amount of my ref					● Ty	pe			·	to the	e acc	count sh	own be	low:							
	● R	Routing number				Checking • Account number  Savings							• 1	17	Dir	ect d	eposi •	t amou	ınt • 00			
To le	earn ab	oout yo privac ying so	ur pri	vacy righ	nts, how vequest thi	ve may	use your i	nformationall 800.8 of my kr	on, and the 352.5711. l	a copy of y consequence Jnder penaltie and belief, it is	es for	r not perju , corr	providing ury, I decl	the reclare that	queste t I hav ete.	ed info re exa	orma mine	ed t	his ta	ax retu	ırn, inc	luding
Sign				Your	email add	Iress. E	inter only or	ie email a	ddress.						•	Preferr	red p	ohor	ne nui	mber		
Ho It is	ere unlawful rge a use's/RDP's ature.			Paid preparer's signature (declaration of preparer is based on all information of which preparer has any knowledge)																		
spor				Firm's name (or yours, if self-employed)										● PTIN								
Join	t tax r	eturn? uctions	s)	Firm's address							● FEIN											
				-			another pe gnee's Nar		discuss this	s tax return v	vith u	ıs? S	See instr	uctions		phone	_	es mbe	• [		No	

3105163

Form 540 c1 2016 **Side 5** 

## THIS PAGE INTENTIONALLY LEFT BLANK

# Visit our website:

ftb.ca.gov

## **2016** California Adjustments — Residents

**CA (540)** 

Imp	ortant: Attach this schedule behind Form 540, Side 5 as a supporting Californ	nia so	chedule.								
Name	s(s) as shown on tax return			SSN	or ITI	N					
						_	_				
Par	t I Income Adjustment Schedule		ederal Amoun axable amoun		В	Subtractions See instructions		Additions See instructions			
Sect	ion A – Income	ýc	our federal tax	return)							
7	Wages, salaries, tips, etc. See instructions before making an entry in column B or C $\dots$ 7 $$	_			•		•				
8	Taxable interest (b)8(a)				•		<u>•</u>				
9	Ordinary dividends. See instructions. (b)				<b>O</b>		•				
10	Taxable refunds, credits, offsets of state and local income taxes	$\overline{}$			•						
11	Alimony received						_	<b>O</b>			
12	Business income or (loss)				<u>•</u>		$\overline{}$	•			
13	Capital gain or (loss). See instructions	$\overline{}$			<u>•</u>		<u> </u>				
14	Other gains or (losses)				<b>O</b>		<u> </u>				
15	IRA distributions. See instructions. (a)15(b)				<b>O</b>			•			
16	Pensions and annuities. See instructions. (a)16(b)				<b>O</b>		_	•			
17	Rental real estate, royalties, partnerships, S corporations, trusts, etc $\dots$ 17	_			<u>•</u>		0				
18	Farm income or (loss)	_			0		•				
19	Unemployment compensation				<b>O</b>						
20	Social security benefits (a) •20(b)				(e)						
21	Other income.			1	a <u>●</u> b ●		a				
	a California lottery winnings e NOL from FTB 3805D, 3805Z,					<u> </u>	b				
		<u> </u>	∤		C		C C	<b>)</b>			
	c Federal NOL (Form 1040, line 21) f Other (describe):			)	d 🥑		d				
	d NOL deduction from FTB 3805V				e 🥑		_ e				
					f 🖲	)	f	<u> </u>			
22	<b>Total.</b> Combine line 7 through line 21 in column A. Add line 7 through line 21f in										
	column B and column C. Go to Section B				<b>O</b>		<b>O</b>				
Sect	ion B – Adjustments to Income										
23	Educator expenses	•			•						
24	Certain business expenses of reservists, performing artists, and fee-basis										
	government officials	•			ledow		•				
25	Health savings account deduction	•			lacksquare						
26	Moving expenses	ledow									
27	Deductible part of self-employment tax	•									
28	Self-employed SEP, SIMPLE, and qualified plans	•									
29	Self-employed health insurance deduction	•									
30	Penalty on early withdrawal of savings	•									
31a	Alimony paid. <b>(b)</b> Recipient's: SSN •										
	Last name ● <b>31a</b>						<u> </u>				
32	IRA deduction										
33	Student loan interest deduction						0				
34	Tuition and fees				•						
35	Domestic production activities deduction	<b>O</b>			•						
36	Add line 23 through line 31a and line 32 through line 35 in columns A, B, and C.										
	See instructions	<u> </u>			<u> </u>		0				
07	Total College A Director Control Contr										
37	$\textbf{Total.} \ \ \text{Subtract line 36 from line 22 in columns A, B, and C. See instructions} \ \dots \ \ \textbf{37}$				<b>O</b>						

### Adjustments to Federal Itemized Deductions 38 Enter total of federal Schedule A (Form 1040), line 5 (State Disability Insurance, and state and local income tax, or 40 Other adjustments including California lottery losses. See instructions. Specify 41 42 Is your federal AGI (Form 540, line 13) more than the amount shown below for your filing status? No. Transfer the amount on line 42 to line 43. Yes. Complete the Itemized Deductions Worksheet in the instructions for Schedule CA (540), line 43...... Enter the larger of the amount on line 43 or your standard deduction listed below Married/RDP filing jointly, head of household, or qualifying widow(er) . . . . . \$8,258 Transfer the amount on line 44 to Form 540, line 18

## This space reserved for 2D barcode

### 2016 Instructions for Schedule CA (540)

References in these instructions are to the Internal Revenue Code (IRC) as of January 1, 2015, and the California Revenue and Taxation Code (R&TC).

#### **General Information**

In general, for taxable years beginning on or after January 1, 2015, California law conforms to the Internal Revenue Code (IRC) as of January 1, 2015. However, there are continuing differences between California and federal law. When California conforms to federal tax law changes, we do not always adopt all of the changes made at the federal level. For more information, go to ftb.ca.gov and search for conformity. Additional information can be found in FTB Pub. 1001, Supplemental Guidelines to California Adjustments, and the Business Entity tax booklets.

The instructions provided with California tax forms are a summary of California tax law and are only intended to aid taxpayers in preparing their state income tax returns. We include information that is most useful to the greatest number of taxpayers in the limited space available. It is not possible to include all requirements of the California Revenue and Taxation Code (R&TC) in the instructions. Taxpayers should not consider the instructions as authoritative law.

#### Conformity

For updates regarding federal acts, go to ftb.ca.gov and search for conformity.

Registered Domestic Partners (RDP) - RDPs will compute their limitations based on the combined federal adjusted gross income (AGI) of each spouse's or partner's individual tax return filed with the Internal Revenue Service (IRS).

For column A, line 7 through line 21, and line 23 through line 35, combine your federal amounts from each spouse's or partner's individual federal tax return. For more information on RDPs, get FTB Pub. 737, Tax Information for Registered Domestic Partners.

The combined federal AGI used to compute limitations is different from the recalculated federal AGI used on Form 540. California Resident Income Tax Return, line 13. In situations where RDPs have no RDP adjustments, these amounts may be the same.

Military Personnel - Servicemembers domiciled outside of California, and their spouses/RDPs, may exclude the servicemember's military compensation from gross income when computing the tax rate on nonmilitary income. Requirements for military servicemembers domiciled in California remain unchanged. Military servicemembers domiciled in California must include their military pay in total income. In addition, they must include their military pay as California source income when stationed in California. However, military pay is not California source income when a servicemember is permanently stationed outside of California. Beginning 2009, the federal Military Spouses Residency Relief Act may affect the California income tax filing requirements for spouses of military personnel. For more information, get FTB Pub. 1032, Tax Information for Military Personnel.

Single Member Limited Liability Company (SMLLC) - If you are a single member limited liability company, that is organized or doing business in California, or registered with the California Secretary of State (SOS), you are required to file Form 568, Limited Liability Company Return of Income, pay the annual tax and LLC Fee (if applicable), in addition to filing your tax return. Get the Limited Liability Company Tax Booklet for more information.

#### **Purpose**

Use Schedule CA (540), California Adjustments – Residents, to make adjustments to your federal adjusted gross income and to your federal itemized deductions using California law.

#### **Specific Line Instructions**

#### Part I Income Adjustment Schedule

#### Column A — Federal Amounts

#### Line 7 through Line 21

Enter on line 7 through line 21 the same amounts you entered on your federal Form 1040, U.S. Individual Income Tax Return, line 7 through line 21; Form 1040A, U.S. Individual Income Tax Return, line 7 through line 14b; or Form 1040EZ, Income Tax Return for Single and Joint Filers With No Dependents, line 1, line 2, and line 3.

#### Line 22 - Total

Combine the amounts on line 7 through line 21.

#### Line 23 through Line 30 and Line 32 through Line 35

Enter the same amounts entered on your federal Form 1040, line 23 through line 30 and line 32 through line 35 or Form 1040A, line 16 through line 19.

#### Line 31a and Line 31b

Enter on line 31a the same amount entered on your federal Form 1040, line 31a. Enter on line 31b the social security number (SSN) or individual taxpayer identification number (ITIN) and last name of the person to whom you paid alimony.

#### Line 36

Add line 23 through line 31a and line 32 through line 35. However, if you made any of the adjustments described in the instructions for federal Form 1040, line 36 or if you claimed the foreign housing deduction from federal Form 2555, Foreign Earned Income, or Form 2555-EZ, Foreign Earned Income Exclusion, enter the amount from Form 1040, line 36 on this line.

#### Line 37 - Total

Subtract line 36 from line 22. This amount should match the amount entered on federal Form 1040, line 37.

#### Column B and Column C — Subtractions and Additions

Use these columns to enter subtractions and additions to the federal amounts in column A that are necessary because of differences between California and federal law. Enter all amounts as positive numbers unless instructed otherwise.

You may need one or more of the following FTB publications to complete column B and column C:

- 1001, Supplemental Guidelines to California Adjustments
- 1005, Pension and Annuity Guidelines
- 1031, Guidelines for Determining Resident Status
- 1032, Tax Information for Military Personnel
- 1100, Taxation of Nonresidents and Individuals Who Change Residency

To get forms and publications, go to ftb.ca.gov.

#### Line 7 - Wages, Salaries, Tips, etc.

Generally, you will not make any adjustments on this line. If you did not receive any of the following types of income, make no entry on this line in either column B or column C.

Active duty military pay. Special rules apply to active duty military taxpayers. Get FTB Pub. 1032 for more information.

Sick pay received under the Federal Insurance Contributions Act and Railroad Retirement Act. California excludes this item from income. Enter in column B the amount of these benefits included in the amount in column A.

Ridesharing fringe benefit differences. Under federal law, qualified transportation benefits are excluded from gross income. Under the R&TC, there are no monthly limits for the exclusion of these benefits and California's definitions are more expansive. Enter the amount of ridesharing benefits received and included in federal income on line 7, column B.

**Exclusion for compensation from exercising a California Qualified Stock** Option (CQSO). To claim this exclusion:

- Your earned income is \$40,000 or less from the corporation granting the CQSO.
- The market value of the options granted to you must be less than \$100,000.
- The total number of shares must be 1,000 or less.
- The corporation issuing the stock must designate that the stock issued is a CQSO at the time the option is granted.

If you included an amount qualifying for this exclusion in federal income, enter that amount in column B.

Employer health savings account (HSA) contribution. Enter the amount of any employer HSA contribution from federal Form W-2, box 12, code W on line 7, column C.

**Income exclusion for In-Home Supportive Services (IHSS) supplementary payments.** If you are an IHSS provider who received IHSS supplementary payments that were included in federal wages, enter the IHSS supplementary payments on line 7, column B. IHSS providers only receive a supplementary payment if they paid a sales tax on the IHSS services they provide. The supplementary payment is equal to the sales tax paid plus any increase in the federal payroll withholding paid due to the supplementary payment.

Native American Income. California does not tax income earned by tribal members who live in Indian country affiliated with their tribe and receive earnings from the same tribal source of which they are members. Military compensation is considered income from tribal sources. Enter in column B the earnings included in federal income that are exempt for California. Attach form FTB 3504 to the Form 540. For more information, get form FTB 3504, Enrolled Tribal Member Certification.

#### Line 8 - Taxable Interest

If you did not receive any of the kinds of income listed below, make no entry on this line in either column B or column C.

Enter in column B the interest you received from:

- U.S. savings bonds (except for interest from series EE U.S. savings bonds issued after 1989 that qualified for the Education Savings Bond Program exclusion).
- · U.S. Treasury bills, notes, and bonds.
- · Any other bonds or obligations of the United States and its territories.
- Interest from Ottoman Turkish Empire Settlement Payments.
- Interest income from children under age 19 or students under age 24 included on the child's federal tax return and reported on the California tax return by the parent. For more information, get form FTB 3803, Parents' Election to Report Child's Interest and Dividends

Certain mutual funds pay "exempt-interest dividends." If the mutual fund has at least 50% of its assets invested in tax-exempt U.S. obligations and/or in California or its municipal obligations, that amount of dividend is exempt from California tax. The proportion of dividends that are tax-exempt will be shown on your annual statement or statement issued with Form 1099-DIV, Dividends and Distributions.

Enter in column C the interest you identified as tax-exempt interest on your federal Form 1040 (or Form 1040A), line 8b, and which you received from:

- The federally exempt interest dividends from other states, or their municipal obligations and/or from mutual funds that do not meet the 50% rule above.
- · Non-California state bonds.
- Non-California municipal bonds issued by a county, city, town, or other local government unit.
- Obligations of the District of Columbia issued after December 27, 1973.
- Non-California bonds if the interest was passed through to you from S corporations, trusts, partnerships, or Limited Liability Companies (LLCs)
- Interest or other earnings earned from a Health Savings Account (HSA) are not treated as taxed deferred. Interest or earnings in a HSA are taxable in the year earned.
- Interest on any bond or other obligation issued by the Government of American Samoa.
- Interest income from children under age 19 or students under age 24 included on the parent's federal tax return and reported on the California tax return by the child.

Make no entries in either column B or column C for interest you earned on Federal National Mortgage Association (Fannie Mae) Bonds, Government National Mortgage Association (Ginnie Mae) Bonds, and Federal Home Loan Mortgage Corporations (FHLMC) securities, or grants paid to low income individuals.

Get FTB Pub. 1001 if you received interest income from the items listed above passed through to you from S corporations, trusts, estates, partnerships, or LLCs.

#### Line 9 - Ordinary Dividends

Generally, no difference exists between the amount of dividends reported in column A and the amount reported using California law. However, California taxes dividends derived from other states and their municipal obligations.

Add dividends received from the following and enter in column B:

Dividend income from children under age 19 or students under age 24 included on the parent's or child's federal tax return and reported on the California tax return by the opposite taxpayer. For more information, get form FTB 3803.

Add dividends received from the following and enter in column C:

- Controlled foreign corporation (CFC) dividends in the year distributed.
- Regulated investment company (RIC) capital gains in the year distributed.
- Distributions of pre-1987 earnings from an S corporation.
- Dividend income from children under age 19 or students under age 24
   excluded on the parent's or child's federal tax return and reported on the
   California tax return by the opposite taxpayer. For more information, get
   form FTB 3803.

Get FTB Pub. 1001 if you received dividends from:

- Non-cash patronage dividends from farmers' cooperatives or mutual associations.
- A CFC.
- Distributions of pre-1987 earnings from S corporations.
- · Undistributed capital gains for RIC shareholders.

### Line 10 – Taxable Refunds, Credits, or Offsets of State and Local Income Taxes

California does not tax the state income tax refund. Enter in column B the amount of state tax refund entered in column A.

#### Line 11 - Alimony Received

If you are a nonresident alien and received alimony not included in your federal income, enter the alimony on this line in column C. Otherwise, make no entry on this line.

#### Line 12 - Business Income or (Loss)

Adjustments to federal business income or loss you reported in column A generally are necessary because of the difference between California and federal law relating to depreciation methods, special credits, and accelerated write-offs. As a result, the recovery period or basis used to figure California depreciation may be different from the amount used for federal purposes.

Adjustments are figured on form FTB 3885A, Depreciation and Amortization Adjustments, and are most commonly necessary because of the following:

- Before January 1, 1987, California did not allow depreciation under the federal accelerated cost recovery system. Continue to figure California depreciation for those assets in the same manner as prior years.
- On or after January 1, 1987, California provides special credits and accelerated write-offs that affect the California basis of qualifying assets. Refer to the bulleted list below.

Use form FTB 3801, Passive Activity Loss Limitations, to figure the total adjustment for line 12 if you have:

- One or more passive activities that produce a loss.
- One or more passive activities that produce a loss and any nonpassive activity reported on federal Schedule C (Form 1040), Profit or Loss From Business.

Use form FTB 3885A to figure the total adjustment for line 12 if you have:

- Only nonpassive activities which produce either gains or losses (or combination of gains and losses).
- · Passive activities that produce gains.

**Penalty Assessed by Professional Sports League** – For taxable years beginning on or after January 1, 2014, California does not allow a business expense deduction for any fine or penalty paid or incurred by an owner of a professional sports franchise assessed or imposed by the professional sports league that includes that franchise. If the fine or penalty was deducted for federal purposes, enter this amount in column C.

Cancellation of Debt Income (CODI). California did not conform to the federal election under IRC Section 108(i) to defer the recognition of CODI in connection with the reacquisition of an applicable debt instrument after December 31, 2008, and before January 1, 2011. The deferral period is five taxable years for CODI generated in 2009, or four taxable years for CODI generated in 2010.

For federal tax purposes, at the end of the deferral period the income is reported ratably over the next five years (taxable years beginning on or after January 1, 2014 and before January 1, 2019). If for California purposes, the CODI had been included in income during previous taxable years and you recognized the CODI for federal tax purposes in the current year, enter the federal CODI amount on line 12, column B.

Get FTB Pub. 1001 for more information about:

#### Income related to:

- Business, trade, or profession carried on within California that is an integral part of a unitary business carried on both within and outside California.
- Pro-rata share of income received from a CFC by a U.S. shareholder.

#### Basis adjustments related to:

- · Property acquired prior to becoming a California resident.
- Sales or use tax credit for property used in a former EZ, Local Agency Military Base Recovery Area (LAMBRA), Targeted Tax Area (TTA), or LARZ.
- Reduced recovery periods for fruit-bearing grapevines replaced in a California vineyard on or after January 1, 1992, as a result of phylloxera infestation; or on or after January 1, 1997, as a result of Pierce's disease.
- · Expenditures for tertiary injectants.
- Property placed in service on an Indian reservation after January 1, 1994, and before January 1, 2014.
- · Amortization of pollution control facilities.
- Discharge of real property business indebtedness.
- Vehicles used in an employer-sponsored ridesharing program.
- An enhanced oil recovery system.
- Joint Strike Fighter property costs.
- The cost of making a business accessible to disabled individuals.
- Property for which you received an energy conservation subsidy from a public utility on or after January 1, 1995, and before January 1, 1997.
- Research and experimental expenditures.
- Reduction of capitalized costs attributable to the Work Opportunity Credit.

#### **Business deductions related to:**

- Wages paid in a former EZ, LAMBRA, Manufacturing Enhancement Area (MEA), or TTA.
- Čertain employer costs for employees who are also enrolled members of Indian tribes.
- Abandonment or tax recoupment fees for open-space easements and timberland preserves.
- Research expense.
- Employer wage expense for the Work Opportunity Credit.
- Pro-rata share of deductions received from a CFC by a U.S. shareholder.
- Interest paid on indebtedness in connection with company-owned life insurance policies.
- Premiums paid on life insurance policies, annuities, or endowment contracts issued after June 8, 1997, where the owner of the business is directly or indirectly a policy beneficiary.
- Commercial Revitalization Deductions for Renewal Communities.
- Small Employer Health Insurance Credit

#### Line 13 - Capital Gain or (Loss)

Generally, no adjustments are made on this line. California taxes long and short term capital gains as regular income. No special rate for long term capital gains exists. However, the California basis of the assets listed below may be different from the federal basis due to differences between California and federal laws. If there are differences, use Schedule D (540), California Capital Gain or Loss Adjustment, to calculate the amount to enter on line 13.

- Gain on sale of qualified small business stock under IRC Section 1045 and IRC Section 1202.
- Basis amounts resulting from differences between California and federal law in prior years.
- · Gain or loss on stock and bond transactions.
- Installment sale gain reported on form FTB 3805E, Installment Sale Income
- Gain on the sale of personal residence where depreciation was allowable.
- Pass-through gain or loss from partnerships, fiduciaries, S corporations, or LLCs.
- Capital loss carryover from your 2015 California Schedule D (540).
- Capital gain from children under age 19 or students under age 24 included on the parent's or child's federal tax return and reported on the California tax return by the opposite taxpayer. For more information, get form FTB 3803.

Get FTB Pub. 1001 for more information about:

- Disposition of S corporation stock acquired before 1987.
- Capital gain exclusion for sale of principal residence by a surviving spouse.
- Gain on sale or disposition of qualified assisted housing development to low-income residents or to specified entities maintaining housing for low-income residents.
- Undistributed capital gain for RIC shareholders.
- Gain or loss on the sale of property inherited before January 1, 1987.
- · Capital loss carrybacks.

#### Line 14 - Other Gains or (Losses)

Generally, no adjustments are made on this line. However, the California basis of your other assets may differ from your federal basis due to differences between California and federal law. Therefore, you may have to adjust the amount of other gains or losses. Get Schedule D-1, Sales of Business Property.

#### Line 15 - IRA Distributions

Generally, no adjustments are made on this line. However, there may be significant differences in the taxable amount of a distribution (including a distribution from conversion of a traditional IRA to a Roth IRA), depending on when you made your contributions to the IRA. Differences also occur if your California IRA deductions were different from your federal deductions because of differences between California and federal self-employment income

If the taxable amount using California law is:

- Less than the amount taxable under federal law, enter the difference in column B.
- More than the amount taxable under federal law, enter the difference in column C.

Get FTB Pub. 1005 for more information and worksheets for figuring the adjustment to enter on line 15, if any.

If you have an IRA basis and were a nonresident in prior years, you may need to restate your California IRA basis. Get FTB Pub. 1100 for more information.

Coverdell Education Savings Account (ESA) formerly known as Education (ED) IRA – If column A includes a taxable distribution from an ED IRA, you may owe additional tax on that amount. Get form FTB 3805P, Additional Taxes on Qualified Plans (Including IRAs) and Other Tax-Favored Accounts. Report the difference between the federal taxable amount and the California taxable amount in column B or column C.

#### Line 16 - Pensions and Annuities

Generally, no adjustments are made on this line. However, if you received Tier 2 railroad retirement benefits or partially taxable distributions from a pension plan, you may need to make the following adjustments.

If you received a federal Form RRB-1099-R, Annuities or Pensions by the Railroad Retirement Board, for railroad retirement benefits and included all or part of these benefits in taxable income in column A, enter the taxable benefit amount in column B.

If you began receiving a retirement annuity between July 1, 1986, and January 1, 1987, and elected to use the three-year rule for California purposes and the annuity rules for federal purposes, enter in column C the amount of the annuity payments you excluded for federal purposes.

You may have to pay an additional tax if you received a taxable distribution from a qualified retirement plan before reaching age 59½ and the distribution was not rolled over into another qualified plan. See Form 540, line 63 instructions; or form FTB 3805P.

## Line 17 – Rental Real Estate, Royalties, Partnerships, S Corporations, Trusts, etc.

Adjustments to federal income or loss you reported in column A generally are necessary because of the difference between California and federal law relating to depreciation methods, special credits, and accelerated write-offs. As a result, the recovery period or basis used to figure California depreciation may be different from the recovery period or amount used for federal. For more information, see the instructions for column B and column C, line 12.

California law does not conform to federal law for material participation in rental real estate activities. Beginning in 1994, and for federal purposes only, rental real estate activities conducted by persons in real property business are not automatically treated as passive activities. Get form FTB 3801 for more information.

Use form FTB 3801 to figure the total adjustment for line 17 if you have:

- One or more passive activities that produce a loss.
- One or more passive activities that produce a loss and any nonpassive activity reported on federal Schedule E (Form 1040), Supplemental Income and Loss.

Use form FTB 3885A to figure the total adjustment for line 17 if you have:

- Only nonpassive activities which produce either gains or losses (or combination of gains and losses).
- Passive activities that produce gains.

LLCs that are classified as partnerships for California purposes and limited liability partnerships (LLPs) are subject to the same rules as other partnerships. LLCs report distributive items to members on Schedule K-1 (568), Member's Share of Income, Deductions, Credits, etc. LLPs report to partners on Schedule K-1 (565), Partner's Share of Income, Deductions, Credits, etc.

Get FTB Pub. 1001 for more information about accumulation distributions to beneficiaries for which the trust was not required to pay California tax because the beneficiary's interest was contingent.

#### Line 18 - Farm Income or (Loss)

Adjustments to federal income or loss you report in column A generally are necessary because of the difference between California and federal law relating to depreciation methods, special credits, and accelerated write-offs. As a result, the recovery period or basis you use to figure California depreciation may be different from the amount used for federal purposes, and you may need to make an adjustment to your farm income or loss. For more information, see the instructions for column B and column C, line 12.

Use form FTB 3801 to figure the total adjustment for line 18 if you have:

- · One or more passive activities that produce a loss.
- One or more passive activities that produce a loss and any nonpassive activity reported on federal Schedule F (Form 1040), Profit or Loss From Farming.

Use form FTB 3885A to figure the total adjustment for line 18 if you have:

- Only nonpassive activities which produce either gains or losses (or combination of gains and losses).
- Passive activities that produce gains.

### Line 19 – Unemployment Compensation

California excludes unemployment compensation from taxable income. Enter on line 19, column B the amount of unemployment compensation shown in column A.

Paid Family Leave Insurance (PFL) benefits, also known as Family Temporary Disability Insurance. Payments received from the PFL Program are reported on Form 1099-G, Certain Government Payments. Enter on line 19, column B the amount of PFL payments shown in column A. For more information, get FTB Pub. 1001.

#### Line 20 - Social Security Benefits

California excludes U.S. social security benefits or equivalent Tier 1 railroad retirement benefits from taxable income. Enter in column B the amount of taxable U.S. social security benefits or equivalent Tier 1 railroad retirement benefits shown in column A, line 20(b).

#### Line 21 - Other Income

a. California Lottery Winnings. California excludes California lottery winnings from taxable income. Enter in column B the amount of California lottery winnings included in the federal amount on line 21 in column A.

Make no adjustment for lottery winnings from other states. They are taxable by California. California and federal laws allow gambling losses only to the extent of reported gambling income. If you reduced gambling income for California lottery income, you may need to reduce the losses included in the federal itemized deductions on line 38. Enter these losses on line 41 as a negative number.

b. Disaster Loss Deduction. If you have a California disaster loss carryover deduction and there is income in the current taxable year, enter the total amount from your 2015 form FTB 3805V, Net Operating Loss (NOL) Computation and NOL and Disaster Loss Limitations – Individuals, Estates, and Trusts, Part III, line 6, as a positive number in column B.

- **NOL Attributable to a Qualified Disaster** If you deduct a 2016 disaster loss in the 2016 taxable year that results in an NOL, then the NOL must be carried back or elected to be carried forward. Get FTB 3805V for more information.
- c. Federal NOL from Form 1040, line 21. If the amount on line 21 in column A includes a federal NOL, enter the amount of the federal NOL as a positive number in column C. Get form FTB 3805V, to figure the allowable California NOL.
- d. NOL Carryover from Form FTB 3805V, Part III, line 5. The allowable NOL carryover under California law is different from the allowable NOL carryover under federal law. If you have a California NOL carryover from your 2015 form FTB 3805V, enter it as a positive number in column B.
- e. NOL from Forms FTB 3805D, FTB 3805Z, FTB 3806, FTB 3807, or FTB 3809. Enter in column B the total NOL figured on the following forms.
- FTB 3805D, Net Operating Loss (NOL) Carryover Computation and Limitation – Pierce's Disease, line 7, column C
- FTB 3805Z, Enterprise Zone Deduction and Credit Summary, line 3b
- FTB 3806, Los Angeles Revitalization Zone Net Operating Loss (NOL) Carryover, line 2b
- FTB 3807, Local Agency Military Base Recovery Area Deduction and Credit Summary, line 3b
- FTB 3809, Targeted Tax Area Deduction and Credit Summary, line 3b

#### f. Other (describe).

Identify the type of income reported in the space provided. If there is more than one item to report on line 21f, attach a statement that lists each item and enter the total of all individual items in column B or column C as instructed below

**Olympic Medals and Prize Money.** If you excluded the value of any award, medal, or prize money on your federal Form 1040, enter the excluded amount on line 21f, column C. For more information, get FTB Pub. 1001.

Native American Income. California does not tax reservation sourced income earned or received from the same Indian country in which you live and are an enrolled member. For more information, see form FTB 3504, Enrolled Tribal Member Certification. Enter in column B the income included in federal income that is exempt for California and write "FTB 3504" on line 21f. Attach form FTB 3504 to the Form 540.

Parents' Election to Report Child's Interest and Dividends. California conforms to federal law for elections made by parents reporting their child's interest and dividends. Parents may elect to report their child's income on their California income tax return by completing form FTB 3803. If you make this election, the child will not have to file a tax return. You may report your child's income on your California income tax return even if you do not do so on your federal income tax return.

If the amount of your child's income you are reporting on your California income tax return is different than the amount you reported on your federal income tax return, enter the difference on line 21f, column B or column C and write "FTB 3803" on line 21f. Get form FTB 3803 for more information.

**Reward from a crime hotline.** Enter in column B the amount of a reward authorized by a government agency received from a crime hotline established by a government agency or nonprofit organization that is included in the amount on line 21, column A.

You may not make this adjustment if you are an employee of the hotline or someone who sponsors rewards for the hotline.

**Federal foreign earned income or housing exclusion.** Enter in column C the amount deducted from federal income on Form 1040, line 21.

**Beverage container recycling income.** Enter in column B the amount of recycling income included in the amount on line 21 in column A.

Rebates or vouchers from a local water agency, energy agency, or energy supplier. California law allows an income exclusion for rebates or vouchers from a local water agency, energy agency, or energy supplier for the purchase and installation of water conservation appliances and devices. Enter in column B the amount of this type of income included in the amount on line 21, column A.

**Financial Incentive for Turf Removal** – California law allows an income exclusion for rebates, vouchers or other financial incentive issued by a local water agency or supplier in a turf removal water conservation program. Enter in column B the amount of this type of income included in the amount on line 21, column A.

Financial Incentive for Seismic Improvement – For taxable years beginning on or after July 1, 2015, California law allows an income exclusion for loan forgiveness, grant, credit, rebate, voucher, or other financial incentive issued by the California Residential Mitigation Program or California Earthquake Authority to assist a residential property owner or occupant with expenses paid, or obligation incurred for earthquake loss mitigation. Enter in column B the amount of this type of income included in the amount on line 21, column A.

Original issue discount (OID) for debt instruments issued in 1985 and **1986.** In the year of sale or other disposition, you must recognize the difference between the amount reported on your federal tax return and the amount reported for California purposes. Issuers: Enter the difference between the federal deductible amount and the California deductible amount on line 21f in column B. Holders: Enter the difference between the amount included in federal gross income and the amount included for California purposes on line 21f, column C.

Foreign income of nonresident aliens. Adjust federal income to reflect worldwide income computed under California law. Enter losses from foreign sources in column B. Enter foreign source income in column C.

Cost-share payments received by forest landowners. Enter in column B the cost-share payments received from the Department of Forestry and Fire Protection under the California Forest Improvement Act of 1978 or from the United States Department of Agriculture, Forest Service, under the Forest Stewardship Program and the Stewardship Incentives Program, pursuant to the Cooperative Forestry Assistance Act.

Foreign income. If you excluded income exempted by U.S. tax treaties on your federal Form 1040 (unless specifically exempt for state purposes), enter the excluded amount in column C. If you claimed foreign earned income or housing cost exclusion on your federal Form 1040 (under IRC Section 911), see the instructions for line 21.

**Compensation for false imprisonment.** California excludes compensation for false imprisonment from income. Enter the amount of compensation on line 21f, column B.

**Coverdell ESA distributions.** If you received a distribution from a Coverdell ESA, report the difference between the federal taxable amount and the California taxable amount in column B or column C.

**Grants paid to low-income individuals.** California excludes grants paid to low-income individuals to construct or retrofit buildings to make them more energy efficient. Federal has no similar exclusion. Enter on line 21f, column B the amount of this type of income.

Health savings account (HSA) distributions for unqualified medical **expense.** Distributions from an HSA not used for qualified medical expenses. and included in federal income, are not taxable for California purposes. Enter the distribution not used for qualified medical expenses on line 21f, column B.

California National Guard Surviving Spouse & Children Relief Act of 2004. Death benefits received from the State of California by a surviving spouse/ RDP or member-designated beneficiary of certain military personnel killed in the performance of duty is excluded from gross income. Military personnel include the California National Guard, State Military Reserve, or the Naval Militia. If you reported a death benefit on line 21, column A, enter the death benefit amount in column B.

Ottoman Turkish Empire settlement payments. If you received settlement payments as a person persecuted by the regime that was in control of the Ottoman Turkish Empire from 1915 until 1923 your gross income does not include those excludable settlement payments, or interest, received by you, your heirs, or your estate for payments received on or after January 1, 2005. If you reported settlement payments on line 21, column A, enter the amount of settlement payments in column B.

Mortgage forgiveness debt relief. California law does not conform to federal law regarding the discharge of indebtedness from the disposition of your principal residence occurring on or after January 1, 2014. Enter the amount of discharge on line 21f, column C.

#### Line 22 - Total

Add line 7 through line 21f in column B and column C. Enter the totals on line 22

Line 23 through Line 31a and Line 32 through Line 35 - California law is the same as federal law with the exception of the following:

- Line 23 (Educator Expenses) California does not conform to federal law regarding educator expenses. Enter the amount from column A, line 23 to column B, line 23.
- Line 24 (Certain Business Expense of Reservists, Performing Artists, and Fee Basis Government Officials) – If claiming a depreciation deduction as an unreimbursed employee business expense on federal Form 2106, Employee Business Expenses, or Form 2106-EZ, Unreimbursed Employee Business Expenses, you may have an adjustment in column B or column C. For more information, get FTB Pub. 1001.
- Line 25 (Health Savings Account (HSA) Deduction) Federal law allows a deduction for contributions to an HSA account. California does not conform to this provision. Transfer the amount from column A. line 25, to column B, line 25.
- · Line 31a (Alimony Paid) Enter the SSN or ITIN and last name of the person to whom you paid alimony.
  - If you are a nonresident alien and did not deduct alimony on your federal tax return, enter the amount you paid in column C.
- Line 32 (IRA Deduction) If you are an active duty military servicemember domiciled outside of California, you may have an adjustment. See line 36.
- Line 33 (Student Loan Interest Deduction) California conforms to federal law regarding student loan interest deduction except for a spouse/RDP of a non-California domiciled military taxpayer residing in a community property state. Use the Student Loan Interest Deduction Worksheet to compute the amount to enter on line 33. For more information, get FTB Pub. 1032.

Stu	ident Loan Interest Deduction Worksheet
1	Enter the total amount from Schedule CA (540),
	line 33, column A. If the amount on line 1 is zero,
	STOP. You are not allowed a deduction for California <b>1</b>
2	Enter the total interest you paid in 2016
	on qualified student loans but not more than \$2,500 here <b>2</b>
3	From Form 1040, add line 33
	(student loan interest deduction) to
	line 37 (AGI). Enter the result here 3
4	Enter the total military income
	included in federal adjusted gross
_	income (get FTB Pub. 1032)
	Subtract line 4 from line 3 <b>5</b>
6	Enter the amount shown below for
	your filing status.
	• Single, head of household, or
	<ul> <li>qualifying widow(er) - \$60,000</li> <li>Married/RDP filing jointly - \$120,000</li> <li>6</li> </ul>
7	Is the amount on line 5 more than the
•	amount on line 6?
	□ <b>No.</b> Skip lines 7 and 8, enter -0- on
	line 9, and go to line 10.
	☐ <b>Yes.</b> Subtract line 6 from line 5 <b>7</b>
8	Divide line 7 by \$15,000 (\$30,000 if married/RDP filing
	jointly). Enter the result as a decimal (rounded to at least
	three places). If the result is 1.000 or more, enter 1.000 $\cdot$ .8 $_{-}$ . $_{-}$
	Multiply line 2 by line 8
10	Student loan interest deduction. Subtract line 9
	from line 2 <b>10</b>
11	Student loan interest adjustment. If line 1 is less than
	line 10, enter the difference here and
	on Schedule CA (540), line 33, column C <b>11</b>

- Line 34 (Tuition and Fees) California does not conform to federal law regarding the tuition and fees deduction. Enter the amount from column A, line 34 to column B. line 34.
- Line 35 (Domestic Production Activities Deduction) California does not conform to the federal law regarding the domestic production activities deduction. Enter the amount from column A. line 35, to column B. line 35.

Line 36 - Add line 23 through line 31a and line 32 through line 35 in column B and column C.

If you claimed the foreign housing deduction, include that amount in the total you enter in column B. line 36. Enter the amount and "Form 2555" or "Form 2555-EZ" on the dotted line next to line 36.

If you are active duty military and not domiciled in California and your IRA deduction was limited because of a federal AGI limitation, recalculate your deduction excluding your active duty military pay. If the recalculated amount is larger than the amount on line 32, column A, enter the difference between the two amounts in column C, line 36. Enter the amount and "MPA Adjustment" on the dotted line next to line 36.

#### Line 37 - Total

Subtract line 36 from line 22 in column B and column C.

Also, transfer the amount from:

• Line 37, column B to Form 540, line 14

If column B is a negative number, transfer the amount as a positive number to Form 540, line 16.

• Line 37, column C to Form 540, line 16

If column C is a negative number, transfer the amount as a positive number to Form 540, line 14.

## Part II Adjustments to Federal Itemized Deductions

#### Line 38 - Federal Itemized Deductions

Enter the total amount of itemized deductions from your federal Schedule A (Form 1040), Itemized Deductions, lines 4, 9, 15, 19, 20, 27, and 28.

**Important:** If you did not itemize deductions on your federal tax return but will itemize deductions on your California tax return, first complete and attach federal Schedule A (Form 1040). Then complete Schedule CA (540), Part II, line 38 through line 44.

**Line 39 – State, Local, and Foreign Income Taxes; General Sales Tax**Add the following amounts from federal Schedule A (Form 1040) and enter on line 39:

- Line 5, state and local income tax (including limited partnership tax and income or franchise tax paid by corporations) and State Disability Insurance (SDI) or state and local general sales tax.
- Line 8, foreign income taxes.

#### Line 41 - Other Adjustments

**Medical and Dental Expense Deduction** – For federal purposes, a deduction is allowed for unreimbursed allowable medical and dental expenses that exceeds 10% of federal AGI. California allows a deduction for medical and dental expenses that exceed 7.5% of federal AGI. To determine the amount of the itemized deduction adjustment:

- Calculate the medical and dental expense deduction for California.
- Calculate the medical and dental expense deduction for federal.
- Subtract the federal amount from the California amount. Enter the amount on line 41, as a positive number.

College Access Tax Credit – If you deducted a charitable contribution amount for the College Access Tax Credit Fund on your federal Schedule A (Form 1040) and are claiming the College Access Tax Credit on your Form 540, enter the amount used to calculate the College Access Tax Credit on line 41 as a negative number.

**Adoption-Related Expenses** – If you deducted adoption-related expenses on your federal Schedule A (Form 1040) and are claiming the adoption cost credit for the same amounts on your Form 540, enter the amount of the adoption cost credit claimed as a negative number on line 41.

Mortgage Interest Credit – If you reduced your federal mortgage interest deduction by the amount of your mortgage interest credit (from federal Form 8396, Mortgage Interest Credit), increase your California itemized deductions by the same amount. Enter the amount of your federal mortgage interest credit as a positive number on line 41.

**Nontaxable Income Expenses** – If, on federal Schedule A (Form 1040), you claim expenses related to producing income taxed under federal law but not taxed by California, enter the amount as a negative number on line 41.

You may claim expenses related to producing income taxed by California law but not taxed under federal law by entering the amount as a positive number on line 41.

**Employee Business Expense** – If you completed federal Form 2106 or Form 2106-EZ, prepare a second set of forms reflecting your employee business expense using California amounts (i.e., following California law). Generally, California law conforms with federal law and no adjustment is needed. However, differences occur when:

- Assets (requiring depreciation) were placed in service before January 1, 1987. Figure the depreciation based on California law.
- Federal employees who were on temporary duty status. California does
  not conform to the federal provision that expanded temporary duties to
  include prosecution duties, in addition to investigative duties. Therefore,
  travel expenses paid or incurred in connection with temporary duty
  status (exceeding one year), involving the prosecution (or support of the
  prosecution) of a federal crime, should not be included in the California
  amount

Compare federal Form 2106, line 10 or Form 2106-EZ, line 6 and the form completed using California amounts. If the federal amount is larger, enter the difference as a negative number on line 41. If the California amount is larger, enter the difference as a positive number on line 41.

**Investment Interest Expense** – Your California deduction for investment interest expense may be different from your federal deduction. Use form FTB 3526, Investment Interest Expense Deduction, to figure the amount to enter on line 41.

**Gambling Losses** – California lottery losses are not deductible for California. Enter the amount of California lottery losses shown on federal Schedule A (Form 1040) as a negative number on line 41.

Federal Estate Tax – Federal estate tax paid on income in respect of a decedent is not deductible for California. Enter the amount of federal estate tax shown on federal Schedule A (Form 1040) as a negative number on line 41

**Generation Skipping Transfer Tax** – Tax paid on generation skipping transfers is not deductible under California law. Enter the amount of expenses shown on federal Schedule A (Form 1040) as a negative number on line 41.

State Legislator's Travel Expenses – Under California law, deductible travel expenses for state legislators include only those incurred while away from their place of residence overnight. Figure the difference between the amount allowed using federal law and the amount allowed using California law. Enter the difference as a negative number on line 41.

**Qualified Charitable Contributions** – Your California deduction may be different from your federal deduction. California limits the amount of your deduction to 50% of your federal adjusted gross income. Figure the difference between the amount allowed using federal law and the amount allowed using California law. Enter the difference as a negative number on line 41.

**Charitable Contribution Carryover Deduction** – If deducting a prior year charitable contribution carryover, and the California carryover is larger than the federal carryover, enter the additional amount as a positive number on line 41.

**Health Savings Account (HSA) Distributions** – If you received a tax-free HSA distribution for qualified medical expenses, enter the qualified expenses paid that exceed 7.5% of federal AGI as an adjustment to itemized deductions. To determine the amount of the itemized deduction adjustment:

- · Calculate the medical expense deduction for California.
- · Calculate the medical expense deduction for federal.
- Subtract the federal amount from the California amount. Enter the amount on line 41, as a positive amount.

Carryover Deduction of Appreciated Stock Contributed to a Private Foundation prior to January 1, 2002 – If deducting a charitable contribution carryover of appreciated stock donated to a private operating foundation prior to January 1, 2002, and the fair market value allowed for federal purposes is larger than the basis allowed for California purposes, enter the difference as a negative number on line 41.

Interest on Loans from Utility Companies – Taxpayers are allowed a tax deduction for interest paid or incurred on a public utility company financed loan that is used to purchase and install energy efficient equipment or products, including zone-heating products for a qualified residence located in California. Federal law has no equivalent deduction. Enter the amount as a positive number on line 41.

Private Mortgage Insurance (PMI) – If you took the deduction on federal Schedule A (Form 1040), line 13, then subtract the same amount on line 41.

Claim of Right - If you had to repay an amount that you included in your income in an earlier year, because at the time you thought you had an unrestricted right to it, you may be able to deduct the amount repaid from your income for the year in which you repaid it. Or, if the amount you repaid is more than \$3,000, you may take a credit against your tax for the year in which you repaid it, whichever results in the least tax.

If the amount repaid was not taxed by California, then no deduction or credit is allowed.

If you claimed a credit for the repayment on your federal tax return and are deducting the repayment for California, enter the allowable deduction as a positive amount on Schedule CA (540), line 41. Deductions of \$3,000 or less are subject to the 2% federal AGI limit.

If you deducted the repayment on your federal tax return and are taking a credit for California, enter the amount of the federal deduction as a negative amount on Schedule CA (540), line 41. To help you determine whether to take a credit or deduction, see the Repayment section of federal Publication 525, Taxable and Nontaxable Income. Remember to use the California tax rate in your computations. If you choose to take the credit instead of the deduction for California, add the credit amount on line 76, the total payment line, of the Form 540. To the left of the total, write "IRC 1341" and the amount of the credit.

#### Line 43 – California Itemized Deductions

Is the amount on Form 540, line 13 more than the amount shown below for your filing status?

Single or married/RDP filing separately	\$182,459
Head of household	\$273,692
Married/RDP filing jointly or qualifying widow(er)	\$364.923

Transfer the amount from line 42 to line 43. Do not complete the

**YES** Complete the Itemized Deductions Worksheet below.

#### Note:

- . If married or an RDP and filing a separate tax return, you and your spouse/RDP must either both itemize your deductions (even if the itemized deductions of one spouse/RDP are less than the standard deduction) or both take the standard deduction.
- Also, if someone else can claim you as a dependent, claim the greater of the standard deduction or your itemized deductions. See the instructions for "California Standard Deduction Worksheet for Dependents" within the Form 540 Personal Income Tax Booklet to figure your standard deduction.

	Itemized Deductions Worksheet
	Amount from Schedule CA (540), line 42 1
2.	Using California amounts, add the amounts on federal Schedule A (Form 1040), line 4, line 14, and line 20
	plus any gambling losses included on line 28
3.	Subtract line 2 from line 1
	If zero, STOP. Enter the amount from line 1 on Schedule CA (540), line 43.
4.	Multiply line 3 by 80% (.80) 4
5.	Amount from Form 540, line 13 5
6.	Enter the amount shown above for your filing status 6
7.	Subtract line 6 from line 5
	Note: If zero or less, STOP. Enter the amount from line 1 on Schedule CA (540), line 43.
8.	Multiply line 7 by 6% (.06)
	Compare line 4 and line 8. Enter the smaller
10	amount here9
10.	Total itemized deductions. Subtract line 9 from line 1.  Enter here and on Schedule CA (540), line 43

#### Line 44 – Amount from Line 43 or Standard Deduction

If your filing status is Married/RDP filing separately and your spouse itemizes, enter the amount from line 43 (even if the standard deduction is larger).

## THIS PAGE INTENTIONALLY LEFT BLANK

# Visit our website:

ftb.ca.gov

2016

## **California Capital Gain or Loss Adjustment**

D (540

Do not complete this schedule if all of your California gains (losses) are the same as your federal gains (losses). Name(s) as shown on return SSN or ITIN (a) (b) (c) (d) (e) **Description of property** Example: 100 shares of "Z" (S stock) Sales price Cost or other basis Loss Gain If (c) is more than (b), If (b) is more than (c), subtract (b) from (c) sùbtract (c) from (b) 1 lacksquare(**•**) (**•**)  $\odot$  $\odot$ а (**•**)  $\odot$ b lacksquare(**•**) (**•**) (**•**)  $\odot$ (ullet) $\odot$  $\odot$  $\odot$  $\odot$ d (**•**) (**•**) •  $\odot$ lacksquare(**•**)  $\odot$  $\odot$  $\odot$ lacksquareg (**•**)  $\odot$ h  $\odot$  $\odot$ left((**•**) (**•**)  $\odot$ lacksquarej  $\odot$  $\odot$ (•) (**•**) (**•**) •  $\odot$  $\odot$  $\odot$ m • (**•**) • lacksquaren lacksquare(**•**) lacksquare(**•**) (**•**) lacksquareq (**•**) (**•**) (**•**) (**•**) (ullet)(**•**) (**•**) lacksquare(**•**) (**•**) (**•**) ledownu lacksquare(**•**) 

ŏ	Combine line 4 and line 7. If a loss, go to	o line 9. It a gain, go to line 10	• 8
9	If line 8 is a loss, enter the smaller of:	(a) the loss on line 8.	
		(b) \$3,000 (\$1,500 if married/RDP filing separate). See instructions	<pre>     9 () </pre>
10	Enter the gain or (loss) from federal Form	m 1040, line 13	<b>10</b>
11	Enter the California gain from line 8 or (I	oss) from line 9	<b>11</b>
12	a If line 10 is more than line 11, enter t	the difference here and on Schedule CA (540), line 13, column B	<b>●</b> 12a
	<b>b</b> If line 10 is <b>less</b> than line 11, enter th	e difference here and on Schedule CA (540), line 13, column C	<b>●</b> 12b

## This space reserved for 2D barcode

This space reserved for 2D barcode

## 2016 Instructions for California Schedule D (540)

### California Capital Gain or Loss Adjustment

References in these instructions are to the Internal Revenue Code (IRC) as of January 1, 2015, and to the California Revenue and Taxation Code (R&TC).

### **General Information**

In general, for taxable years beginning on or after January 1, 2015, California law conforms to the IRC as of January 1, 2015. However, there are continuing differences between California and federal law. When California conforms to federal tax law changes, we do not always adopt all of the changes made at the federal level. For more information, go to ftb.ca.gov and search for conformity. Additional information can be found in FTB Pub. 1001, Supplemental Guidelines to California Adjustments, the instructions for California Schedule CA (540 or 540NR), and the Business Entity tax booklets.

The instructions provided with California tax forms are a summary of California tax law and are only intended to aid taxpayers in preparing their state income tax returns. We include information that is most useful to the greatest number of taxpayers in the limited space available. It is not possible to include all requirements of the California Revenue and Taxation Code (R&TC) in the instructions. Taxpayers should not consider the instructions as authoritative law.

For purposes of California income tax, references to a spouse, husband, or wife also refer to a California registered domestic partner (RDP), unless otherwise specified. When we use the initials RDP they refer to both a California registered domestic "partner" and a California registered domestic "partnership," as applicable. For more information on RDPs, get FTB Pub. 737, Tax Information for Registered Domestic Partners.

### **Purpose**

Use California Schedule D (540), California Capital Gain or Loss Adjustment, **only** if there is a difference between your California and federal capital gains and losses.

Get FTB Pub. 1001, for more information about the following:

- Disposition of property inherited before 1987.
- Gain on the sale or disposition of a qualified assisted housing development to low-income residents or to specific entities maintaining housing for low-income residents.
- Capital loss carryback.

#### Installment Sales.

If you sold property at a gain (other than publicly traded stocks or securities) and you will receive a payment in a tax year after the year of sale, report the sale on the installment method unless you elect not to do so. Get form FTB 3805E. Installment Sale Income. Also, use that form if you received a payment in 2016, for an installment sale made in an earlier

You may elect not to use the installment sale method for California by reporting the entire gain on Schedule D (540) (or Schedule D-1, Sales of Business Property, for business assets) in the year of the sale and filing your return on or before the due date.

#### At-Risk Rules and Passive Activity Limitations.

If you dispose of (1) an asset used in an activity to which the at-risk rules apply, or (2) any part of your interest in an activity to which the at-risk rules apply, and the amounts in the activity for which you are not at risk, get and complete federal Form 6198, At-Risk Limitations, using California amounts to figure your California deductible loss under the at-risk rules. Once a loss becomes allowable under the at-risk rules, it becomes subject to the passive activity rules. Get form FTB 3801, Passive Activity Loss Limitations.

## **Specific Line Instructions**

#### Line 1 – List each capital asset transaction.

Column (a) - Description of Property. Describe the asset you sold or exchanged.

**Column (b) – Sales Price.** Enter in this column either the gross sales price or the net sales price. If you received a Form 1099-B. Proceeds From Broker and Barter Exchange Transactions; Form 1099-S, Proceeds From Real Estate Transactions; or similar statement showing the gross sales price, enter that amount in column (b). However, if box 2a of Form 1099-B indicates that gross proceeds less commissions and option premiums were reported to the IRS, enter that net amount in column (b). If you entered the net amount in column (b), do not include the commissions and option premiums in column (c).

Column (c) - Cost or Other Basis. In general, the cost or other basis represents the cost of the property plus purchase commissions and improvements, minus depreciation, amortization, and depletion. Enter the cost or adjusted basis of the asset for California purposes. Use your records and California tax returns for years before 1987 to determine the California amount to enter in column (c). If you used an amount other than cost as the original basis, your federal basis may be different from your California basis. Other reasons for differences include:

- **Depreciation Methods and Property Expensing Before 1987**, California law disallowed the use of accelerated cost recovery system and disallowed the use of an asset depreciation range 20% above or below the standard rate. California has different limits on the expensing of property under IRC Section 179. California law permits rapid write-off of certain property such as solar energy systems, pollution control devices, and property used in an Enterprise Zone, Local Agency Military Base Recovery Area, Targeted Tax Area, or Los Angeles Revitalization Zone.
- Inherited Property The California basis of property inherited from a decedent is generally the fair market value at the time of death.
- **S Corporation Stock** Prior to 1987. California law did not recognize S corporations; therefore, your California basis in S corporation stock may differ from your federal basis. In general, your California basis will be cost-adjusted for income, loss, and distributions received after 1986, while your stock was California S corporation stock. Your federal basis will be cost-adjusted for income, loss, and distributions received during the time your stock qualified for federal S corporation treatment. Effective for taxable years beginning on or after January 1, 2002, any corporation with a valid federal S corporation election is considered an S corporation for California purposes. Existing law already requires federal C corporations to be treated as C corporations for California purposes.
- Special Credits California law authorizes special tax credits not allowed under federal law or computed differently under federal law. In many instances if you claimed special credits related to capital assets, you must reduce your basis in the assets by the amount of credit.
- Qualfied Small Business Stock California does not conform to the qualified small business stock deferral and gain exclusion under IRC Section 1045 and IRC Section 1202. Enter the entire gain realized in column (e).

Other adjustments may apply differently to the federal and California basis of your capital assets. Figure the original basis of your asset using the California law in effect when the asset was acquired, and adjust it according to provisions of California law in effect during the period of your ownership.

### Line 2 – Net Gain or (Loss) Shown on California Schedule(s) K-1 (100S, 541, 565, and 568).

Combine gain(s) and loss(es) from all California Schedule(s) K-1 (100S, 541, 565, and 568), Share of Income, Deductions, Credits, etc. See California Schedule K-1 (100S, 541, 565, and 568) instructions for more information on capital gains and losses. Enter the net loss on line 2, column (d), or the net gain on line 2, column (e).

### Line 3 - Capital Gain Distributions.

If you receive federal Form 2439, Notice to Shareholder of Undistributed Long-Term Capital Gains, from a mutual fund, do not include the undistributed capital gain dividends on Schedule D (540). If you receive federal Form 1099-DIV, Dividends and Distributions, enter the amount of distributed capital gain dividends.

#### Line 6 – 2015 California Capital Loss Carryover.

If you were a resident of California for all prior years, enter your California capital loss carryover from 2015. However, if you were a nonresident of California during any taxable year that generated a portion of your 2015 capital loss carryover, recalculate your 2015 capital loss carryover as if you resided in California for all prior years. Get FTB Pub. 1100, Taxation of Nonresidents and Individuals Who Change Residency, for more information. Enter your California capital loss carryover amount from 2015 on line 6.

#### Line 8 - Net Gain or Loss.

If the amount on line 4 is more than the amount on line 7, subtract line 7 from line 4. Enter the difference as a gain on line 8.

If the amount on line 7 is more than the amount on line 4, subtract line 4 from line 7 and enter the difference as a negative amount on line 8.

Use the worksheet on this page to figure your capital loss carryover to 2017.

#### Line 9

If line 8 is a net capital loss, enter the smaller of the loss on line 8 or \$3,000 (\$1,500 if you are married or an RDP filing a separate return).

#### Line 12a

Compare the amounts entered on line 10 and line 11 to figure the adjustment to enter on Schedule CA (540), line 13, column B.

i di cadilipio.	
Loss on line 10 is less than loss on line 11.	
Federal loss on line 10 is	(\$1,000)
California loss on line 11 is	(\$2,000)
Difference between line 10 and line 11	\$1,000
Gain on line 10 and loss on line 11.	
Federal gain on line 10 is	\$3,000
California loss on line 11 is	(\$3,000)
Difference between line 10 and line 11	\$6,000

#### Line 12b

Compare the amounts on line 10 and 11 to figure the adjustment to enter on Schedule CA (540), line 13, column C.

#### For example: Loss on line 10 is more than loss on line 11.

2000 011 11110 10 10 111010 111011 1000 011 11110 1 11	
Federal loss on line 10 is	(\$2,000)
California loss on line 11 is	(\$1,000)
Difference between line 11 and line 10	\$1,000
Loss on line 10 and gain on line 11.	
Federal loss on line 10 is	(\$2,000)
California gain on line 11 is	\$5,000
Difference between line 10 and line 11	\$7,000

	billicioned between fille to and fille transfer
	California Capital Loss Carryover Worksheet
1.	Loss from Schedule D (540), line 11, stated as a positive number1
2.	Amount from Form 540, line 17 2
3.	Amount from Form 540, line 18
4.	Subtract line 3 from line 2. If less than zero, enter as a negative amount4
5.	Combine line 1 and line 4. If less than zero,
	enter -0 5
6.	Loss from Schedule D (540), line 8
7.	Enter the smaller of line 1 or line 5
8.	Subtract line 7 from line 6. This is your capital loss carryover to 2017

TAXABLE YEAR

2016

#### CALIFORNIA FORM

## **Depreciation and Amortization Adjustments**

3885A

	Do not cor	nplete this form if your Califo	rnia depreciation amou	nts are the same as feder	al amounts.		
Nam	e(s) as shown on tax return					SSN o	r ITIN
Paı		as Passive or Nonpassive.	,	Business or acti	vity to which	form FTB 388	5A relates
1		mpleted for a passive activit	•				
		mpleted for a nonpassive ac					
	-	e Certain Tangible Property	,			_	
		ne 12 of the Tangible Proper	rty Expense Workshee	et in the instructions		💿 2	
Paı	rt III Depreciation	(a) Description of property placed in service	(b) Date placed in service mm/dd/yyyy	(c) California basis for depreciation	(d) Method	(e) Life or rate	<b>(f)</b> California depreciation deduction
3							
5 6 7 8	California depreciation fo Total California depreciation Total federal depreciation <b>a</b> If line 6 is <b>more</b> than <b>b</b> If line 6 is <b>less</b> than li	3, column (f) r assets placed in service p ion from this activity. Add the from this activity. Enter deline 7, enter the difference he 7, enter the difference he	rior to 2016 ne amounts on line 2, preciation from federa nere and see instruction ere and see instruction	line 4, and line 5 al Form 4562, line 22 ons			5
Pai	rt IV Amortization	(a) Description of cost	(b) Date amortization begins mm/dd/yyyy	(c) California basis for amortization	(d) Code section	(e) Period or percentage	<b>(f)</b> California amortization deduction
9							
10		ion from this activity. Add tl					
11		f costs that began before 20					
12		ion from this activity. Add tl					
13		rfrom this activity. Enter am					
14		n line 13, enter the differenc					
	<b>b</b> If line 12 is <b>less</b> than	line 13, enter the difference	here and see instruct	tions		141	D

## **Instructions for Form FTB 3885A**

#### Depreciation and Amortization Adjustments

References in these instructions are to the Internal Revenue Code (IRC) as of January 1, 2015, and to the California Revenue and Taxation Code (R&TC).

#### **General Information**

In general, for taxable years beginning on or after January 1, 2015, California law conforms to the Internal Revenue Code (IRC) as of January 1, 2015. However, there are continuing differences between California and federal law. When California conforms to federal tax law changes, we do not always adopt all of the changes made at the federal level. For more information, go to ftb.ca.gov and search for conformity. Additional information can be found in FTB Pub. 1001, Supplemental Guidelines to California Adjustments, the instructions for California Schedule CA (540 or 540NR), and the Business Entity tax booklets.

The instructions provided with California tax forms are a summary of California tax law and are only intended to aid taxpayers in preparing their state income tax returns. We include information that is most useful to the greatest number of taxpayers in the limited space available. It is not possible to include all requirements of the California Revenue and Taxation Code (R&TC) in the instructions. Taxpayers should not consider the instructions as authoritative law.

#### **Purpose**

Use form FTB 3885A, Depreciation and Amortization Adjustments, only if there is a difference between the amount of depreciation and amortization allowed as a deduction using California law and the amount allowed using federal law. California law and federal law have not always allowed the same depreciation methods, special credits, or accelerated write-offs. As a result, the recovery periods or the basis on which the depreciation is figured for California may be different from the amounts used for federal purposes. You will probably have reportable differences if all or part of your assets were placed in service:

- Before January 1, 1987. California disallowed depreciation under the federal accelerated cost recovery system. Continue to figure California depreciation for those assets in the same manner as in prior years for those assets.
- On or after January 1, 1987. California provides special credits and accelerated write-offs that affect the California basis of qualifying assets. California did not conform to all changes to federal law enacted in 1993; therefore, the California basis or recovery periods may be different for some assets.

 On or after September 11, 2001. If you claimed the 30% additional depreciation for federal purposes, California has not conformed to the federal Job Creation and Worker Assistance Act of 2002 which allows taxpayers to take an additional first year depreciation deduction and Alternative Minimum Tax depreciation adjustment for property placed in service after September 10, 2001.

Get FTB Pub. 1001 for more information on differences between California and federal law for the following items:

- Amortization of certain intangibles (IRC Section 197)
- Qualified Indian Reservation property
- Grapevines subject to Phylloxera or Pierce's disease
- Additional depreciation (IRC Section 168(k))
- Startup expenses (IRC Section 195)
- Asset expense election (IRC Section 179)

California generally conforms to the federal 2003 increase (IRC Section 280F) for the limitation on luxury automobile depreciation. In addition, SUVs and minivans built on a truck chassis are included in the definition of trucks and vans when applying the 6,000 pound gross weight limit. However, California does not conform to the federal increase to first-year depreciation for qualified vehicles placed in service in 2010.

Differences may also occur for other less common reasons, and the instructions for Schedule CA (540 or 540NR) list them on the line for the type of income likely to be affected. Get FTB Pub. 1001 for more information about figuring and reporting these adjustments.

If reporting a difference for assets related to a passive activity, get form FTB 3801, Passive Activity Loss Limitations, for more information about passive activities.

**Do not** use form FTB 3885A to report depreciation expense from federal Form 2106, Employee Business Expenses. Instead, see the instructions for Schedule CA (540 or 540NR), line 41.

## **Specific Line Instructions**

Prepare and file a separate form FTB 3885A for each business or activity on your tax return that has a difference between California and federal depreciation or amortization. Enter the name of the business or activity in the space provided at the top of the form. If you need more space, attach additional sheets. However, complete Part II, Election to Expense Certain Tangible Property (IRC Section 179), only once.

#### Part I Identify the Activity as Passive or Nonpassive

**Line 1** – Check the box to identify the activity as passive or nonpassive. A passive activity is any activity involving the conduct of any trade or business in which you did not materially participate. Get form FTB 3801 for more information.

If the activity is passive, use this form as a worksheet to figure the depreciation adjustment to carry to form FTB 3801. Beginning in 1994, and for federal purposes only, rental real estate activities of persons in real property business are not automatically treated as passive activities. California did not conform to this provision.

#### Part II Election To Expense Certain Tangible Property

If you qualify, you may elect to expense part of the cost of depreciable personal property used in your trade or business and certain other property described in federal Publication 946, How to Depreciate Property. To qualify, you must have purchased property, as defined in the IRC Section 179(d)(2), and placed it in service during 2016, or have a carryover of unused cost from 2015. If you elect this deduction, you must reduce your California depreciable basis by the IRC Section 179 expense.

Federal limitation amounts may be different than California limitation amounts. For California purposes, the maximum IRC Section 179 expense deduction allowed for 2016 is \$25,000.

Complete the worksheet in the next column to figure IRC Section 179 expense for California. Include all assets qualifying for the deduction because the limit applies to all qualifying assets as a group rather than to each asset individually. Refer to federal Form 4562, Depreciation and Amortization, for more information.

Tangible Property Expense Worksheet								
1 2 3 4	<ul><li>1 Maximum dollar limitation for California</li><li>2 Total cost of Section 179 property placed in service</li></ul>							
-	(a) Description of property		(c) Elected cost	5				
6	a) Description of property	(b) Gust	(c) Lieuteu cust	$\dashv$				
<u> </u>				_				
7 8 9 10 11 12	Total elected cost of Section 179 property.  Add line 6 column (c) and line 7							

#### **Part III** Depreciation

**Line 3** – Complete column (a) through column (f) for each tangible asset or group of assets placed in service during the tax year. Use the California basis for assets on which you elected to take the Section 179 deduction. The California basis will be the difference between line 6, column (b) and line 6, column (c) of the Tangible Property Expense Worksheet in Part II.

**Line 8a and Line 8b** – Are you using this form as a worksheet in connection with form FTB 3801?

Yes Enter the amount from line 8a or line 8b on form FTB 3801, Side 2, California Passive Activity Worksheet, column (e).

No Include the amount from line 8a on Schedule CA (540 or 540NR) in column B on line 12 for federal Schedule C (Form 1040), Profit or Loss From Business, activities; on line 17 for federal Schedule E (Form 1040), Supplemental Income and Loss, activities; or on line 18 for federal Schedule F (Form 1040), Profit or Loss From Farming, activities.

Include the amount from line 8b on Schedule CA (540 or 540NR) in column C on line 12 for federal Schedule C activities; on line 17 for federal Schedule E activities; or on line 18 for federal Schedule F activities.

#### **Part IV** Amortization

**Line 9** – Complete column (a) through column (f) for intangible assets placed in service during the tax year. Use the California basis and the California recovery period.

**Line 14a and Line 14b** – Are you using this form as a worksheet in connection with form FTB 3801?

Yes Enter the amount from line 14a or line 14b on form FTB 3801, Side 2, California Passive Activity Worksheet, column (e).

No Include the amount from line 14a on Schedule CA (540 or 540NR) in column B on line 12 for federal Schedule C activities; on line 17 for federal Schedule E activities; or on line 18 for federal Schedule F activities.

Include the amount from line 14b on Schedule CA (540 or 540NR) in column C on line 12 for federal Schedule C activities; on line 17 for federal Schedule E activities; or on line 18 for federal Schedule F activities.

## 2016 Instructions for Form FTB 3519

## **Payment for Automatic Extension for Individuals**

#### **General Information**

#### **Mandatory Electronic Payments**

You are required to remit all your payments electronically once you make an estimate or extension payment exceeding \$20,000 or you file an original tax return with a total tax liability over \$80,000. Once you meet this threshold, all subsequent payments regardless of amount, tax type, or taxable year must be remitted electronically. The first payment that would trigger the mandatory e-pay requirement does not have to be made electronically. Individuals who do not send the payment electronically will be subject to a 1% noncompliance penalty. For more information or to obtain the waiver form, go to ftb.ca.gov and search for mandatory epay. Electronic payments can be made using Web Pay on the Franchise Tax Board's (FTB's) website, electronic funds withdrawal (EFW) as part of the e-file tax return, or your credit card.

Use form FTB 3519, Payment for Automatic Extension for Individuals, **only** if both of the following apply:

- You cannot file your 2016 tax return by April 18, 2017. Due to the Emancipation Day holiday on April 17, 2017, tax returns filed and payments mailed or submitted on April 18, 2017, will be considered timely.
  - Note: Fiscal Year Filers, your tax return is due the 15th day of the 4th month following the close of your fiscal year.
- You owe tax for 2016.

When you file your 2016 tax return, you can e-file or CalFile. Go to ftb.ca.gov and search for e-file options. If you use form FTB 3519, you may not file Form 540 2EZ or Short Form 540NR.

Use the worksheet on the next page to determine if you owe tax. If you do not owe tax, do not complete or mail form FTB 3519. However, file your tax return by October 16, 2017. If you owe tax, choose one of the following payment options:

Web Pay: Individuals can make payments online using Web Pay for Individuals. Taxpayers can make an immediate payment or schedule payments up to a year in advance. Go to ftb.ca.gov for more information. Do not mail form FTB 3519 to the FTB.

- Credit Card: Use your major credit card. Call 800.272.9829 or go to official payments.com, use code 1555. Official Payments Corp. charges a convenience fee for using this service. Do not mail form FTB 3519 to the FTB.
- Check or Money Order: Using black or blue ink, complete your check or money order and the payment form below and mail both to the "Franchise Tax Board." Make all checks or money orders payable in U.S. dollars and drawn against a U.S. financial institution.

#### **Penalties and Interest**

If you fail to pay your total tax liability by April 18, 2017, you will incur a late payment penalty plus interest. We may waive the late payment penalty based on reasonable cause. Reasonable cause is presumed when 90% of the tax is paid by the original due date of the tax return. However, the imposition of interest is mandatory. If, after April 18, 2017, you find that your estimate of tax due was too low, pay the additional tax as soon as possible to avoid or minimize further accumulation of penalties and interest. Pay your additional tax with another form FTB 3519. If you do not file your tax return by October 16, 2017, you will incur a late filing penalty plus interest from the original due date of the tax return. For Fiscal Year Filers, your tax return is due the 15th day of the 10th month following the close of your fiscal year.

## Taxpayers Residing or Traveling Outside the USA

If you are residing or traveling outside the USA on April 18, 2017, the deadline to file your tax return and pay the tax is June 15, 2017. Interest will accrue from the original due date until the date of payment. If you need additional time to file, you will be allowed a six-month extension without filing a request. To qualify for the extension, file your tax return by December 15, 2017. To avoid any late-payment penalties, pay your tax liability by June 15, 2017. When filing your tax return, write "Outside the USA on April 18, 2017" at the top of your tax return in RED INK, or include it according to your software's instructions.

O / DETACHLIEDE		Save the stamp – pay online with Web Pay! IF NO PAYMENT IS DUE, DO NOT MAIL THIS FORM _		DETACHLIEDE > 0
		18, 2017) (Fiscal year filers – see instructions)		DETACH HERE
` .		equired to pay electronically. See instructions.		CALIFORNIA FORM
2016 Payment	or	<b>Automatic Extension for Individ</b>	uals	3519 (PIT)
For calendar year 2016 or fiscal year	begin	ning (mm/dd/yyyy), and ending (mm/dd/	уууу)	
Your first name	Initial	Last name		Your SSN or ITIN
If joint payment, spouse's/RDP's first name		Last name	1 1	Spouse's/RDP's SSN or ITIN
Address (number and street, PO box, or PMB	no.)			Apt. no./ste. no.
City			State	ZIP code
IF PAYMENT IS DUE, MAIL TO:			Amou	nt of payment
FRANCHISE TAX BOARD PO BOX 942867 SACRAMENTO CA 94267-0008		If amount of payment is zero, do not mail this form		00
For Privacy Notice, get FTB 1131 F	NG/SF	1221163		FTB 3519 2016

	TAX PAYMENT WORKSHEET KEEP FOR YOUR RECORDS					
<ul> <li>1 Total tax you expect to owe. This is the amount you expect to enter on Form 540, line 64; or Long Form 540NR, line 741</li> <li>2 Payments and credits:</li> </ul>						
	a California income tax withheld (including real estate and nonresident withholding) 2a	00				
	<b>b</b> California estimated tax payments and amount applied from your 2015 tax return <b>2b</b> (To check your estimated tax payments go to <b>ftb.ca.gov</b> and search for <b>myftb account</b> .)	00				
	c Other payments and credits (including any tax payments made with any previous form FTB 3519)	00_				
3	Total tax payments and credits. Add line 2a, line 2b, and line 2c	3	00			
4	Tax due. Is line 1 more than line 3?	4	00			

- **No. Stop here.** You have no tax due. **Do not** mail form FTB 3519. If you file your tax return by October 16, 2017 (fiscal year filer see instructions), the automatic extension will apply.
- Yes. Subtract line 3 from line 1 and enter on line 4. This is your tax due. For online payments, do not mail the form, go to ftb.ca.gov for more information. If you meet the requirements of the Mandatory e-Pay program, you must make all payments electronically, regardless of the taxable year or amount. Go to ftb.ca.gov and search for mandatory epay. For check or money order payments, using black or blue ink, complete your check or money order and form FTB 3519 below. Enter the tax due amount from line 4 as the "Amount of payment." Make your check or money order payable to the "Franchise Tax Board," and write your SSN or ITIN and "2016 FTB 3519" in the "For" section. Enclose, but do not staple your payment to form FTB 3519 and mail to:

FRANCHISE TAX BOARD, PO BOX 942867, SACRAMENTO CA 94267-0008.

## THIS PAGE INTENTIONALLY LEFT BLANK

# Visit our website:

## 540-ES Form 1 at bottom of page

**ONLINE SERVICES:** Use Web Pay and enjoy the ease of our free online payment service.

Go to **ftb.ca.gov** for more information. You can schedule your payments

up to one year in advance.

Do not mail this form if you use Web Pay.

— DETACH HERE — — — — —	_ IF	NO PAYMENT IS DUE, DO N	NOT MAIL	THIS F	ORM		DETACH HE	RE —>
TAXABLE YEAR CAUTION: You may be requi	red to	pay electronically. See instructions.				_	CALIFORNIA	A FORM_
2017 Estimated Ta	X	for Individuals	File ar	nd Pay	by April	18, 2017	540-	ES
Fiscal year filers, enter year ending me	onth:	Year 2018						
Your first name	Initial	Last name				Your SSN or I	TIN	
If joint payment, spouse's/RDP's first name	Initial	Last name				Spouse's/RDF	P's SSN or ITI	N
Address (number and street) PO box or PMB no.						Apt no./ste. no	Pa	yment
City (If you have a foreign address, see instruction	ns)			State	ZIP code		<u> </u>	Form 1
Do not combine this payment with payment of your to the "Franchise Tax Board." Write your social security Mail this form and your check or money order to: FRANC If no payment is due, do not mail this form.	numbe HISE 1	er or individual taxpayer identification number AX BOARD, PO BOX 942867, SACRAMENT	and "2017 For	m 540-ES" o		ount of payme	ent	00
See Section A of the instructions for an alternative to	using	this form.					<del></del>	

2017 Estimated Tax for Individuals File and Pay by June 15, 2017 540-ES

<b>2</b> 0 i <i>i</i>	EStilliateu	Ia	X II	or III	uivic	lua15	riie i	anu	Pay I	oy Jun	en	), ∠UI/	14U-E3
	lers, enter year endinç					2018							
Your first name			Initial L	_ast name					_			Your SSN or ITIN	
If joint navment	spouse's/RDP's first name	-	Initial L	_ast name								Spouse's/RDP's SS	SN or ITIN
joint payment,	opoucou, non o morname											5,500,000,000	
Address (numbe	r and street) PO box or PMI	B no.										Apt no./ste. no.	Payment
011 (11									la	<del> </del>	1		Form
City (If you have	a foreign address, see instr	ruction	is)						State	ZIP code		_	2
Oo not combine th	is payment with payment of your social sec	our tax	due for	r 2016. Usir	ng black or	blue ink, ma	ake your check	k or mo	ney order pa	ayable	Amo	unt of payment	
Mail this form and y	our check or money order to: FR	RANCH	ISE TAX	BOARD, P	O BOX 942	2867, SACRA	MENTO CA 9	94267-0	008.	,,,,,,,,,,,,,,,,,,,,,,,,,,,,,,,,,,,,,,		. ,	
. ,	he instructions for an alternati	ive to u	using th	is form.									<u>, 0</u> 0
					_			_					_
For Pr	ivacy Notice, get FTB 1131	I ENG/	/SP.		7	1201	173	Γ				Form 540-E	S 2016
SAL DETAC	H HERE		_ IF 1	NO PAY	MENT I	S DUE, I	OO NOT I	MAIL	THIS F	ORM		DET	ACH HERE
<b>3</b>			_										
TAXABLE YEAR	CAUTION: You may be	requir	red to p	ay electro	nically. S	ee instructi	ons.					_ CAL	IFORNIA FORM
2017	<b>Estimated</b>	Ta	v f	or In	divie	luale	Eilo (	and	Dov I	ov Son	.+ 1/	5 2017 <b>F</b>	40-ES
				ווו זט			riie a	anu	rayı	by Sep	)ι. Ι	5, 2017	140.E2
Fiscai year ti Your first name	lers, enter year ending			Last name		2018						Your SSN or ITIN	
If joint payment,	spouse's/RDP's first name		Initial L	Last name	!							Spouse's/RDP's S	SN or ITIN
Address (numbe	er and street) PO box or PMI	IR no										Apt no./ste. no.	T_
Address (Hambe	and street, i o box of i wil	D 110.										Apt 110./ste. 110.	Payment
City (If you have	a foreign address, see instr	ruction	ns)						State	ZIP code			Form
On not combine th	is payment with payment of you	vour tox	, due foi	* 2016 Hois	a block or	blue ink me	ake your shool	k or mo	aou order n	aveble .			3
to the "Franchise T	ax Board." Write your social sector check or money order to: FR	curity n	umber o	r individual	taxpayer id	entification nu	umber and "20	17 Forr	n 540-ES" c		Amo	unt of payment	
f no payment is d	ue, do not mail this form. he instructions for an alternati												0
See Section A of the	ne manuchona for an alternati		asing th	is ioiiii.								,	
For Pr	ivacy Notice, get FTB 1131	I FNG/	/SP		7	1201	173	Г		. —		Form 540-E	S 2016
TOTAL	ivacy Notice, get 1 15 1131	i Liva,			•	1201	11/5	٠				1011110101	.0 2010
			IE 1		NAENIT I	C DUE T			TUIC E	ODM			
DETAC	H HERE		_ '''	NO PATI	IVI⊏IVI I	S DUE, I	יו וטאו טכ	VIAIL	тпю г	ORIVI		DET	ACH HERE —
TAXABLE YEAF	CAUTION: You may be	requir	red to p	ay electro	nically. S	ee instructi	ons.					CAL	IFORNIA FORM
	_	_											
2017	<b>Estimated</b>	la	X T	or in	aivic	<u>luais</u>	File	and	l Pay	by Jar	າ. 16	s, 2018 <b>5</b>	40-ES
Fiscal year fil Your first name	lers, enter year ending			_ast name		2018						Vous CCN or ITIN	
Tour mist mame			IIIIIai L	Last Hame								Your SSN or ITIN	_
If joint payment,	spouse's/RDP's first name	1	Initial L	ast name								Spouse's/RDP's SS	SN or ITIN
		1											
Address (numbe	r and street) PO box or PMI	B no.										Apt no./ste. no.	Payment
City (If you have	a foreign address, see instr	ruction	ıs)						State	ZIP code			Form
. , , ,		1 1	-,										4
	is payment with payment of your ax Board." Write your social sec										Amo	unt of payment	
his form and your o	check or money order to: FRANC ue, do not mail this form.												
	he instructions for an alternati	ive to u	using th	is form.								-,	<u> </u>
					_								
For Pr	ivacy Notice, get FTB 1131	1 ENG	/SP.			1201	L173					Form 540-E	S 2016

## THIS PAGE INTENTIONALLY LEFT BLANK

# Visit our website:

ftb.ca.gov

## 2017 Instructions for Form 540-ES Estimated Tax For Individuals

### **General Information**

Installment Payments - Installments due shall be 30% of the required annual payment for the 1st required installment, 40% of the required annual payment for the 2nd required installment, no installment is due for the 3rd required installment, and 30% of the required annual payment for the 4th required installment.

You are required to remit all your payments electronically once you make an estimate or extension payment exceeding \$20,000 or you file an original tax return with a total tax liability over \$80,000. Once you meet the threshold, all subsequent payments regardless of amount, tax type, or taxable year must be remitted electronically. Individuals who do not send the payment electronically will be subject to a 1% noncompliance penalty. For more information go to **ftb.ca.gov** and search for **mandatory** epay. Electronic payments can be made using Web Pay on the Franchise Tax Board's (FTB's) website, electronic funds withdrawal (EFW) using tax preparation software, or your credit card.

### **Purpose**

Use Form 540-ES, Estimated Tax for Individuals, and the 2017 CA Estimated Tax Worksheet, to determine if you owe estimated tax for 2017 and to figure the required amounts. Estimated tax is the tax you expect to owe in 2017 after subtracting the credits you plan to take and tax you expect to have withheld.

If you need to make a payment for your 2016 tax liability or make a separate payment for any balance due on your 2016 tax return, use form FTB 3519, Payment for Automatic Extension for Individuals.

Certain taxpayers are limited in their use of the prior year's tax as a basis for figuring their estimated tax. See Section C for more information. Check for estimated payments we've received at ftb.ca.gov and search for myftb account.

Increasing your withholding could eliminate the need to make a large payment with your tax return. To increase your withholding, complete Employment Development Department (EDD) Form DE 4, Employee's Withholding Allowance Certificate, and give it to your employer's appropriate payroll staff. You can get this form from your employer, or by calling EDD at 888.745.3886. You can download the Form DE 4 from EDD's website at edd.ca.gov or go to ftb.ca.gov and search for de 4.

Form DE 4 specifically adjusts your California state withholding and is not the same as the federal Form W-4, Employee's Withholding Allowance Certificate.

#### Who Must Make Estimated Tax Payments

Generally, you must make estimated tax payments if you expect to owe at least \$500 (\$250 if married/RDP filing separately) in tax for 2017 (after subtracting withholding and credits) and you expect your withholding and credits to be less than the **smaller** of:

- 1. 90% of the tax shown on your 2017 tax return; or
- 2. 100% of the tax shown on your 2016 tax return including Alternative Minimum Tax (AMT).

- You do not have to make estimated tax payments if you are a nonresident or new resident of California in 2017 and did not have a California tax liability in 2016, see Section C for more information.
- If you are a military servicemember not domiciled in California, do not include your military pay in your computation of estimated tax payments. If you are the nonmilitary spouse of a servicemember you may or may not need to include your pay in your computation of estimated tax payments. For more information, get FTB Pub. 1032, Tax Information for Military Personnel.

If you and your spouse/RDP paid joint estimated tax payments, but are now filing separate income tax returns, either of you may claim all of the amount paid, or you may each claim part of the joint estimated payments. If you want the estimated tax payments to be divided, notify the FTB before you file the income tax returns so that the payments can be applied to the proper account. The FTB will accept in writing, any divorce agreement (or court ordered settlement) or a statement showing the allocation of the payments along with a notarized signature of both taxpayers. The statements should be sent to:

JOINT ESTIMATE CREDIT ALLOCATION MS F225 TAXPAYER SERVICES CENTER FRANCHISE TAX BOARD PO BOX 942840 **SACRAMENTO CA 94240-0040** 

#### **Limit on the Use of Prior Year's Tax**

Individuals who are required to make estimated tax payments, and whose 2016 California adjusted gross income is more than \$150,000 (or \$75,000 if married/RDP filing separately), must figure estimated tax based on the lesser of 90% of their tax for 2017 or 110% of their tax for 2016 including AMT. This rule does not apply to farmers or fishermen.

Taxpayers with 2017 California adjusted gross income equal to or greater than \$1,000,000 (or \$500,000 if married/RDP filing separately), must figure estimated tax based on their tax for 2017.

### **When to Make Your Estimated Tax Payments**

Pay your estimated payments by the dates shown below:

1st payment		April 18, 2017
2nd payment	t	June 15, 2017
3rd payment		. September 15, 2017
4th payment		January 16, 2018

\*Due to the federal Emancipation Day holiday observed on April 17, 2017, tax returns filed and payments mailed or submitted on April 18, 2017, will be considered timely.

Filing an Early Tax Return In Place of the 4th Installment. If you file your 2017 tax return by January 31, 2018, and pay the entire balance due, you do not have to make your last estimated tax payment. In addition, you will not owe a penalty for the fourth installment.

Annualization Option. If you do not receive your taxable income evenly during the year, it may be to your advantage to annualize your income. This method allows you to match your estimated tax payments to the actual period when you earned the income. You may use the annualization schedule included with the 2016 form FTB 5805, Underpayment of Estimated Tax by Individuals and Fiduciaries.

Farmers and Fishermen. If you are a farmer or fisherman, and at least two-thirds of your 2016 and 2017 gross income is from farming or fishing, you may do either of the following:

- Pay all of your estimated tax by January 16, 2018.
- File your tax return for 2017 on or before March 5, 2018, and pay the total tax due. In this case, you need not make estimated tax payments for 2017. Use the 2016 form FTB 5805F, Underpayment of Estimated Tax by Farmers and Fishermen, to determine if you paid the required estimated tax. If the estimated tax is underpaid, attach the completed form FTB 5805F to the back of your tax return.

Fiscal Year. If you file your tax return on a fiscal year basis, your due dates will be the 15th day of the 4th, 6th, and 9th months of your fiscal year and the 1st month of the following fiscal year. If the due date falls on a weekend, or legal holiday, use the next business day.

**Mental Health Services Tax.** If your taxable income or nonresident CA source taxable income is more than \$1,000,000, complete the worksheet below.

A. Taxable income from Form 540, line 19,					
or Long Form 540NR, line 35					
B. Less:	\$(1,000,000)				
C. Subtotal					
D. Tax rate – 1%	x .01				
E. Mental Health Services Tax – Multiply line C by line D.					
Enter this amount here and on line 17 of the 2017 CA					
Estimated Tax Worksheet, on the next page					

### E How to Use Form 540-ES Payment Form

Use the CA Estimated Tax Worksheet and your 2016 California income tax return as a guide for figuring your 2017 estimated tax. Be sure that the amount shown on line 21 of the CA Estimated Tax Worksheet has been reduced by any overpaid tax on your 2016 tax return which you chose to apply toward your 2017 estimated tax payment.

#### Note:

- If you filed Form 540 2EZ for 2016, do not use the Form 540 2EZ instructions to figure amounts on this worksheet. Instead, get the 2016 California 540 Personal Income Tax Booklet.
- Complete Form 540-ES using black or blue ink:
  - Complete the Record of Estimated Tax Payments on the next page for your files.
  - 2. Paying your tax:

**Web Pay** – Make a payment online or schedule a future payment (up to one year in advance), go to **ftb.ca.gov** for more information. **Do not mail** Forms 540-ES to us.

Credit card — Go to ftb.ca.gov and search for pay by credit card or call 800.272.9829. You will be charged a fee for this service. Do not mail Forms 540-ES if you pay by credit card.

**Check or money order** – There is a separate payment form for each due date. Be sure you use the form with the correct due date shown in the top margin of the form.

Fiscal year filers: Enter the month of your fiscal year end (located directly below the form's title).

Print your name, address, and social security number (SSN) or individual taxpayer identification number (ITIN) in the space provided on Form 540-ES. If you have a foreign address, enter the information in the following order: City, Country, Province/Region, and Postal Code. Follow the country's practice for entering the postal code. Do not abbreviate the country name.

Complete the amount of payment line of the form by entering the amount of the payment that you are sending. Using black or blue ink, make your check or money order payable to the "Franchise Tax Board." Write your SSN or ITIN and "2017 Form 540-ES" on it and mail to the address on the form.

Make all checks and money orders payable in U.S. dollars and drawn against a U.S. financial institution.

#### F Failure to Make Estimated Tax Payments

If you do not make the required estimate payments, if you pay an installment after the date it is due, or if you underpay any installment, a penalty may be assessed on the portion of estimated tax that was underpaid from the due date of the installment to the date of payment or the due date of your tax return, whichever is earlier. Get the 2016 form FTB 5805 for more information.

20	17 California Estimated Tax Worksheet Keep this workshee	et for your red	cords.		
1	Residents: Enter your estimated 2017 California AGI. Nonresidents and pa	art-year residen	ts: Enter your estimated 2	017	
	total AGI from all sources. Military servicemember/spouses, get FTB Pub.	. 1032, Tax Infoi	mation for Military Perso	nnel	1
2	a If you plan to itemize deductions, enter the estimated total of your itemize	ized deductions	2a		
	<b>b</b> If you do not plan to itemize deductions, enter the standard deduction for	or your filing sta	ntus:		
	\$4,129 single or married/RDP filing separately				
	\$8,258 married/RDP filing jointly, head of household, or qualifying wido	ow(er)	2b		
	c Enter the amount from line 2a or line 2b, whichever applies				2c
3	Subtract line 2c from line 1				
	Tax. Figure your tax on the amount on line 3 using the 2016 tax table for F				
	Also include any tax from form FTB 3800, Tax Computation for Certain Ch		-	r FTB 3803.	
	Parents' Election to Report Child's Interest and Dividends		· · · · · · · · · · · · · · · · · · ·		4
5	Residents: Skip to line 6a. Nonresidents and part-year residents:				
-	a Enter your estimated 2017 California taxable income from Schedule CA	(540NR), Part	IV. line 49		5a
	<b>b</b> Compute the CA Tax Rate: <u>Tax on total taxable income from line 4</u>				5b
	Total taxable income from line 3				· · · · · · · · · · · · · · · · · · ·
	c Multiply the amount on line 5a by the CA Tax Rate on line 5b				5c
6	a Residents: Enter the exemption credit amount from the 2016 instruction				
٠	b Nonresidents or part-year residents: Enter the CA credit proration percent				
7	Nonresidents: CA prorated exemption credits. Multiply the total exemption	-	•		
	Residents: Subtract line 6a from line 4. Nonresidents or part-year reside				
	Tax on accumulation distribution of trusts. See instructions for form FTB 5				
	Add line 8 and line 9				
	Credits for joint custody head of household, dependent parent, senior head				
• •	Nonresidents and part-year residents: For the child and dependent care e				"
	Long Form 540NR, line 50. For the other credits listed on line 11, multiply	•	•		
12	Subtract line 11 from line 10		•		10
	Other credits (such as other state tax credit). See the 2016 instructions for				
	Subtract line 13 from line 12		-		
	Interest on deferred tax from installment obligations under IRC Sections 4				
	Alternative Minimum Tax. See Schedule P (540 or 540NR)				
	Mental Health Services Tax Worksheet, line E (on page 56 of these instructions)				
	2017 Estimated Tax. Add line 14 through line 17. Enter the result, but not				
	a Multiply line 18 by 90% (.90). Farmers and fishermen multiply line 18 by				10
13	<b>b</b> Enter the sum of line 48, line 61, and line 62 from your 2016 Form 540		01) 1 <b>3a</b>		
	or the sum of line 63, line 71, and line 72 from your Long Form 540NR.		10h		
	c Enter the amount from your 2016 Form 540 line 17; or Long Form 540N.				100
	d Is the amount on line 19c more than \$150,000 (\$75,000 if married/RDP				196
	Yes. Go to line 19e. No. Enter the lesser of line 19a or line 19b. Skip li				104
	e Multiply 110% (1.10) by line 19b		-		
	f Enter the lesser of line 19a or line 19e and go to line 20 ( If your Californ				136
	\$1,000,000/\$500,000 for married filing separately, use line 19a.)	•	•		104
	<b>Caution:</b> Generally, if you do not prepay at least the amount on line 19d (o				191
	penalty for not paying enough estimated tax. To avoid a penalty, make sure				
	possible. If you prefer, you may pay 100% of your 2017 estimated tax (line		u tax off fille to is as accu	iaic as	
วก	California income tax withheld and estimated to be withheld during 2017 (	•	ding on paneione annuiti	oc oto)	20
	<b>Balance.</b> Subtract line 20 from line 19d (or line 19f if no amount on line 19d)				20
- 1	if married/RDP filing separately), you do not have to make a payment at the				21
22	<b>Installment amount</b> . Multiply the amount on line 21 by 30%. Enter the res				
	Multiply the amount on line 21 by 40%. Enter the result on the 2nd installing				0.
	installment payment. If you will earn your income at an uneven rate during				der naragranh D
_		y ilio yoal, sou P	minuanzanon Option in the	, monuclions un	uci paiayiapii D.
	record of Estimated Tax Payments rement form number (a) Date (b) Web Pay/Credit card and confirmation number (c)	) Amount paid	(d) 2016 overnovment applied	(a) Total amount no	aid and credited add (c) and (d)
1 1	ment form number (a) Date (b) web Pay/Cleut card and commination number (c)		\$	\$	and and oredited add (b) and (d)
2		,	Ψ	Ψ	
3					
4					
	al		\$	\$	

## THIS PAGE INTENTIONALLY LEFT BLANK

# Visit our website:

ftb.ca.gov

TAXABLE YEAR CALIFORNIA FORM

## 2016 Child and Dependent Care Expenses Credit

3506

Atta	ach to your California Form 540 or Lon	g Form 540l	NR.								
Nan	ne(s) as shown on tax return					SS	SN or ITIN				
								_			
Pa	rt I Unearned Income and Other Funds	Received in		ns.							
SOL	JRCE OF INCOME/FUNDS		AMOUNT	SOURCE (	OF INCOME/	FUNDS				AMOUNT	
	rt II Persons or Organizations Who Pro										
	Enter the following information for each pe		ization that provided	care in Cal	ifornia. Only	y care provi	ded in Califo	rnia	qualifie	s for the cred	lit.
	If you need more space, attach a separate s	sheet.									
			Provider					Provi	der		
	Care provider's name										
	Care provider's address										
	(number, street, apt. no., city, state,										
	and ZIP Code)	/ \				( )					
	Care provider's telephone number	( )				( )					
d.	Is provider a person or organization?	Person	Organization			☐ Perso	n 📙 Orga	anizat	tion		
e.	Identification number (SSN, ITIN, or FEIN)										
	Address where care was provided										
	(number, street, apt. no., city, state, and										
	ZIP Code) PO Box not acceptable.										
	Amount paid for care provided										
Did	l you receive dependent care benefi	ts? ▶▶▶	No. Com	plete Part	III below.	2 hoforo v	ou complet	o Do	rt III		
Dai	rt III Credit for Child and Dependent Ca	o Fynancae	165. 0011	ipiele i ai l	TV OIT Side	Z Deloie y	ou complet	СГа	11111.		
	Information about your qualifying person(		uctions								
	(a)	s). See misur	(b)		1	(c)	(d)		1	(e)	
	Qualifying person's name		Qualifying pers		Qualifyin	g person's	Percentag			ualified expenses	
			social security num (See instruction			of birth m/dd/yyyy)	physical cu (See instruc			red and paid in 2 e qualifying pers	
First	Last				1	ility status	<u> </u>			care in Californi	a
					DOB:						
_					DOB:	1162					
					Disabled	Yes					
					DOB:						
					Disabled [						
3	Add the amounts in column (e) of line 2.										00
	or more qualifying persons. If you compl							3			00
4	Enter YOUR earned income. See instruc							4			00
	Nonresidents: Enter only your earned inc					ncome from	California				
	sources, <b>stop</b> , you <b>do not</b> qualify for the operative <b>Part-year residents:</b> Enter the total of (1)					nile vou wer	e a				
	nonresident and (2) all earned income red	ceived while y	ou were a resident. I	Military serv	vicemembers	s, see instru	ctions.				
5	If married or an RDP filing a joint return,							_			
	student or was disabled, see the instructi	, ,	٠,	*				5			00
	<b>Nonresidents:</b> Enter only your spouse's/RI earned income from California sources, <b>st</b>										
	<b>Part-year residents:</b> Enter the total of (1)	vour spouse	's/RDP's earned inco	me <b>from Ca</b>	i vicerrierriber i <b>lifornia sou</b>	rces receive	d while he				
	or she was a nonresident and (2) all earn										
	servicemembers, see line 4 instructions.										
6								6			00
7								7		X	
8	Multiply line 6 by the decimal amount on							8			00
9	Enter the decimal amount listed in the ch							9		X	
10								10			00
11	. ,							11			00
12	Add line 10 and line 11. Enter the amount h	ere and on Foi	rm 540, line 40; or Lo	ng Form 540	JNR, line 50.			12			00

Part IV Dependent Care Benefits
---------------------------------

13	Enter the total amount of dependent care benefits you received for 2016. This amour your Form(s) W-2. <b>Do not</b> include amounts that were reported to you as wages in bo self-employed or a partner, include amounts you received under a dependent care as	x 1 of F	orm(s) W-2. If you were		
	sole proprietorship or partnership			13	00
14	Enter the amount, if any, you carried over from 2015 and used in 2016 during the gra			14	00
	Enter the amount, if any, you forfeited or carried forward to 2017	15	00		
				16	
	Combine line 13 through line 15				00
17	care of the <b>qualifying person(s)</b> . See instructions	17	00		
10	Enter the <b>smaller</b> of line 16 or line 17		00		
	Enter YOUR earned income	19			
	If married or an RDP filing a joint return, enter YOUR SPOUSE'S/RDP's earned	. 19	00		
20	- · · · · · · · · · · · · · · · · · · ·				
	income (if your spouse/RDP was a student or was disabled, see the instructions				
	for line 5); if married or an RDP filing a separate tax return, see the instructions		00		
	for the amount to enter; <b>all others</b> , enter the amount from line 19	. 20	00		
	Enter the <b>smallest</b> of line 18, line 19, or line 20	. 21	00		
22	Enter \$5,000 (\$2,500 if married or an RDP filing separately <b>and</b> you were required				
	to enter your spouse's/RDP's earned income on line 20)	. 22	00		
23	Enter the amount from line 13 that you received from your sole proprietorship or par	tnership	).		
	If you did not receive any amounts, enter -0		<u> </u>	23	00
24	Subtract line 23 from line 16	. 24	00		
25	<b>Deductible benefits</b> . Enter the <b>smallest</b> of line 21, line 22, or line 23			25	00
26	Excluded benefits. Subtract line 25 from the smaller of line 21 or line 22. If zero or le	ess, ente	er -0	26	00
27	<b>Taxable benefits</b> . Subtract line 26 from line 24. If zero or less, enter -0			27	00
28	Enter \$3,000 (\$6,000 if two or more qualifying persons)				00
29	Add line 25 and line 26			29	00
30	Subtract the amount on line 29 from the amount on line 28. If zero or less, stop. You				
	<b>Exception</b> – If you paid 2015 expenses in 2016, see instructions for line 11			30	00
31	Complete Side 1, Part III, line 2. Add the amounts in column (e) and enter the total h	ere		31	00
32	Enter the amount from your federal Form 2441, Part III, line 31			32	00
33	Enter the smaller of line 30, line 31, or line 32. Also, enter this amount on Side 1, Pa	rt III, Iir	ne 3 and		
	complete line 4 through line 12			33	00
Wo	rksheet – Credit for 2015 Expenses Paid in 2016				
	Enter your 2015 qualified expenses paid in 2015. If you did not claim the credit for	hese ex	penses on your 2015		
	tax return, get and complete a 2015 form FTB 3506 for these expenses. You may no				. 1
2.	Enter your 2015 qualified expenses paid in 2016		-		
	Add the amounts on line 1 and line 2				
4.	Enter \$3,000 if care was for one qualifying person (\$6,000 for two or more)				
5.	Enter any dependent care benefits received for 2015 and excluded from your incom				
	(from your 2015 form FTB 3506, Part IV, line 26)				5
6.	Subtract amount on line 5 from amount on line 4 and enter the result				. 6
7.	Compare your and your spouse's/RDP's earned income for 2015 and enter the sma	ller amo	ount		. 7
8.	If filing a joint tax return, compare the amounts on line 3, line 6, and line 7 and enter	r the <b>sn</b>	nallest amount. If not filing		
	a joint tax return, enter your earned income				. 8
9.	Enter the amount from your 2015 form FTB 3506, Side 1, Part III, line 6				9
10.					
	your credit by any previous year's expenses	-			. 10
11.	Enter your 2015 federal adjusted gross income (AGI) (from your 2015 Form 540, lii				
	or Long Form 540NR, line 13)		11		
12.					
13.	Multiply line 10 by line 12				
14.	,				
15.	Multiply line 13 by line 14. Enter the result here and on your 2016 form FTB 3506, S	oiae 1, F	'art III, IINE 11		15

## 2016 Instructions for Form FTB 3506

**Child and Dependent Care Expenses Credit** 

### **General Information**

Attach the completed form FTB 3506, Child and Dependent Care Expenses Credit, to your Form 540. California Resident Income Tax Return, or Long Form 540NR, California Nonresident or Part-Year Resident Income Tax Return, if you claim the child and dependent care expenses credit.

For taxable years beginning on and after January 1, 2011 the child and dependent care expenses credit is nonrefundable.

Registered Domestic Partners (RDP) - For purposes of California income tax, references to a spouse, husband, or wife also refer to a California RDP, unless otherwise specified. When we use the initials RDP, they refer to both a California registered domestic "partner" and a California registered domestic "partnership," as applicable. For more information on RDPs, get FTB Pub. 737, Tax Information for Registered Domestic Partners.

## A Purpose

You may qualify to claim the 2016 credit for child and dependent care expenses, if you (and your spouse/RDP) paid someone in California to care for your child or other qualifying person while you worked or looked for employment. You must have earned income to do so. If you qualify to claim the credit, use form FTB 3506 to figure the amount of your credit.

If you received dependent care benefits for 2016 but do not qualify to claim the credit, you are not required to complete form FTB 3506. For additional definitions, requirements, and instructions, get federal Form 2441, Child and Dependent Care Expenses.

### Differences in California and Federal Law

The differences between California and federal law are as follows:

- California allows this credit only for care provided in California.
- If you were a nonresident, you must have earned wages from working in California or earned self-employment income from California business activities.
- The California credit is a percentage of the federal credit.
- RDPs may file a joint California return and claim this credit. For more information, get FTB Pub. 737.

#### **Qualifications**

You may take the credit if all eight of the following apply.

- 1. If you are married or an RDP, you must file a joint tax return. For an exception, see Section E, Married Persons or RDPs Filing Separate Returns.
- 2. Care must be provided in California for one or more qualifying persons. See Section D, Qualifying Person Defined.
- 3. You paid for care so you (and your spouse/RDP) could work or look for work. However, if you did not find a job and have no earned income, you do not qualify for the credit. If your spouse/RDP was a student or disabled, see the instructions for Part III, line 5.
- 4. You (and your spouse/RDP) must have earned income (wages or selfemployment income) during the year. See the instructions for Part III, line 4, for more information on earned income.
- 5. You and the qualifying person(s) live in the same home for more than
- 6. The person who provided care was not your spouse/RDP, the parent of your qualifying child, or a person for whom you can claim a dependent exemption. If your child provided the care, the child must have been age 19 or older by the end of 2016.
- You report the required information about the care provider(s) in Part II, line 1, and the information about the qualifying person(s) in Part III, line 2.
- Your federal adjusted gross income is \$100,000 or less.

## **Qualifying Person Defined**

#### **Rules for Most People**

A qualifying person is:

- 1. A child under age 13 who meets the requirements to be your dependent as a Qualifying Child. A child who turned 13 during the year qualifies only for the part of the year when he or she was 12 years old; or
- Your spouse/RDP who was physically or mentally incapable of self-care: or
- Any person who was physically or mentally incapable of self-care and either:
  - Was your dependent.
  - Would have been your dependent except that:
    - i. He or she received gross income of \$4,050 or more.
    - ii. He or she filed a joint tax return.
    - iii. You, or your spouse/RDP if filing a joint tax return, could be claimed as a dependent on someone else's 2016 tax return.

#### Qualifying Child

A Qualifying Child is a child who meets all of the following tests:

- Relationship Test The child must be your son, daughter, stepchild, adopted child, eligible foster child, brother, sister, half-brother, half-sister, stepbrother, stepsister, or a descendant of one of these. An adopted child includes a child who has been lawfully placed with you for legal adoption even if the adoption is not yet final. An eligible foster child must be placed with you by an authorized placement agency or by a court.
- Age Test For the purposes of qualifying for the Child and Dependent Care Expenses Credit, the child must be under 13.
- Residency Test The child must live with you for more than half the
- Support Test The child must not have provided more than half of his or her own support.
- Joint Return Test The child must not have filed a joint federal or state income tax return with his or her spouse/RDP.
- Citizenship Test The child must be a citizen or national of the U.S. or a resident of the U.S., Canada, or Mexico.

#### Tie-Breaker Rules: Qualifying Child of More Than One Person\* If an individual may be claimed as a qualifying child by two or more taxpayers for the same taxable year, the following rules apply: Then the child will be treated as the qualifying If... child of the... Only one of the Parent. persons is the child's parent Both of the persons Parent with whom the child lived for the longer period are the child's parent of time during the year. but they do not file a If the child lived with both parents for the same ioint return amount of time, the parent who had the higher adjusted gross income for the year. Person with the highest adjusted gross income (AGI) The child's parents can claim the child of all persons claiming the child, but only if that as a qualifying person's AGI is higher than the highest AGI of any of person but neither the child's parents. parent does Person with the highest adjusted gross income of all No parent can claim the child as a persons claiming the child. qualifying child

\*These rules assume all other qualifying child requirements are satisfied.

Divorced, RDP Terminated, Separated, or Never-Married Parents For divorced, RDP terminated, separated, or never-married parents, special rules apply in determining if your child meets the requirements to be your qualifying person. When parents file separate returns, only one parent qualifies to claim a child as a qualifying person.

Even if both parents pay for child care for the same child, both parents cannot qualify for the credit. Some custody agreements designate which parent is entitled to the credit. However, the designated parent must meet all the qualifications in Section C, Qualifications, to claim the credit. To verify that your child meets the requirements to be your qualifying person, use the table below.

RULES FOR DIVORCED, RDP TERMINATED, SEPARATED, OR NEVER-MARRIED PARENTS						
IF	AND	THEN				
ALL <b>four</b> of the following apply:  1. Your child was under 13 and/or physically or mentally incapable of self-care when the care was provided. Children turning 13 during	You were the custodial parent and you can claim the dependent exemption credit for the child.	The child is your qualifying person.				
the year qualify only for the part of the year they were 12 years old.  2. One of the following applies a. You are divorced, legally separated, or have terminated a registered domestic partnership.  b. You are separated under a written separation agreement.  c. You and the other parent lived apart at all times during the last 6 months of the year. (This includes parents never married to each other.)  3. One or both parents had custody of the child for more	You were the custodial parent and under the provisions of a decree of divorce, legal separation, termination of registered domestic partnership, or a written separation agreement, the noncustodial parent claimed the dependent exemption credit, or you signed a statement releasing the dependent exemption credit to the noncustodial parent.	The child is your qualifying person.				
than half the year. 4. One or both parents provided more than half the child's support for the year.	You are <b>not</b> the custodial parent.	The child is <b>not</b> your qualifying person.				
One or more of the four statements above do not apply.		Use the "Rules for Most People" in Section D.				

**Custodial Parent and Noncustodial Parent.** The custodial parent is the parent with whom the child lived for the greater number of nights during the year. The other parent is the noncustodial parent. If the child lived with each parent for an equal number of nights during the year, the custodial parent is the parent with the higher adjusted gross income.

Parent Works at Night. If, due to a parent's night-time work schedule, a child lives for a greater number of days, but not nights, with the parent who works at night, that parent is treated as the custodial parent. On a school day, the child is treated as living at the primary residence registered with the school.

## E Married Persons or RDPs Filing Separate Tax Returns

Generally, if you are married or an RDP, you must file a joint tax return to claim the credit. However, you can take the credit on your separate tax return if:

- 1. You meet all three requirements below:
  - You lived apart from your spouse/RDP at all times during the last six months of 2016.
  - The qualifying person(s) lived in your home more than half of 2016.
  - · You provided over half the cost of keeping up your home.
- 2. You meet all the other qualifications in Section C, Qualifications.

#### **F** Nonresidents and Part-Year Residents

- You must complete and attach Schedule CA (540NR), California Adjustments – Nonresidents or Part-Year Residents, to your tax return, Long Form 540NR. If Part I of Schedule CA (540NR) is not fully completed, we may disallow your credit.
- Nonresidents must have earned income from California sources to qualify for the credit. A nonresident servicemember's military wages are considered earned income from a California source for the purpose of qualifying for the credit.
- Part-year residents must have earned income while a California resident or earned income from California sources while a nonresident to qualify for the credit.

## **G** Military Personnel

For the purposes of this credit, active duty pay is considered earned income from California sources, regardless of whether the servicemember is domiciled in California. The federal Military Spouses Residency Relief Act may affect the credit requirements for spouses of military servicemembers. For more information, get FTB Pub. 1032, Tax Information for Military Personnel.

## **Specific Line Instructions**

## Part I, Unearned Income and Other Funds Received in 2016

List the source and amount of **any** money you received in 2016 that is not included in your earned income (Part III, line 4 and line 5) but that was used to support your household. Include child support, property settlements, public assistance benefits, court awards, inheritances, insurance proceeds, pensions and annuities, social security payments, workers' compensation, unemployment compensation, interest, and dividends.

## Part II, Persons or Organizations Who Provided the Care in California

#### Line 1

Complete line 1a through line 1g for each person or organization that provided the care in California. Only care provided in California qualifies for the credit. Use federal Form W-10, Dependent Care Provider's Identification and Certification, or any other source listed in the instructions for federal Form W-10 to get the information from your care provider. If your provider does not give you the information, complete as much of the information as possible and explain that your provider did not give you the information you requested.

If you do not give correct and complete information, we may disallow your credit unless you can show you used due diligence in trying to get the required information.

## Lines 1a through Line 1c

Enter your California care provider's complete name (or business name), address, and telephone number (including the area code). If you do not give complete information, we may disallow your credit. We may contact your care provider to verify the information you provide.

If you were covered by your employer's dependent care plan and your employer furnished the care (either at your workplace or by hiring a care provider), enter your employer's name on line 1a. Next, enter "See W-2" on line 1b. Complete line 1c through line 1f. Then leave line 1g blank. But, if your employer paid a third party (not hired by your employer) on your behalf to provide care, you must provide information on the third party on line 1a through line 1g.

#### Line 1d

For each care provider, check one box indicating whether the care provider is a person or organization.

#### Line 1e

If your care provider is	Then enter on line 1e
An individual	The provider's social security number (SSN) or Individual Taxpayer Identification Number (ITIN).
Not an individual	The provider's federal employer identification number (FEIN).
A tax-exempt organization	"Tax-exempt."

### Line 1f

Enter the complete physical address where the care was provided. A post office box is not acceptable. If you do not provide correct or complete information, your credit may be disallowed. Only care provided in California qualifies for the credit.

## Line 1g

Enter the total amount you actually paid in 2016 to your care provider for care provided in California. Also include amounts your employer paid to a third party on your behalf. It does not matter when the expenses were incurred. **Do not** reduce this amount by any reimbursement you received.

We may ask you to provide proof of payment. Cash payments without verifiable documentation may not be accepted.

## Part III, Credit for Child and Dependent Care **Expenses**

#### Line 2

Complete column (a) through column (e) for each qualifying person for whom care was provided in California. If claiming more than three qualifying persons, attach a sheet of paper to your tax return with the required information and write "see attached." Write your name and SSN or ITIN on the sheet.

#### Column (a)

Enter each qualifying person's name.

Enter each qualifying person's SSN. Verify that the name and SSN match the qualifying person's social security card to avoid the reduction or disallowance of your credit. If the person was born in, and later died in, 2016, and does not have a SSN, enter "Died" in column (b) and attach a copy of the person's birth and death certificates.

Enter the qualifying person's date of birth (mm/dd/yyyy) in the space provided or if the qualifying person is disabled (physically or mentally incapable of self-care), check the "Yes" box. Incomplete information could result in a delay or disallowance of your credit.

#### Column (d)

If you shared custody of the qualifying person(s), enter the percentage of time you possessed physical custody during 2016. If you have 50% or less physical custody of your child, you do not qualify for the credit.

#### Column (e)

Enter the qualified expenses you incurred and paid in 2016 for the qualifying person(s). Include only the qualified expenses for care provided in California. If the child turned 13 years old during the year, include only the qualified expenses for the part of the year the child was 12 years old.

Do not include in column (e) qualified expenses:

- You incurred in 2016 but did not pay until 2017. You may be able to use these expenses to increase your 2017 credit.
- You incurred in 2015 but did not pay until 2016. Instead, see instructions
- You prepaid in 2016 for care to be provided in 2017. These expenses may only be used to figure your 2017 credit.

A qualified expense does not include the amount you paid for education (school tuition) or the amount you received through a subsidy program.

Qualified Expenses are amounts paid for the care of your qualifying person while you worked or looked for work.

#### Qualified expenses include: Qualified expenses do not include: The cost of care for the Child support payments.

- qualifying person's well-being and protection. If care was provided by a dependent care center, the center must meet all applicable state and local regulations.
- Cost of pre-school or similar program below the kindergarten
- Day camp, even if it specialized in a particular activity, such as
- Payments made to the parent of your qualifying child.
- Payments made to your spouse/
- Payments made to your child who is under age 19 at the end of the year, even if he or she is not your dependent.
- Payments made to a dependent for whom you (or your spouse/ RDP) can claim a dependent exemption.
- Expenses paid by or reimbursed through a subsidy program.
- Cost for education (school tuition) at the kindergarten level and above.
- Overnight camp.

### Line 4

#### Earned income includes:

- Wages, salary, tips, and other taxable employee compensation, as well as, military compensation including compensation for service • in a combat zone.
- Net earnings from self-employment.
- Strike benefits.
- Disability payments you report as wages.
- Active duty pay received by servicemembers of the armed forces is considered earned income regardless of whether the servicemember is domiciled in this state or elsewhere.

#### Earned income does not include:

- Pensions or annuities
- Social security payments Workers' compensation
- Interest
- Dividends
- Capital gains
- Unemployment compensation
- Public assistance
- California service income excluded under the Military Spouses Residency Relief Act.

#### Nonresidents and Part-Year Residents Only: Earned income from California sources includes:

- Wages, salary, tips, and other taxable employee compensation for working in California, as well as, military compensation including compensation for service in a combat zone.
- Net earnings from self-employment from California business activities.
- Strike benefits related to California employment.
- Disability payments you report as California wages.
- Active duty pay received by servicemembers of the armed forces is considered earned income regardless of whether the servicemember is domiciled in this state or elsewhere.

#### Earned income does not include:

- Pensions or annuities
- Social security payments Workers' compensation
- Interest
- Dividends
- Capital gains
- Unemployment compensation
- Public assistance
- California service income excluded under the Military Spouses Residency Relief Act.

#### Line 5

#### Spouse/RDP Who Was a Student or Disabled

Your spouse/RDP was a **student** if he or she was enrolled as a full-time student at a school during any 5 months of 2016. A school does not include a night school or correspondence school.

Your spouse/RDP was **disabled** if he or she was not capable of self-care. Figure your spouse's/RDP's earned income on a monthly basis.

For each month your spouse/RDP was a full-time student or disabled, enter on line 5 the larger of the following:

- Your spouse's/RDP's actual earned income for that month.
- \$250 (\$500, if you have 2 or more qualifying persons).

If, in the same month, both you and your spouse/RDP qualified as either full-time students or disabled, only one of you receive treatment as having earned income of \$250 (or \$500) in that month. For any month that your spouse/RDP was not a full-time student or disabled, use your spouse's/RDP's actual earned income for that month.

### Line 7

Use the chart below to determine the decimal amount to enter on line 7. Your federal adjusted gross income (AGI) is on Form 540, line 13 or Long Form 540NR, line 13. For military personnel domiciled outside of California, use your federal AGI less your military pay to determine the decimal amount to enter on line 7.

lf your Federal AGI is: Over	But not over	The decimal amount on Line 7 is:
\$0	\$15,000	.35
15,000	17,000	.34
17,000	19,000	.33
19,000	21,000	.32
21,000	23,000	.31
23,000	25,000	.30
25,000	27,000	.29
27,000	29,000	.28
29,000	31,000	.27
31,000	33,000	.26
33,000	35,000	.25
35,000	37,000	.24
37,000	39,000	.23
39,000	41,000	.22
41,000	43,000	.21
43,000	No limit	.20

### Line 9

Use the chart below to determine the decimal amount to enter on line 9. For military personnel domiciled outside of California, use your federal AGI less your military pay to determine the decimal amount to enter on line 9.

If your federal AGI from For line 13 or Long Form 540N	rm 540, R, line 13 is:	The decimal amount to enter on Line 9 is:
\$40,000 or less Over \$40,000 but not over		.50 .43
Over \$70,000 but not over	<sup>-</sup> \$100,000	.34
Over \$100,000	Stop. You do not qua	alify for this credit.

#### Line 11

If you had qualified expenses for care that was provided in 2015 that you paid for in 2016, you may be able to increase your credit for 2016. Complete the Worksheet on Side 2 of form FTB 3506. See Worksheet instructions on this page.

## **Part IV, Dependent Care Benefits**

#### Line 13

Dependent care benefits are:

- Amounts an employer paid directly to you (or your spouse/RDP), or to your care provider for the care of your qualifying person(s), while you worked.
- A day-care facility provided by your employer.
- · Generally deducted from your salary.
- Shown in box 10 of your 2016 Form(s) W-2.

#### Line 14

Enter the amount from federal Form 2441, line 13.

#### Line 15

If you had a flexible spending account, any amount included on line 13 that you did not receive because you did not incur the expense is considered forfeited. **Do not** include amounts you expect to receive at a future date.

#### Line 17

Enter the total of all qualified expenses incurred in 2016. It does not matter when the expenses were paid.

A qualified expense does not include the amount you paid for education (school tuition) or the amount you received through a subsidy program.

**Example**: You received \$2,000 cash under your employer's dependent care plan for 2016. The \$2,000 is shown in box 10 of your Form W-2. You incurred \$900 of qualified expenses in 2016 for the care of your 3-year-old dependent child. Enter \$900 on line 17, but report the entire \$2,000 on line 13.

For all other lines, follow specific line instructions on the form. For additional information, get federal Form 2441 or federal Publication 503, Child and Dependent Care Expenses.

#### Line 20

If you are married or an RDP filing a separate return and you meet the requirements of Section E, Married Persons Filing Separate Returns, item 1, then enter your earned income from line 19. On line 22, enter \$5,000.

If you were married or an RDP and filed a separate return but did not meet the requirements of Section E, Married Persons Filing Separate Returns, item 1, then enter **your spouse's/RDP's earned income**. If your spouse/RDP was a student or disabled in 2016, see the instructions for line 5. On line 22, enter \$2,500.

## Worksheet – Credit for 2015 Expenses Paid in 2016

You will need a copy of your 2015 California tax return to complete the worksheet.

#### Line 12 and line 14

You need the 2015 form FTB 3506 instructions to complete the Credit for 2015 Expenses Paid in 2016 Worksheet, on Side 2. Forms are available at **ttb.ca.gov** or by calling 800.338.0505.

### Line 12

Enter the decimal amount from the chart in the line 7 instructions of the **2015** form FTB 3506 that corresponds to your **2015** federal adjusted gross income.

#### Line 14

Enter the decimal amount from the chart in the line 9 instructions of the **2015** form FTB 3506 that corresponds to your **2015** California adjusted gross income.

TAXABLE YEAR

FORM

## 2016 California Earned Income Tax Credit

3514

Name(s) as shown on tax return	540 ZEZ OF LONG OF SHORE FORM 540	JNH	SSN
Before you begin:			
If you claim the EITC even though you know	ow you are not eligible, you may no	t be allowed to take the credit for up t	o 10 years.
Follow Step 1 through Step 6 in the insthe credit.	structions to determine if you mee	et the requirements, to complete th	is form, and to figure the amount of
If you are claiming the California Earned I on your California Form 540, Form 540 2	, , , ,	provide your date of birth (DOB), and	spouse's/RDP's DOB if filing jointly,
Part I Qualifying Information See	e Specific Instructions.		
1 a Has the Internal Revenue Service (I	RS) previously disallowed your fed	eral Earned Income Credit (EIC)?	✓ Yes No
<b>b</b> Has the Franchise Tax Board (FTB)	previously disallowed your Californ	ia EITC?	● Yes No
2 Federal AGI (federal Form 1040, line 3	38; Form 1040A, line 22; or Form 10	140EZ, line 4)	● 2
3 Federal EIC (federal Form 1040, line 6	66a; Form 1040A, line 42a; or Form	1040EZ, line 8a)	• 3
Part II Investment Income Informa	tion		
4 Investment Income. See instructions	for Step 2 – Investment Income		• 4
Part III Qualifying Child Information	· · · · · · · · · · · · · · · · · · ·		1-12-2
You must complete Part I and Part II befor		aiming a qualifying child, skip Part II	II and go to Step 4 in the instructions.
Qualifying Child Information	Child 1	Child 2	Child 3
<b>5</b> First name	. •		
6 Last name	. •		
7 SSN	. •		•
8 Date of birth (mm/dd/yyyy). If born			
after 1997 <b>and</b> the child is younger than you (or your spouse/RDP, if			
filing jointly), skip line 9a and line 9b;			
go to line 10	. •		
<b>9 a</b> Was the child under age 24 at the end of 2016, a student,			
and younger than you (or your			
spouse/RDP, if filing jointly)? If			
yes, go to line 10. If no, go to line 9b. See instructions	. • Yes No	● ☐ Yes ☐ No	● □ <sub>Yes</sub> □ <sub>No</sub>
<b>b</b> Was the child permanently and	. • • 103 • 100	0 103 110	
totally disabled during any part			
of 2016? If yes, go to line 10. If no, stop here. The child is not a			
qualifying child	.   Yes No		● ☐ Yes ☐ No
			·

		Child 1	Child 2	Child 3
10	Child's relationship to you. See instructions		•	•
11	Number of days child lived with you in California during 2016.  Do not enter more than 366 days.  See instructions		•	•
12	a. Child's physical address during 2016 (number, street, and apt. no./ste. no.). See instructions		•	•
	<b>b.</b> City		<ul><li></li></ul>	
	<b>c.</b> State		•	•
	<b>d.</b> ZIP code		<ul><li></li></ul>	<ul><li></li></ul>
Pa	rt IV California Earned Income			
13	Wages, salaries, tips, and other employe	ee compensation, subject to Californ	nia withholding. See instructions	• 13
14	Prison inmate wages. See instructions.			<b>● 14</b>
15	Pension or annuity from a nonqualified See instructions.	·	•	
16	California Earned Income. Subtract line	e 14 and line 15 from line 13		● 16 .00
Pa	rt V California Earned Income Tax	Credit (Complete Step 6 in the	instructions.)	
17	<b>California EITC.</b> Enter amount from Cal This amount should also be entered on Line 85; or Form 540 2EZ, Line 23	Form 540, line 75; Form 540NR Lon	ng, Line 85; Form 540NR Short,	• 17

This space reserved for 2D barcode

## 2016 Instructions for Form FTB 3514

#### California Earned Income Tax Credit

References in these instructions are to the Internal Revenue Code (IRC) as of January 1, 2015, and to the California Revenue and Taxation Code (R&TC).

## **General Information**

In general, for taxable years beginning on or after January 1, 2015, California law conforms to the IRC as of January 1, 2015. However, there are continuing differences between California and federal law. When California conforms to federal tax law changes, we do not always adopt all of the changes made at the federal level. For more information, go to **ftb.ca.gov** and search for **conformity**. Additional information can be found in FTB Pub. 1001, Supplemental Guidelines to California Adjustments, the instructions for California Schedule CA (540 or 540NR), and the Business Entity tax booklets.

The instructions provided with California tax forms are a summary of California tax law and are only intended to aid taxpayers in preparing their state income tax returns. We include information that is most useful to the greatest number of taxpayers in the limited space available. It is not possible to include all requirements of the California Revenue and Taxation Code (R&TC) in the instructions. Taxpayers should not consider the instructions as authoritative law.

For taxable years beginning on or after January 1, 2015, the refundable California Earned Income Tax Credit (EITC) is available to taxpayers who earned wage income in California. This credit is similar to the federal Earned Income Credit (EIC) but with different income limitations. EITC reduces your California tax obligation, or allows a refund if no California tax is due. You may qualify if you have earned income of less than \$14,162. You do not need a child to qualify, but must file a California tax return to claim the credit and attach a completed form FTB 3514.

#### Registered Domestic Partners (RDPs)

For purposes of California income tax, references to a spouse, husband, or wife also refer to a California registered domestic partner (RDP), unless otherwise specified. When we use the initials RDP they refer to both a California registered domestic "partner" and a California registered domestic "partnership," as applicable. For more information on RDPs, get FTB Pub. 737, Tax Information for Registered Domestic Partners.

### **A** Purpose

You may qualify to claim the 2016 California EITC if you (and your spouse/RDP) earned wage income in California. You do not need a child to qualify. Use form FTB 3514 to determine whether you qualify to claim the credit, provide information about your qualifying children, if applicable, and to figure the amount of your credit.

#### **B** Differences in California and Federal Law

The differences between California and federal law are as follows:

- California allows this credit for wage income earned in California (wages, salaries, tips and other employee compensation) that is subject to California withholding.
- California does not allow the credit for self-employment income.
- If you were a nonresident, you must have earned income from working in California.
- Both your earned income and federal adjusted gross income (AGI) must be less than \$53,505 to qualify for the federal credit, and less than \$14,162 to qualify for the California credit.
- You may elect to include all of your (and/or all of your spouse/RDP's
  if filing jointly) nontaxable military combat pay in earned income for
  California purposes, whether or not you elect to include it for federal
  purposes. Get FTB Pub. 1032, Tax Information for Military Personnel,
  for special rules that apply to military personnel claiming the EITC.

## **Specific Instructions**

If certain requirements are met, you may claim the EITC even if you do not have a qualifying child. The amount of the credit is greater if you have a qualifying child, and increases with each child that qualifies, up to a maximum of three children. Follow Step 1 through Step 6 below to determine if you qualify for the credit and to figure the amount of the credit.

If your EITC was reduced or disallowed for any reason other than a math or clerical error and you now want to take the EITC then answer yes on line 1b within the form and follow Step 1 through Step 6 below to determine if you qualify for the credit.

Attach the completed form FTB 3514, California Earned Income Tax Credit, to your Form 540 or 540 2EZ, California Resident Income Tax Return; or Long or Short Form 540NR, California Nonresident or Part-Year Resident Income Tax Return, if you claim the California EITC.

### **Step 1 Qualifications for All Filers**

a. Federal AGI

If, in taxable year 2016:

- 2 or more qualifying children lived with you, is the amount on federal Form 1040, line 38; or federal Form 1040A, line 22, less than \$14 162?
- 1 qualifying child lived with you, is the amount on federal Form 1040, line 38; or federal Form 1040A, line 22, less than \$10.088?
- No qualifying children lived with you, is the amount on federal Form 1040, line 38; federal Form 1040A, line 22; or federal Form 1040EZ, line 4, less than \$6,718?

Yes Continue.

No Stop here, you cannot take the credit.

b. Do you, and your spouse/RDP if filing a joint return, have a social security number (SSN) that allows you to work and is valid for EITC purposes? See "Valid SSN" section within Step 3, Qualifying Child, for a full definition.

Yes Continue.

**No** Stop here, you cannot take the credit.

c. Is your filing status married filing separately?

Yes Stop here, you cannot take the credit.

No Continue.

d. Are you filing federal Forms 2555, Foreign Earned Income or 2555-EZ, Foreign Earned Income Exclusion (relating to foreign earned income)?

**Yes** Stop here, you cannot take the credit.

No Continue.

e. Were you or your spouse/RDP a nonresident alien for any part of 2016?

Yes If your filing status is married filing jointly, continue. Otherwise, stop; you cannot take the EITC.

No Continue.

f. If you are filing a Long or Short Form 540NR, did you and your spouse/RDP live in California for at least 184 days?

**Yes** Continue.

**No** Stop here, you cannot take the credit.

g. Complete line 1, line 2, and line 3 on the form. Then go to Step 2.

### **Step 2 Investment Income**

If you are filing Form 540 2EZ or Short Form 540NR complete Worksheet 1. If you are filing Form 540 or Long Form 540NR complete Worksheet 2.

	Worksheet 1 – Investment Income
	Form 540 2EZ and Short Form 540NR Filers
Form add a	ble interest. Enter the amount from 540 2EZ, line 10. Short Form 540NR filers and enter the amounts from federal 1099-INT, box 1
2 Nonta amou box 8	axable interest. Add and enter the unts from federal Form 1099-INT, box 3 and 8, and the amount from federal 1099-DIV, box 10
3 Divid	ends. Enter the amount from 540 2EZ, line 11
	al gain net income. Enter the amount Form 540 2EZ, line 134
5 Inves	stment Income. Add line 1, line 2, and line 4. Enter the amount here
<b>6</b> Is the	amount on line 5 more than <b>\$3,471?</b>
Yes No	Stop here, you cannot take the credit. Enter the amount from line 5 on form FTB 3514, line 4. Go to Step 3.

#### Form 540 and Long Form 540NR Filers **Interest and Dividends** 1 Add and enter the amounts from Schedule CA (540) or Schedule CA (540NR), line 8(a), column A 2 Enter the amount from form FTB 3803, Parents' Election to Report Child's Interest and Dividends, line 1b..... 2 \_ **3** Enter the amount from Schedule CA (540) or Schedule CA (540NR), line 9(a), column Á minus 4. Enter any amounts from form FTB 3803 for child's interest and dividends included on Schedule CA (540) or Schedule CA (540NR), line 21, column A minus line 21(f) column B **Capital Gain Net Income 5** Enter the amount from Schedule CA (540) or Schedule CA (540NR), line 13, column A minus column B plus column C. If the result is less than zero, enter -0-......5 **6** Enter the gain from Schedule D-1 Sales of Business Property, line 7. If the amount on that line is a loss, enter -0-. (But, if you completed Schedule D-1, line 8 and line 9, enter the amount from line 9 instead). . . . 6 \_ 7 Subtract line 6 of this worksheet from line 5 of this worksheet. (If the result is less than zero, **Passive Activities 8** Enter the total of net income from passive activities included on Schedule CA (540) or Schedule CA (540NR), line 17, column A minus column B plus column C..... 8 \_\_\_ Other Activities 9 Enter any income from the rental of personal property included on Schedule CA (540) or Schedule CA (540NR), line 21, column A minus line 21(f) column B plus line 21(f) column C. If the result is zero or less, enter -0-..... 9 **10** Enter any expenses related to the rental of personal property included as a write-in adjustment on Schedule CA(540) or Schedule CA (540NR), line 36, column À minus column B plus 11 Subtract line 10 of this worksheet from line 9 of this worksheet. (If the result is less than zero, Investment Income **12** Add the amounts on lines 1, 2, 3, 4, 7, 8, and 11. Enter the total. This is your investment income . . . . . . . . . . . . . . . . 12 **13** Is the amount on line 12 more than **\$3,471**? Stop here, you cannot take the credit. No Enter the amount from line 12 on form FTB 3514, line 4. Go to Step 3.

Worksheet 2 - Investment Income

### **Step 3 Qualifying Child**

#### **Qualifying Child Definition**

A qualifying child for the EITC is a child who meets the following conditions:

- Is your son, daughter, stepchild, foster child, brother, sister, stepbrother, stepsister, half brother, half sister, or a descendant of any of them (for example, your grandchild, niece, or nephew).
- Is under age 19 at the end of 2016 and younger than you (or your spouse/RDP, if filing jointly), or under age 24 at the end of 2016, a student, and younger than you (or your spouse/RDP, if filing jointly), or any age and permanently and totally disabled.
- Is not filing a joint return for 2016 or is filing a joint return for 2016 only to claim a refund of withheld income tax or estimated tax paid. Get federal Publication 596, Earned Income Credit, for examples.
- Lived with you in California for more than half of 2016. If the child did not live with you for the required time, see exceptions in the instructions for line 11.

**Note.** If the child was married or meets the conditions to be a qualifying child of another person (other than your spouse/RDP if filing a joint return), special rules apply. Get federal Publication 596 for more information.

#### **Qualifying Child Questionnaire**

a. Do you have at least one child who meets the conditions to be your qualifying child?

Yes Continue. No Go to Step 4.

b. Are you filing a joint return for 2016?

Yes Complete form FTB 3514, Part III, line 5 through line 12. Go to Step 5.

No Continue.

c. Could you be a qualifying child of another person for 2016? (Answer "No" if the other person is not required to file, and is not filing, a 2016 tax return or is filing a 2016 return only to claim a refund of withheld income tax or estimated tax paid. Get federal Publication 596 for examples.)

Yes Stop here, you cannot take the credit.

No Complete form FTB 3514, Part III, line 5 through line 12. Go to Step 5.

#### Line 7 - SSN

The child must have a valid SSN, as defined below, unless the child was born and died in 2016. If your child was born alive and died in 2016 and did not have an SSN, enter "Died" on this line and attach a copy of the child's birth certificate, death certificate, or hospital medical records or include it according to your software's instructions.

Valid SSN. For the EITC, a valid SSN is a number issued by the Social Security Administration unless "Not Valid for Employment" is printed on the social security card and the number was issued solely to allow the recipient of the SSN to apply for or receive a federally funded benefit. However, if "Valid for Work Only With DHS Authorization" is printed on the social security card, the SSN is valid for EITC purposes only as long as the DHS authorization is still valid.

An ITIN, Individual Taxpayer Identification Number or ATIN, Adoption Taxpayer Identification Number cannot be used to claim EITC. If you or your child has an ITIN or ATIN and later gets a SSN that is valid for employment, you may be able to file an amended return.

If you did not have an SSN by the due date of your 2016 return (including extensions), you cannot claim the EITC on either your original or an amended 2016 return, even if you later get an SSN. Also, if a child did not have an SSN by the due date of your return (including extensions), you cannot count that child as a qualifying child in figuring the EITC on either your original or an amended 2016 return, even if that child later gets an SSN.

Use Form 540X, Amended Individual Income Tax Return, to correct your return. Get Form 540X at **ftb.ca.gov**.

#### Line 9a - Student

A student is a child who during any part of 5 calendar months of 2016 was enrolled as a full-time student at a school, or took a full-time, on-farm training course given by a school or a state, county, or local government agency. A school includes a technical, trade, or mechanical school. It does not include an on-the-job training course, correspondence school, or school offering courses only through the Internet.

### Line 9b - Permanently and totally disabled

A person is permanently and totally disabled if, at any time in 2016, the person could not engage in any substantial gainful activity because of a physical or mental condition and a doctor has determined that this condition (a) has lasted or can be expected to last continuously for at least a year, or (b) can be expected to lead to death.

#### Line 10 - Child's relationship to you

For additional information see qualifying child definition.

#### Line 11 – Number of days child lived with you

Enter the number of days the child lived with you in California during 2016. To qualify, the child must have the same principal place of residence in California as you for more than half of 2016, defined as 184 days or more. If the child was born or died in 2016 and your home was the child's home for more than half the time he or she was alive during 2016, enter "366." Do not enter more than 366 days. If the child did not live with you for the required time, temporary absences may count as time lived at home. For more information get federal Publication 596.

#### Line 12 – Child's physical address

Enter the physical address where the child resided during 2016. This should be the address of the principal place of residence in California where the child lived with you for more than half of 2016. If the child lived with you in California for more than half of 2016, but moved within California during this period, this should be the address of the principal place of residence that was shared the longest.

## Step 4 Filer Without a Qualifying Child

a. Is the amount on federal Form 1040, line 38; federal Form 1040A, line 22; or Form 1040EZ, line 4, less than \$6,718?

Yes Continue.

No Stop here, you cannot take the credit.

b. Were you (or your spouse/RDP if filing a joint return) at least age 25 but under age 65 at the end of 2016? (Answer "Yes" if you, or your spouse/RDP if filing a joint return, were born after December 31, 1951, and before January 2, 1992.) If your spouse/RDP died in 2016 (or if you are preparing a return for someone who died in 2016), get federal Publication 596 for more information before you answer.

Yes Continue.

No Stop here, you cannot take the credit.

c. Was your main home, and your spouse's/RDP's if filing a joint return, in California for more than half of 2016?

Yes Continue.

No Stop here, you cannot take the credit.

d. Are you filing a joint return for 2016? For more information get federal Publication 596.

**Yes** Skip questions e and f; go to Step 5.

No Continue

e. Could you be a qualifying child of another person for 2016? (Answer "No" if the other person is not required to file, and is not filing, a 2016 tax return or is filing a 2016 return only to claim a refund of withheld income tax or estimated tax paid. Get federal Publication 596 for examples.)

**Yes** Stop here, you cannot take the credit.

No Continue.

f. Can you be claimed as a dependent on someone else's 2016 tax return?

Yes Stop here, you cannot take the credit.

No Go to Step 5.

### Step 5 California Earned Income

Complete lines 13 through 16 to figure your California earned income. California earned income does not include self-employment income.

#### Line 13 – Wages, salaries, tips, and other employee compensation, subject to California withholding

Enter the amount from Form 540, line 12; Form 540 2EZ, line 9; Long Form 540NR, line 12; or Short Form 540NR, line 12. Exclude any Medicaid waiver payments, In Home Supportive Services (IHSS) payments, or IHSS supplementary payments that are nontaxable for federal purposes that are included on Form 540, line 12; Form 540 2EZ, line 9; Long Form 540NR, line 12; or Short Form 540NR, line 12.

If you elect to include your nontaxable military combat pay in earned income for California EITC purposes, include the amount from federal Form W-2, Wage and Tax Statement, Box 12, Code Q. If you are filing a joint return, both you and/or your spouse/RDP can elect to include your own nontaxable military combat pay for California EITC purposes. Each must include all of their nontaxable military combat pay, not just a portion of it. You may elect to include nontaxable military combat pay in earned income for California EITC purposes, whether or not you elect to include it for federal purposes.

#### Line 14 – Prison inmate wages

Enter the amount included on line 13, that you received for work performed while an inmate in a penal institution.

Line 15 – Pension or annuity from a nonqualified deferred compensation plan or a nongovernmental Section 457 plan Enter the amount included on line 13, that you received as a pension or annuity from a nonqualified deferred compensation plan or a nongovernmental Section 457 plan. This amount may be shown on Form W-2, box 11. If you received such an amount and box 11 is blank, contact your employer for the amount received as a pension or annuity.

After completing Step 5 go to Step 6.

## **Step 6 How to Figure the CA EITC**

60	mplete the California Earned Income Tax Credit Worksheet below.
Ca	alifornia Earned Income Tax Credit Worksheet
Pa	rt I – All Filers
1.	Enter your California earned income from form FTB 3514, line 16. If the amount is zero or less, stop here 1
2.	Look up the amount on line 1 in the EITC Table to find the credit. Be sure you use the correct column for the number of qualifying children you have. Enter the credit here
3.	Enter the amount from federal Form 1040, line 38; federal Form 1040A, line 22; or federal Form 1040EZ, line 4
4.	Are the amounts on lines 1 and 3 the same?
	Yes Skip line 5; and enter the amount from line 2 on line 6. No Go to line 5.
Pa	rt II – Filers who Answered "No" on Line 4
_	rt II – Filers who Answered "No" on Line 4 If you have:
_	
_	If you have:  • No qualifying children, is the amount on line 3 less than \$3,359?  • 1 qualifying child, is the amount on line 3 less than \$5,044?
5.	If you have:  No qualifying children, is the amount on line 3 less than \$3,359?  1 qualifying child, is the amount on line 3 less than \$5,044?  2 or more qualifying children, is the amount on line 3 less than \$7,081?  Yes Leave line 5 blank; enter the amount from line 2 on line 6.  No Look up the amount on line 3 in the EITC Table to find the credit. Be sure you use the correct column for the number of qualifying children you have. Enter the credit here

## **2016 Earned Income Tax Credit Table**

Caution: This is not a tax table. If you are married filing separately you do not qualify for this credit.

- 1. To find your credit, read down the "At least But not over" columns and find the line that includes the amount you were told to look up from your California Earned Income Tax Credit Worksheet.
- 2. Then, go to the column that includes the number of qualifying children you have. Enter the credit from that column on your California Earned Income Tax Credit Worksheet.

If the amount looking up the workshee	from	And your	number of c	qualifying ch	ildren is
At least	But Not Over	0	1 Your cred	2 lit is	3
\$1	\$50	2	7	9	10
51	100	5	22	26	29
101	150	8	36	43	48
151	200	11	51	60	67
201	250	15	65	77	86
251	300	18	80	94	105
301	350	21	94	111	125
351	400	24	109	128	144
401	450	28	123	145	163
451	500	31	137	162	182
501	550	34	152	179	201
551	600	37	166	196	220
601	650	41	181	213	239
651	700	44	195	230	258
701	750	47	210	247	278
751	800	50	224	264	297
801	850	54	239	281	316
851	900	57	253	298	335
901	950	60	267	315	354
951	1,000	63	282	332	373
1,001	1,050	67	296	349	392
1,051	1,100	70	311	366	411
1,101	1,150	73	325	383	431
1,151	1,200	76	340	400	450
1,201	1,250	80	354	417	469
1,251	1,300	83	369	434	488
1,301	1,350	86	383	451	507
1,351	1,400	89	398	468	526
1,401	1,450	93	412	485	545
1,451 1,501	1,500 1,550	96 99	426 441	502 519	564 584
1,551	1,600	102	455	536	603
1,601	1,650	106	470	553	622
1,651	1,700	109	484	570	641
1,701	1,750	112	499	587	660
1,751	1,800	115	513	604	679
1,801	1,850	119	528	621	698
1,851	1,900	122	542	638	717
1,901	1,950	125	556	655	737
1,951	2,000	128	571	672	756
2,001	2,050	132	585	689	775
2,051	2,100	135	600	706	794
2,101	2,150	138	614	723	813
2,151	2,200	141	629	740	832
2,201	2,250	145	643	757	851

If the amount	from				
the workshee	et is	And your n	umber of qua	alifying child	ren is
At	But Not	0	1	2	3
least	Over	4.40	Your credit		070
2,251	2,300	148	658	774	870
2,301	2,350	151	672	791	890
2,351	2,400	154	687	808	909
2,401	2,450	158	701	825	928
2,451	2,500	161	715	842	947
2,501	2,550	164	730	859	966
2,551	2,600	167	744	876	985
2,601	2,650	171	759	893	1,004
2,651	2,700	174	773	910	1,023
2,701	2,750	177	788	927	1,043
2,751	2,800	180	802	944	1,062
2,801	2,850	184	817	961	1,081
2,851	2,900	187	831	978	1,100
2,901	2,950	190	845	995	1,119
2,951	3,000	193	860	1,012	1,138
3,001	3,050	197	874	1,029	1,157
3,051	3,100	200	889	1,046	1,176
3,101	3,150	203	903	1,063	1,196
3,151	3,200	206	918	1,080	1,215
3,201	3,250	210	932	1,097	1,234
3,251	3,300	213	947	1,114	1,253
3,301	3,350	216	961	1,131	1,272
3,351	3,400	217	976	1,148	1,291
3,401	3,450	214	990	1,165	1,310
3,451	3,500	211	1,004	1,182	1,329
3,501	3,550	208	1,019	1,199	1,349
3,551	3,600	204	1,033	1,216	1,368
3,601	3,650	201	1,048	1,233	1,387
3,651	3,700	198	1,062	1,250	1,406
3,701	3,750	195	1,077	1,267	1,425
3,751	3,800	191	1,091	1,284	1,444
3,801	3,850	188	1,106	1,301	1,463
3,851	3,900	185	1,120	1,318	1,482
3,901	3,950	182	1,134	1,335	1,502
3,951	4,000	178	1,149	1,352	1,521
4,001	4,050	175	1,163	1,369	1,540
4,051	4,100	172	1,178	1,386	1,559
4,101	4,150	169	1,192	1,403	1,578
4,151	4,200	165	1,207	1,420	1,597
4,201	4,250	162	1,221	1,437	1,616
4,251	4,300	159	1,236	1,454	1,635
4,301	4,350	156	1,250	1,471	1,655
4,351	4,400	152	1,265	1,488	1,674
4,401	4,450	149	1,279	1,505	1,693
4,451	4,500	146	1,293	1,522	1,712

## **2016 Earned Income Tax Credit Table**

Caution: This is not a tax table. If you are married filing separately you do not qualify for this credit.

- 1. To find your credit, read down the "At least But not over" columns and find the line that includes the amount you were told to look up from your California Earned Income Tax Credit Worksheet.
- 2. Then, go to the column that includes the number of qualifying children you have. Enter the credit from that column on your California Earned Income Tax Credit Worksheet.

If the amount looking up the workshed	from	And your n	umber of qu	alifying child	ren is
At	But Not	0	1	2	3
least	Over		Your credit	is	
4,501	4,550	143	1,308	1,539	1,731
4,551	4,600	139	1,322	1,556	1,750
4,601	4,650	136	1,337	1,573	1,769
4,651	4,700	133	1,351	1,590	1,788
4,701	4,750	130	1,366	1,607	1,808
4,751	4,800	126	1,380	1,624	1,827
4,801	4,850	123	1,395	1,641	1,846
4,851	4,900	120	1,409	1,658	1,865
4,901	4,950	117	1,423	1,675	1,884
4,951	5,000	113	1,438	1,692	1,903
5,001	5,050	110	1,452	1,709	1,922
5,051	5,100	107	1,449	1,726	1,941
5,101	5,150	104	1,434	1,743	1,961
5,151	5,200	100	1,420	1,760	1,980
5,201	5,250	97	1,405	1,777	1,999
5,251	5,300	94	1,391	1,794	2,018
5,301	5,350	91	1,376	1,811	2,037
5,351	5,400	87	1,362	1,828	2,056
5,401	5,450	84	1,347	1,845	2,075
5,451	5,500	81	1,333	1,862	2,094
5,501	5,550	78	1,319	1,879	2,114
5,551	5,600	74	1,304	1,896	2,133
5,601	5,650	71	1,290	1,913	2,152
5,651	5,700	68	1,275	1,930	2,171
5,701	5,750	65	1,261	1,947	2,190
5,751	5,800	61	1,246	1,964	2,209
5,801	5,850	58	1,232	1,981	2,228
5,851	5,900	55	1,217	1,998	2,247
5,901	5,950	52	1,203	2,015	2,267
5,951	6,000	48	1,189	2,032	2,286
6,001	6,050	45	1,174	2,049	2,305
6,051	6,100	42	1,160	2,066	2,324
6,101	6,150	39	1,145	2,083	2,343
6,151	6,200	35	1,131	2,100	2,362
6,201	6,250	32	1,116	2,117	2,381
6,251	6,300	29	1,102	2,134	2,400
6,301	6,350	26	1,087	2,151	2,420
6,351	6,400	22	1,073	2,168	2,439
6,401	6,450	19 16	1,058	2,185	2,458
6,451	6,500	16	1,044	2,202	2,477
6,501 6 551	6,550	13	1,030	2,219	2,496
6,551 6 601	6,600	9	1,015	2,236	2,515
6,601 6,651	6,650	6	1,001	2,253	2,534
6,651	6,700 6,750	3	986	2,270	2,553
6,701	6,750	*	972	2,287	2,573

If the amoun looking u					
the workshe	et is	And your n	umber of qu	alifying child	ren is
At least	But Not Over	0	1 Your credit	2 is	3
6,751	6,800	0	957	2,304	2,592
6,801	6,850	0	943	2,321	2,611
6,851	6,900	0	928	2,338	2,630
6,901	6,950	0	914	2,355	2,649
6,951	7,000	0	900	2,372	2,668
7,001	7,050	0	885	2,389	2,687
7,051	7,100	0	871	2,406	2,706
7,101	7,150	0	856	2,392	2,691
7,151	7,200	0	842	2,375	2,672
7,201	7,250	0	827	2,358	2,653
7,251	7,300	0	813	2,341	2,634
7,301	7,350	0	798	2,324	2,615
7,351	7,400	0	784	2,307	2,596
7,401	7,450	0	769	2,290	2,577
7,451	7,500	0	755	2,273	2,558
7,501	7,550	0	741	2,256	2,538
7,551	7,600	0	726	2,239	2,519
7,601	7,650	0	712	2,222	2,500
7,651	7,700	0	697	2,205	2,481
7,701	7,750	0	683	2,188	2,462
7,751	7,800	0	668	2,171	2,443
7,801	7,850	0	654	2,154	2,424
7,851	7,900	0	639	2,137	2,405
7,901	7,950	0	625	2,120	2,385
7,951	8,000	0	611	2,103	2,366
8,001	8,050	0	596	2,086	2,347
8,051	8,100	0	582	2,069	2,328
8,101	8,150	0	567	2,052	2,309
8,151	8,200	0	553	2,035	2,290
8,201	8,250	0	538	2,018	2,271
8,251	8,300	0	524	2,001	2,252
8,301	8,350	0	509	1,984	2,232
8,351	8,400	0	495	1,967	2,213
8,401	8,450	0	480	1,950	2,194
8,451	8,500	0	466	1,933	2,175
8,501	8,550	0	452	1,916	2,156
8,551	8,600	0	437	1,899	2,137
8,601	8,650	0	423	1,882	2,118
8,651	8,700	0	408	1,865	2,099
8,701	8,750	0	394	1,848	2,079
8,751	8,800	0	379	1,831	2,060
8,801	8,850	0	365	1,814	2,041
8,851	8,900	0	350	1,797	2,022
8,901	8,950	0	336	1,780	2,003
8,951	9,000	0	322	1,763	1,984

# **2016 Earned Income Tax Credit Table**

Caution: This is not a tax table. If you are married filing separately you do not qualify for this credit.

- 1. To find your credit, read down the "At least But not over" columns and find the line that includes the amount you were told to look up from your California Earned Income Tax Credit Worksheet.
- 2. Then, go to the column that includes the number of qualifying children you have. Enter the credit from that column on your California Earned Income Tax Credit Worksheet.

If the amount					
the workshe	et is	And your n	umber of qu	alifying child	ren is
At least	But Not Over	0	1 Your credit	2 is	3
9,001	9,050	0	307	1,746	1,965
9,051	9,100	0	293	1,729	1,946
9,101	9,150	0	278	1,712	1,926
9,151	9,200	0	264	1,695	1,907
9,201	9,250	0	249	1,678	1,888
9,251	9,300	0	235	1,661	1,869
9,301	9,350	0	220	1,644	1,850
9,351	9,400	0	206	1,627	1,831
9,401	9,450	0	191	1,610	1,812
9,451	9,500	0	177	1,593	1,793
9,501	9,550	0	163	1,576	1,773
9,551	9,600	0	148	1,559	1,754
9,601	9,650	0	134	1,542	1,735
9,651	9,700	0	119	1,525	1,716
9,701	9,750	0	105	1,508	1,697
9,751	9,800	0	90	1,491	1,678
9,801	9,850	0	76	1,474	1,659
9,851	9,900	0	61	1,457	1,640
9,901	9,950	0	47	1,440	1,620
9,951	10,000	0	33	1,423	1,601
10,001	10,050	0	18	1,406	1,582
10,051	10,100	0	**	1,389	1,563
10,101	10,150	0	0	1,372	1,544
10,151	10,200	0	0	1,355	1,525
10,201	10,250	0	0	1,338	1,506
10,251	10,300	0	0	1,321	1,487
10,301	10,350	0	0	1,304	1,467
10,351	10,400	0	0	1,287	1,448
10,401	10,450	0	0	1,270	1,429
10,451	10,500	0	0	1,253	1,410
10,501	10,550	0	0	1,236	1,391
10,551	10,600	0	0	1,219	1,372
10,601	10,650	0	0	1,202	1,353
10,651	10,700	0	0	1,185	1,334
10,701	10,750	0	0	1,168	1,314
10,751	10,800	0	0	1,151	1,295
10,801	10,850	0	0	1,134	1,276
10,851	10,900	0	0	1,117	1,257
10,901	10,950	0	0	1,100	1,238
10,951	11,000	0	0	1,083	1,219
11,001	11,050	0	0	1,066	1,200
11,051	11,100	0	0	1,049	1,181
11,101	11,150	0	0	1,032	1,161
11,151	11,200	0	0	1,015	1,142
11,201	11,250	0	0	998	1,123

If the amount looking up the workshee	from	And your nu	mber of qual	lifying child	ren is
At	But Not	0	1	2	3
least	Over		Your credit is	s	
11,251	11,300	0	0	981	1,104
11,301	11,350	0	0	964	1,085
11,351	11,400	0	0	947	1,066
11,401	11,450	0	0	930	1,047
11,451	11,500	0	0	913	1,028
11,501	11,550	0	0	896	1,008
11,551	11,600	0	0	879	989
11,601	11,650	0	0	862	970
11,651	11,700	0	0	845	951
11,701	11,750	0	0	828	932
11,751	11,800	0	0	811	913
11,801	11,850	0	0	794	894
11,851	11,900	0	0	777	875
11,901	11,950	0	0	760	855
11,951	12,000	0	0	743	836
12,001	12,050	0	0	726	817
12,051	12,100	0	0	709	798
12,101	12,150	0	0	692	779
12,151	12,200	0	0	675	760
12,201	12,250	0	0	658	741
12,251	12,300	0	0	641	722
12,301	12,350	0	0	624	702
12,351	12,400	0	0	607	683
12,401	12,450	0	0	590	664
12,451	12,500	0	0	573	645
12,501	12,550	0	0	556	626
12,551	12,600	0	0	539	607
12,601	12,650	0	0	522	588
12,651	12,700	0	0	505	569
12,701	12,750	0	0	488	549
12,751	12,800	0	0	471	530
12,801	12,850	0	0	454	511
12,851	12,900	0	0	437	492
12,901	12,950	0	0	420	473
12,951	13,000	0	0	403	454
13,001	13,050	0	0	386	435
13,051	13,100	0	0	369	416
13,101	13,150	0	0	352	396
13,151	13,200	0	0	335	377
13,201	13,250	0	0	318	358
13,251	13,300	0	0	301	339
13,301	13,350	0	0	284	320
13,351	13,400	0	0	267	301
13,401	13,450	0	0	250	282
13,451	13,500	0	0	233	263

# **2016 Earned Income Tax Credit Table**

Caution: This is not a tax table. If you are married filing separately you do not qualify for this credit.

- 1. To find your credit, read down the "At least But not over" columns and find the line that includes the amount you were told to look up from your California Earned Income Tax Credit Worksheet.
- 2. Then, go to the column that includes the number of qualifying children you have. Enter the credit from that column on your California Earned Income Tax Credit Worksheet.

If the amoun looking up the workshe	from	And you	r number of	qualifying ch	ildren is
At least	But Not Over	0	1 Your cre	2 dit is	3
13,501	13,550	0	0	216	243
13,551	13,600	0	0	199	224
13,601	13,650	0	0	182	205
13,651	13,700	0	0	165	186
13,701	13,750	0	0	148	167
13,751	13,800	0	0	131	148
13,801	13,850	0	0	114	129
13,851	13,900	0	0	97	110
13,901	13,950	0	0	80	90
13,951	14,000	0	0	63	71
14,001	14,050	0	0	46	52
14,051	14,100	0	0	29	33
14,101	14,150	0	0	12	14
14,151	14,200	0	0	***	****

- \* If the amount you are looking up from the worksheet is at least \$6,701 but less than \$6,718, and you have no qualifying child, your credit is \$1.If the amount you are looking up from the worksheet is \$6,718 or more, and you have no qualifying child, you cannot take the credit.
- \*\* If the amount you are looking up from the worksheet is at least \$10,051 but less than \$10,088, and you have one qualifying child, your credit is \$5.If the amount you are looking up from the worksheet is \$10,088 or more, and you have one qualifying child, you cannot take the credit.
- \*\*\* If the amount you are looking up from the worksheet is at least \$14,151 but less than \$14,162, and you have two qualifying children, your credit is \$2.If the amount you are looking up from the worksheet is \$14,162 or more, and you have two qualifying children, you cannot take the credit.
- \*\*\*\* If the amount you are looking up from the worksheet is at least \$14,151 but less than \$14,162, and you have three qualifying children, your credit is \$2. If the amount you are looking up from the worksheet is \$14,162 or more, and you have three qualifying children, you cannot take the credit.

TAXABLE YEAR CALIFORNIA FORM

# 2016 Head of Household Filing Status Schedule

3532

Att	ach to your California Form 540, Long or Short Form 540NR, or Form 540 2EZ.					
Na	me(s) as shown on tax return	SS	N or ITIN			
		ıL				
Pa	rt I – Marital Status					
1	Check one box below to identify your marital status. See instructions					
	<b>a</b> Not legally married/RDP during 2016			ledow	1a	Щ
	<b>b</b> Widow/widower (my spouse/RDP died before 01/01/2016)			ledow	1b	
	c Marriage/RDP was annulled			ledow	1c	
	d  Received final decree of divorce, legal separation, dissolution, or termination of marriage/RDP by 12/31/2016			ledow	1d	
	e Legally married/RDP and did not live with spouse/RDP during 2016			ledow	1e	
	f Legally married/RDP and lived with spouse/RDP during 2016. List the beginning and ending dates for each period lived together		-	•	1f	
	From: To: From:		To:			
Pa	rt II – Qualifying Person					
2	Check one box below to identify the relationship of the person that qualifies you for the head of household filing statu	us. Se	ee instruct	ions.		
	a Son, daughter, stepson, or stepdaughter			•	2a	
	<b>b</b> Grandchild, brother, sister, half brother, half sister, stepbrother, stepsister, nephew, or niece			•	2b	
	c Eligible foster child.			•	2c	
	<b>d</b> Father, mother, stepfather, or stepmother			•	<b>2</b> d	
	e Grandfather, grandmother, son-in-law, daughter-in-law, father-in-law, mother-in-law, brother-in-law, sister-in-law, uncle, or aunt			•	2e	
Pa	rt III – Qualifying Person Information					
3	Information about your qualifying person. See instructions.	_				
	First Name					
	Last Name					
	SSN					
	DOB (MM/DD/YYYY)					
	Check one box below to identify the status of your qualifying child who is age 19 or older in 2016. See instructions.					
	a Full time student under age 24			ledow	3a	
	<b>b</b> Permanently and totally disabled			•	3b	
4	Enter qualifying person's gross income in 2016. See instructions					
5	Number of days your qualifying person lived with you during 2016. See instructions					
	When calculating the total number of days your qualifying person lived with you, you may include any days your qua absent from your home. For example, illness, education, business, vacation, military service, and, (in some circumst	-				rarily

# THIS PAGE INTENTIONALLY LEFT BLANK

# Visit our website:

ftb.ca.gov

# 2016 Instructions for Form FTB 3532

### **Head of Household Filing Status Schedule**

References in these instructions are to the Internal Revenue Code (IRC) as of January 1, 2015, and to the California Revenue and Taxation Code (R&TC).

### **General Information**

In general, for taxable years beginning on or after January 1, 2015, California law conforms to the IRC as of January 1, 2015. However, there are continuing differences between California and federal law. When California conforms to federal tax law changes, we do not always adopt all of the changes made at the federal level. For more information, go to **ftb.ca.gov** and search for **conformity**. Additional information can be found in FTB Pub. 1001, Supplemental Guidelines to California Adjustments, the instructions for California Schedule CA (540 or 540NR), and the Business Entity tax booklets.

The instructions provided with California tax forms are a summary of California tax law and are only intended to aid taxpayers in preparing their state income tax returns. We include information that is most useful to the greatest number of taxpayers in the limited space available. It is not possible to include all requirements of the California Revenue and Taxation Code (R&TC) in the instructions. Taxpayers should not consider the instructions as authoritative law.

For taxable years beginning on or after January 1, 2015, California requires taxpayers who use head of household (HOH) filing status to file form FTB 3532, Head of Household Filing Status Schedule to report how the HOH filing status was determined.

Attach the completed form FTB 3532, to your Form 540, California Resident Income Tax Return, Long or Short Form 540NR, California Nonresident or Part-Year Resident Income Tax Return, or Form 540 2EZ, California Income Tax Return, if you claim head of household filing status.

Registered Domestic Partners (RDPs) For purposes of California income tax, references to a spouse, husband, or wife also refer to a California registered domestic partner (RDP), unless otherwise specified. When we use the initials RDP they refer to both a California registered domestic "partner" and a California registered domestic "partnership," as applicable. For more information on RDPs, get FTB Pub. 737, Tax Information for Registered Domestic Partners.

### A Purpose

Use form FTB 3532 to report how the HOH filing status was determined.

### **B** Qualifications

You may qualify for HOH filing status if all of the following apply.

- You were unmarried and not an RDP, or met the requirements to be considered unmarried or considered not in a registered domestic partnership on the last day of the year.
- You paid more than one-half the costs of keeping up your home for the year.
- Your home was the main home for you and a qualifying person who lived with you for more than half the year.
- The qualifying person was related to you and met the requirements to be a qualifying child or qualifying relative. (For a qualifying relative see Gross Income.)
- You were entitled to a Dependent Exemption Credit for your qualifying person. However, you do not have to be entitled to a Dependent Exemption Credit for your qualifying child if you were unmarried and not an RDP, and your qualifying child was also unmarried and not an RDP
- You were not a nonresident alien at any time during the year.
- You paid more than half the cost of a qualifying person's total support.
- Your qualifying person is a citizen or national of the United States, or a resident of the U.S., Canada, or Mexico.

If you, your spouse/RDP, or your qualifying person who lived with you was absent from your home during the year, see the definition for temporary absence in FTB Pub. 1540, California Head of Household Filing Status. If your qualifying person is your father or mother, see the definition for Parent/Stepparent (Father or Mother) in FTB Pub. 1540.

## **Specific Line Instructions**

The law allowing HOH filing status has very specific requirements that the taxpayer must meet. Get FTB Pub. 1540 for more information.

#### Part I – Marital Status

#### Line 1

To qualify for HOH filing status, you must be either unmarried or considered unmarried on the last day of the year. You are considered unmarried on the last day of the year if you meet all of the following tests.

# Considered Unmarried or Considered Not in a Registered Domestic Partnership

If you were married or an RDP as of the last day of the tax year or if your spouse/RDP died during the tax year, you may be considered unmarried or considered not in a registered domestic partnership for head of household purposes if you meet all of the following requirements:

- Your spouse/RDP did not live in your home at any time during the last six months of the year (see Temporary Absence in FTB Pub. 1540).
- Your qualifying person is your birth child, stepchild, adopted child, or eligible foster child.
- You paid more than one-half the cost of keeping up your home for the year.
- Your home was the main home for you and your birth child, stepchild, adopted child, or eligible foster child for more than half the year.
- You must be entitled to claim a Dependent Exemption Credit for your child; that is, your child must meet the requirements to be either a qualifying child or qualifying relative and meet the joint return and citizenship tests. You cannot claim a Dependent Exemption Credit for your child if you could be claimed as a dependent by another taxpayer. You can still meet this requirement if the only reason you cannot claim a Dependent Exemption Credit for your child is because either of the following applies, as provided in a decree of divorce, legal separation, or termination of registered domestic partnership, or a written separation agreement that applies to the tax year at issue:
  - The noncustodial parent is entitled to the Dependent Exemption Credit for the child.
  - The custodial parent signed a written statement that he or she will not claim the Dependent Exemption Credit for the child. (The custodial parent may sign federal Form 8332, Release of Claim to Exemption for Child of Divorced or Separated Parents, or a similar statement. The custodial parent can revoke their federal Form 8332 or similar statement by providing written notice to the other parent.) The noncustodial parent must attach a copy of the statement to his or her income tax return.

If either of the above provisions was contained in a pre-1985 decree or agreement, the noncustodial parent must have provided more than \$600 in support for the child during the year.

### Part II - Qualifying Person

#### Line 2

For the purposes of HOH filing status, you must have a qualifying person who is related to you to qualify for head of household filing status. Your qualifying person must meet the requirements to be either a qualifying child or qualifying relative. You must also pay more than half the cost of keeping up your home in which you and the qualifying child or qualifying relative lived for more than half the year. You may not claim yourself, or your spouse/RDP as your qualifying person.

### **Part III – Qualifying Person Information**

#### Line 3

Enter the qualifying person's name.

Enter the qualifying person's SSN. Verify that the name and SSN match the qualifying person's social security card to avoid disallowance of your HOH filing status. If the person was born in, and later died in, 2016, and does not have a SSN, enter "Died" and attach a copy of the person's birth and death certificates.

Enter the qualifying person's date of birth (mm/dd/yyyy) in the space provided. Incomplete information could result in a disallowance of your HOH filing status.

Your qualifying child must be under 19 years of age or a full-time student under 24 years of age. The person also meets the age test if he or she is permanently and totally disabled at any time during the calendar year. (If the person does not meet the age test to be a qualifying child, he or she may meet the requirements to be a qualifying relative).

#### Line 4

#### **Gross Income**

Your qualifying relative's gross income must be less than the federal exemption amount for the year in question. Generally, gross income for head of household purposes only includes income that is taxable for federal income tax purposes. It does not include nontaxable income such as welfare benefits or the nontaxable portion of social security benefits.

If your qualifying relative was married or an RDP, you must consider the qualifying relative's community interest in the spouse's/RDP's income in applying the gross income test. For the federal allowable exemption amount, see the federal instruction booklet for that particular tax year. For more information, go to **irs.gov** and search for **17** to find Publication 17, Your Federal Income Tax For Individuals.

#### Line 5

#### More Than Half the Year

Just because someone lived with you for six months does not mean that the person lived with you for more than half the year. A year has 365 days, and more than half the year is 183 days. (A leap year has 366 days, and more than half a leap year is 184 days.)

To determine how many days your home was your qualifying person's main home follow these guidelines:

- If you were not married and not an RDP at any time during the year, count all of the days that your qualifying person lived with you in your home.
- If you were married or an RDP at any time during the year and received a final decree of divorce, legal separation or your registered domestic partnership was legally terminated by the last day of the year, add together:
  - Half the number of days that you, your spouse/RDP, and your qualifying person lived together in your home.
  - All of the days that you and your qualifying person lived together in your home without your spouse/RDP (ex-spouse/ex-RDP).
- If you were married or an RDP as of the last day of the year, and you
  did not live with your spouse/RDP at any time during the last six
  months of the year, add together:
  - Half the number of days that you, your spouse/RDP, and your qualifying person lived together in your home.
  - All of the days that you and your qualifying person lived together in your home without your spouse/RDP.
- If you were married or an RDP as of the last day of the year, and you lived with your spouse/RDP at any time during the last six months of the year, you cannot qualify for the head of household filing status.

When calculating the above, you may include days when your qualifying person was temporarily absent from your home. Temporary absences include vacations, illness, business, school, or military service.

# **2016 California Tax Table**

### To Find Your Tax:

- Read down the column labeled "If Your Taxable Income Is ..." to find the range that includes your taxable income from Form 540, line 19.
- Read across the columns labeled "The Tax For Filing Status" until you find the tax that applies for your taxable income and filing status.

Filing status: 1 or 3 (Single; Married/RDP Filing		(Single; N	/larried/RDP	Filing S	eparately)	2 or 5	(Married/F	RDP Filing J	ointly; Q	ualifying V	Vidow(er))	4 (Head of Household)		
If Your T			e Tax For ng Status		If Your Ta Income			ne Tax For ing Status		If Your Ta Income I			e Tax For ng Status	
At Least	But Not Over	1 Or 3 Is	2 Or 5 Is	4 Is	At Least	But Not Over	1 Or 3 Is	2 Or 5 Is	4 Is	At Least	But Not Over	1 Or 3 Is	2 Or 5 Is	4 Is
\$1 51 151 251 351	150 250 350	\$0 1 2 3 4	\$0 1 2 3 4	\$0 1 2 3 4	6,451 6,551 6,651 6,751 6,851	6,550 6,650 6,750 6,850 6,950	65 66 67 68 69	65 66 67 68 69	65 66 67 68 69	12,951 13,051 13,151 13,251 13,351	13,050 13,150 13,250 13,350 13,450	180 182 184 186 188	130 131 132 133 134	130 131 132 133 134
451 551 651 751 851	650 750 850	5 6 7 8 9	5 6 7 8 9	5 6 7 8 9	6,951 7,051 7,151 7,251 7,351	7,050 7,150 7,250 7,350 7,450	70 71 72 73 74	70 71 72 73 74	70 71 72 73 74	13,451 13,551 13,651 13,751 13,851	13,550 13,650 13,750 13,850 13,950	190 192 194 196 198	135 136 137 138 139	135 136 137 138 139
951 1,051 1,151 1,251 1,351	1,150 1,250 1,350	10 11 12 13 14	10 11 12 13 14	10 11 12 13 14	7,451 7,551 7,651 7,751 7,851	7,550 7,650 7,750 7,850 7,950	75 76 77 78 79	75 76 77 78 79	75 76 77 78 79	13,951 14,051 14,151 14,251 14,351	14,050 14,150 14,250 14,350 14,450	200 202 204 206 208	140 141 142 143 144	140 141 142 143 144
1,451 1,551 1,651 1,751 1,851	1,650 1,750 1,850	15 16 17 18 19	15 16 17 18 19	15 16 17 18 19	7,951 8,051 8,151 8,251 8,351	8,050 8,150 8,250 8,350 8,450	80 82 84 86 88	80 81 82 83 84	80 81 82 83 84	14,451 14,551 14,651 14,751 14,851	14,550 14,650 14,750 14,850 14,950	210 212 214 216 218	145 146 147 148 149	145 146 147 148 149
1,951 2,051 2,151 2,251 2,351	2,150 2,250 2,350	20 21 22 23 24	20 21 22 23 24	20 21 22 23 24	8,451 8,551 8,651 8,751 8,851	8,550 8,650 8,750 8,850 8,950	90 92 94 96 98	85 86 87 88 89	85 86 87 88 89	14,951 15,051 15,151 15,251 15,351	15,050 15,150 15,250 15,350 15,450	220 222 224 226 228	150 151 152 153 154	150 151 152 153 154
2,451 2,551 2,651 2,751 2,851	2,650 2,750 2,850	25 26 27 28 29	25 26 27 28 29	25 26 27 28 29	8,951 9,051 9,151 9,251 9,351	9,050 9,150 9,250 9,350 9,450	100 102 104 106 108	90 91 92 93 94	90 91 92 93 94	15,451 15,551 15,651 15,751 15,851	15,550 15,650 15,750 15,850 15,950	230 232 234 236 238	155 156 157 158 159	155 156 157 158 159
2,951 3,051 3,151 3,251 3,351	3,150 3,250 3,350	30 31 32 33 34	30 31 32 33 34	30 31 32 33 34	9,451 9,551 9,651 9,751 9,851	9,550 9,650 9,750 9,850 9,950	110 112 114 116 118	95 96 97 98 99	95 96 97 98 99	15,951 16,051 16,151 16,251 16,351	16,050 16,150 16,250 16,350 16,450	240 242 244 246 248	160 162 164 166 168	160 162 164 166 168
3,451 3,551 3,651 3,751 3,851	3,650 3,750 3,850	35 36 37 38 39	35 36 37 38 39	35 36 37 38 39	9,951 10,051 10,151 10,251 10,351	10,050 10,150 10,250 10,350 10,450	120 122 124 126 128	100 101 102 103 104	100 101 102 103 104	16,451 16,551 16,651 16,751 16,851	16,550 16,650 16,750 16,850 16,950	250 252 254 256 258	170 172 174 176 178	170 172 174 176 178
3,951 4,051 4,151 4,251 4,351	4,350	40 41 42 43 44	40 41 42 43 44	40 41 42 43 44	10,451 10,551 10,651 10,751 10,851	10,550 10,650 10,750 10,850 10,950	130 132 134 136 138	105 106 107 108 109	105 106 107 108 109	16,951 17,051 17,151 17,251 17,351	17,050 17,150 17,250 17,350 17,450	260 262 264 266 268	180 182 184 186 188	180 182 184 186 188
4,451 4,551 4,651 4,751 4,851	4,650 4,750 4,850	45 46 47 48 49	45 46 47 48 49	45 46 47 48 49	10,951 11,051 11,151 11,251 11,351	11,050 11,150 11,250 11,350 11,450	140 142 144 146 148	110 111 112 113 114	110 111 112 113 114	17,451 17,551 17,651 17,751 17,851	17,550 17,650 17,750 17,850 17,950	270 272 274 276 278	190 192 194 196 198	190 192 194 196 198
4,951 5,051 5,151 5,251 5,351	5,150 5,250 5,350	50 51 52 53 54	50 51 52 53 54	50 51 52 53 54	11,451 11,551 11,651 11,751 11,851	11,550 11,650 11,750 11,850 11,950	150 152 154 156 158	115 116 117 118 119	115 116 117 118 119	17,951 18,051 18,151 18,251 18,351	18,050 18,150 18,250 18,350 18,450	280 282 284 286 288	200 202 204 206 208	200 202 204 206 208
5,451 5,551 5,651 5,751 5,851	5,550 5,650 5,750 5,850	55 56 57 58 59	55 56 57 58 59	55 56 57 58 59	11,951 12,051 12,151 12,251 12,351	12,050 12,150 12,250 12,350 12,450	160 162 164 166 168	120 121 122 123 124	120 121 122 123 124	18,451 18,551 18,651 18,751 18,851	18,550 18,650 18,750 18,850 18,950	290 292 294 296 298	210 212 214 216 218	210 212 214 216 218
5,951 6,051 6,151 6,251 6,351	6,150 6,250 6,350	60 61 62 63 64	60 61 62 63 64	60 61 62 63 64	12,451 12,551 12,651 12,751 12,851	12,550 12,650 12,750 12,850 12,950	170 172 174 176 178	125 126 127 128 129	125 126 127 128 129	18,951 19,051 19,151 19,251 19,351	19,050 19,150 19,250 19,350 19,450	300 304 308 312 316	220 222 224 226 228 nued on n	220 222 224 226 228

Continued on next page.

# 2016 California Tax Table - continued

If Your Ta Income I	axable	Th	Married/RDP e Tax For ng Status	Filing S	eparately If Your Ta Income	axable	Th	DP Filing Jo e Tax For ing Status	ointly; Qu	lualifying Widow(er)) If Your Taxable Income Is		4 (Head of Housel The Tax For Filing Status		iold)
At	But Not	1 Or 3	2 Or 5	4	At	But Not	1 Or 3	2 Or 5	4	At	But Not	1 Or 3	2 Or 5	4
Least	Over	Is	Is	Is	Least	Over	Is	Is	Is	Least	Over	Is	Is	Is
19,451	19,550	320	230	230	26,451	26,550	600	370	370	33,451	33,550	950	510	510
19,551	19,650	324	232	232	26,551	26,650	604	372	372	33,551	33,650	956	512	512
19,651	19,750	328	234	234	26,651	26,750	608	374	374	33,651	33,750	962	514	514
19,751	19,850	332	236	236	26,751	26,850	612	376	376	33,751	33,850	968	516	516
19,851	19,950	336	238	238	26,851	26,950	616	378	378	33,851	33,950	974	518	518
19,951	20,050	340	240	240	26,951	27,050	620	380	380	33,951	34,050	980	520	520
20,051	20,150	344	242	242	27,051	27,150	624	382	382	34,051	34,150	986	522	522
20,151	20,250	348	244	244	27,151	27,250	628	384	384	34,151	34,250	992	524	524
20,251	20,350	352	246	246	27,251	27,350	632	386	386	34,251	34,350	998	526	526
20,351	20,450	356	248	248	27,351	27,450	636	388	388	34,351	34,450	1,004	528	528
20,451	20,550	360	250	250	27,451	27,550	640	390	390	34,451	34,550	1,010	530	530
20,551	20,650	364	252	252	27,551	27,650	644	392	392	34,551	34,650	1,016	532	532
20,651	20,750	368	254	254	27,651	27,750	648	394	394	34,651	34,750	1,022	534	534
20,751	20,850	372	256	256	27,751	27,850	652	396	396	34,751	34,850	1,028	536	536
20,851	20,950	376	258	258	27,851	27,950	656	398	398	34,851	34,950	1,034	538	538
20,951	21,050	380	260	260	27,951	28,050	660	400	400	34,951	35,050	1,040	540	540
21,051	21,150	384	262	262	28,051	28,150	664	402	402	35,051	35,150	1,046	542	542
21,151	21,250	388	264	264	28,151	28,250	668	404	404	35,151	35,250	1,052	544	544
21,251	21,350	392	266	266	28,251	28,350	672	406	406	35,251	35,350	1,058	546	546
21,351	21,450	396	268	268	28,351	28,450	676	408	408	35,351	35,450	1,064	548	548
21,451	21,550	400	270	270	28,451	28,550	680	410	410	35,451	35,550	1,070	550	550
21,551	21,650	404	272	272	28,551	28,650	684	412	412	35,551	35,650	1,076	552	552
21,651	21,750	408	274	274	28,651	28,750	688	414	414	35,651	35,750	1,082	554	554
21,751	21,850	412	276	276	28,751	28,850	692	416	416	35,751	35,850	1,088	556	556
21,851	21,950	416	278	278	28,851	28,950	696	418	418	35,851	35,950	1,094	558	558
21,951	22,050	420	280	280	28,951	29,050	700	420	420	35,951	36,050	1,100	560	560
22,051	22,150	424	282	282	29,051	29,150	704	422	422	36,051	36,150	1,106	562	562
22,151	22,250	428	284	284	29,151	29,250	708	424	424	36,151	36,250	1,112	564	564
22,251	22,350	432	286	286	29,251	29,350	712	426	426	36,251	36,350	1,118	566	566
22,351	22,450	436	288	288	29,351	29,450	716	428	428	36,351	36,450	1,124	568	568
22,451	22,550	440	290	290	29,451	29,550	720	430	430	36,451	36,550	1,130	570	570
22,551	22,650	444	292	292	29,551	29,650	724	432	432	36,551	36,650	1,136	572	572
22,651	22,750	448	294	294	29,651	29,750	728	434	434	36,651	36,750	1,142	574	574
22,751	22,850	452	296	296	29,751	29,850	732	436	436	36,751	36,850	1,148	576	576
22,851	22,950	456	298	298	29,851	29,950	736	438	438	36,851	36,950	1,154	578	578
22,951	23,050	460	300	300	29,951	30,050	740	440	440	36,951	37,050	1,160	580	580
23,051	23,150	464	302	302	30,051	30,150	746	442	442	37,051	37,150	1,166	582	582
23,151	23,250	468	304	304	30,151	30,250	752	444	444	37,151	37,250	1,172	584	584
23,251	23,350	472	306	306	30,251	30,350	758	446	446	37,251	37,350	1,178	586	586
23,351	23,450	476	308	308	30,351	30,450	764	448	448	37,351	37,450	1,184	588	588
23,451	23,550	480	310	310	30,451	30,550	770	450	450	37,451	37,550	1,190	590	590
23,551	23,650	484	312	312	30,551	30,650	776	452	452	37,551	37,650	1,196	592	592
23,651	23,750	488	314	314	30,651	30,750	782	454	454	37,651	37,750	1,202	594	594
23,751	23,850	492	316	316	30,751	30,850	788	456	456	37,751	37,850	1,208	596	596
23,851	23,950	496	318	318	30,851	30,950	794	458	458	37,851	37,950	1,214	598	598
23,951	24,050	500	320	320	30,951	31,050	800	460	460	37,951	38,050	1,220	600	600
24,051	24,150	504	322	322	31,051	31,150	806	462	462	38,051	38,150	1,226	604	604
24,151	24,250	508	324	324	31,151	31,250	812	464	464	38,151	38,250	1,232	608	608
24,251	24,350	512	326	326	31,251	31,350	818	466	466	38,251	38,350	1,238	612	612
24,351	24,450	516	328	328	31,351	31,450	824	468	468	38,351	38,450	1,244	616	616
24,451	24,550	520	330	330	31,451	31,550	830	470	470	38,451	38,550	1,250	620	620
24,551	24,650	524	332	332	31,551	31,650	836	472	472	38,551	38,650	1,256	624	624
24,651	24,750	528	334	334	31,651	31,750	842	474	474	38,651	38,750	1,262	628	628
24,751	24,850	532	336	336	31,751	31,850	848	476	476	38,751	38,850	1,268	632	632
24,851	24,950	536	338	338	31,851	31,950	854	478	478	38,851	38,950	1,274	636	636
24,951	25,050	540	340	340	31,951	32,050	860	480	480	38,951	39,050	1,280	640	640
25,051	25,150	544	342	342	32,051	32,150	866	482	482	39,051	39,150	1,286	644	644
25,151	25,250	548	344	344	32,151	32,250	872	484	484	39,151	39,250	1,292	648	648
25,251	25,350	552	346	346	32,251	32,350	878	486	486	39,251	39,350	1,298	652	652
25,351	25,450	556	348	348	32,351	32,450	884	488	488	39,351	39,450	1,304	656	656
25,451	25,550	560	350	350	32,451	32,550	890	490	490	39,451	39,550	1,310	660	660
25,551	25,650	564	352	352	32,551	32,650	896	492	492	39,551	39,650	1,316	664	664
25,651	25,750	568	354	354	32,651	32,750	902	494	494	39,651	39,750	1,322	668	668
25,751	25,850	572	356	356	32,751	32,850	908	496	496	39,751	39,850	1,328	672	672
25,851	25,950	576	358	358	32,851	32,950	914	498	498	39,851	39,950	1,334	676	676
25,951	26,050	580	360	360	32,951	33,050	920	500	500	39,951	40,050	1,340	680	680
26,051	26,150	584	362	362	33,051	33,150	926	502	502	40,051	40,150	1,346	684	684
26,151	26,250	588	364	364	33,151	33,250	932	504	504	40,151	40,250	1,352	688	688
26,251	26,350	592	366	366	33,251	33,350	938	506	506	40,251	40,350	1,358	692	692
26,351	26,450	596	368	368	33,351	33,450	944	508	508	40,351	40,450	1,364	696	696

Page 80 Personal Income Tax Booklet 2016

# 2016 California Tax Table - continued

			Married/RDP	Filing S				RDP Filing .	Jointly; Q	1	1		d of House	
f Your T ncome			e Tax For ng Status		If Your Tale			ne Tax For ling Status		If Your Ta	<b>I</b>		ie Tax For ing Status	
\t .east	But Not Over	1 Or 3 Is	2 Or 5 Is	4 Is	At Least	But Not Over	1 Or 3 Is	2 Or 5 Is	4 Is	At Least	But Not Over	1 Or 3 Is	2 Or 5 Is	4 Is
40,451	40,550	1,370	700	700	47,451	47,550	1,907	980	980	54,451	54,550	2,492	1,260	1,370
40,551 40,651	40,650 40,750	1,376 1,382	704 708	704 708	47,551 47,651	47,650 47,750	1,915 1,923	984 988	984 988	54,551 54,651	54,650 54,750	2,501 2,511	1,264 1,268	1,376 1,382
40,751 40,851	40,850 40,950	1,388 1,394	712 716	712 716	47,751 47,851	47,850 47,950	1,931 1,939	992 996	992 996	54,751 54,851	54,850 54,950	2,520 2,529	1,272 1,276	1,388 1,39
40,951	41,050	1,400	720	720	47,951	48,050	1,947	1,000	1,000	54,951	55,050	2,539	1,280	1,40
41,051 41,151	41,150 41,250	1,406 1,412	724 728	724 728	48,051 48,151	48,150 48,250	1,955 1,963	1,004 1,008	1,004 1,008	55,051 55,151	55,150 55,250	2,548 2,557	1,284 1,288	1,40 1,41
41,251	41,350	1,418	732	732	48,251	48,350	1,971	1,012	1,012	55,251	55,350	2,566	1,292	1,41
41,351	41,450	1,424	736 740	736 740	48,351	48,450	1,979	1,016	1,016	55,351	55,450	2,576	1,296	1,42
41,451 41,551	41,550 41,650	1,436	744	744	48,451 48,551	48,550 48,650	1,987 1,995	1,020 1,024	1,024	55,451 55,551	55,550 55,650	2,585 2,594	1,304	1.43
41,651 41,751	41,750 41,850	1,443 1,451	748 752	748 752	48,651 48,751	48,750 48,850	2,003 2,011	1,028 1,032	1,028 1,032	55,651 55,751	55,750 55,850	2,604 2,613	1,308 1,312	1,44 1,44
41,851		1,459	756	756	48,851	48,950	2,019	1,036	1,036	55,851	55,950	2,622	1,316	1,45
41,951 42,051	42,050 42,150	1,467 1,475	760 764	760 764	48,951 49,051	49,050 49,150	2,027 2,035	1,040 1,044	1,040 1,046	55,951 56,051	56,050 56,150	2,632 2,641	1,320 1,324	1,46 1,46
42,151	42,250	1,483	768	768	49,151	49,250	2,043	1,048	1,052	56,151	56,250	2,650	1,328	1,47
42,251 42,351	42,350 42,450	1,491 1,499	772 776	772 776	49,251 49,351	49,350 49,450	2,051 2,059	1,052 1,056	1,058 1,064	56,251 56,351	56,350 56,450	2,659 2,669	1,332 1,336	1,47 1,48
42,451	42,550	1,507	780	780	49,451	49,550	2,067	1,060	1,070	56,451	56,550	2,678	1,340	1,49
42,551 42,651	42,650 42,750	1,515 1,523	784 788	784 788	49,551 49,651	49,650 49,750	2,075 2,083	1,064 1,068	1,076 1,082	56,551 56,651	56,650 56,750	2,687 2,697	1,344 1,348	1,49 1,50
42,751 42,851	42,850 42,950	1,531 1,539	792 796	792 796	49,751 49,851	49,850 49,950	2,091 2,099	1,072 1,076	1,088 1,094	56,751 56,851	56,850 56,950	2,706 2,715	1,352 1,356	1,50 1,51
42,951	43,050	1,547	800	800	49,951	50,050	2,107	1,070	1,100	56,951	57,050	2,715	1,360	1,51
43,051	43,150	1,555	804	804 808	50,051	50,150	2,115	1,084	1,106	57,051	57,150	2,734	1,364	1.52
43,151 43,251	43,250 43,350	1,563 1,571	808 812	812	50,151 50,251	50,250 50,350	2,123 2,131	1,088 1,092	1,112 1,118	57,151 57,251	57,250 57,350	2,743 2,752	1,368 1,372	1,53 1,53
43,351	43,450	1,579	816	816	50,351	50,450	2,139	1,096	1,124	57,351	57,450	2,762	1,376	1,54
43,451 43,551	43,550 43,650	1,587 1,595	820 824	820 824	50,451 50,551	50,550 50,650	2,147 2,155	1,100 1,104	1,130 1,136	57,451 57,551	57,550 57,650	2,771 2,780	1,380 1,384	1,55 1,55
43,651 43,751	43,750 43,850	1,603 1,611	828 832	828 832	50,651 50,751	50,750 50,850	2,163 2,171	1,108 1,112	1,142 1,148	57,651 57,751	57,750 57,850	2,790 2,799	1,388 1,392	1,56 1,56
43,851	43,950	1,619	836	836	50,851	50,950	2,179	1,116	1,154	57,851	57,950	2,808	1,396	1,57
43,951 44,051	44,050 44,150	1,627 1,635	840 844	840 844	50,951 51,051	51,050 51,150	2,187 2,195	1,120 1,124	1,160 1,166	57,951 58,051	58,050 58,150	2,818 2,827	1,400 1,404	1,58 1,58
44,151	44,250	1,643	848	848	51,151	51,250	2,203	1,128	1,172	58,151	58,250	2,836	1,408	1,59
44,251 44,351	44,350 44,450	1,651 1,659	852 856	852 856	51,251 51,351	51,350 51,450	2,211 2,219	1,132 1,136	1,178 1,184	58,251 58,351	58,350 58,450	2,845 2,855	1,412 1,416	1,59 1,60
44,451	44,550	1,667	860	860	51,451	51,550	2,227	1,140	1,190	58,451	58,550	2,864	1,420	1,61
44,551 44,651	44,650 44,750	1,675 1,683	864 868	864 868	51,551 51,651	51,650 51,750	2,235 2,243	1,144 1,148	1,196 1,202	58,551 58,651	58,650 58,750	2,873 2,883	1,424 1,428	1,61 1,62
44,751 44,851		1,691 1,699	872 876	872 876	51,751 51,851	51,850 51,950	2,251 2,259	1,152 1,156	1,208 1,214	58,751 58,851	58,850 58,950	2,892 2,901	1,432 1,436	1,62 1,63
44,951		1,707	880	880	51,951	52,050	2,267	1,160	1,220	58,951	59,050	2,911	1,440	1,64
45,051 45,151	45,150	1,715 1,723	884 888	884 888	52,051 52,151	52,150 52,250	2,275 2,283	1,164 1,168	1,226 1,232	59,051 59,151	59,150 59,250	2,920 2,929	1,444 1,448	1,64 1,65
45,251	45.350	1,731	892	892	52,251	52,350	2,291	1,172	1,238	59,251	59,350	2,938	1,452	1,65
45,351 45,451		1,739 1,747	900	896 900	52,351 52,451	52,450 52,550	2,299	1,176 1,180	1,244 1,250	59,351 59,451	59,450 59,550	2,948	1,456 1,460	1,66 1,67
45,551	45,650	1,755	904	904	52,551	52,650	2,315	1,184	1,256	59,551	59,650	2,966	1,464	1,67
45,651 45,751	45,750 45,850	1,763 1,771	908 912	908 912	52,651 52,751	52,750 52,850	2,325 2,334	1,188 1,192	1,262 1,268	59,651 59,751	59,750 59,850	2,976 2,985	1,468 1,472	1,68 1,68
45,851	45,950	1,779	916	916	52,851	52,950	2,343	1,196	1,274	59,851	59,950	2,994	1,476	1,69
45,951 46,051	46,050 46,150	1,787 1,795	920 924	920 924	52,951 53,051	53,050 53,150	2,353 2,362	1,200 1,204	1,280 1,286	59,951 60,051	60,050 60,150	3,004 3,013	1,480 1,486	1,70 1,70
46,151	46,250	1,803	928 932	928 932	53,151 53,251	53,250 53,350	2,371	1,208	1,292 1,298	60,151	60,250	3,022	1,492	1,71 1,71
46,251 46,351	46,350 46,450	1,811 1,819	932 936	932	53,351	53,450	2,380 2,390	1,212 1,216	1,304	60,251 60,351	60,350 60,450	3,031 3,041	1,498 1,504	1,71
46,451	46,550	1,827	940	940	53,451	53,550	2,399	1,220	1,310	60,451	60,550	3,050	1,510	1,73
46,551 46,651	46,750	1,835 1,843	944 948	944 948	53,551 53,651	53,650 53,750	2,408 2,418	1,224 1,228	1,316 1,322	60,551 60,651	60,650 60,750	3,059 3,069	1,516 1,522	1,73 1,74
46,751 46,851		1,851 1,859	952 956	952 956	53,751 53,851	53,850 53,950	2,427 2,436	1,232 1,236	1,328 1,334	60,751 60,851	60,850 60,950	3,078 3,087	1,528 1,534	1,75 1,75
46,951	47,050	1,867	960	960	53,951	54,050	2,446	1,240	1,340	60,951	61,050	3,097	1,540	1,76
47,051 47,151	47,150	1,875 1,883	964 968	964 968	54,051 54,151	54,150 54,250	2,455 2,464	1,244 1,248	1,346 1,352	61,051 61,151	61,150 61,250	3,106 3,115	1,546 1,552	1,77 1,78
47,251	47,350	1,891	972	972	54,251	54,350	2,473	1,252	1,358	61,251	61,350	3,124	1,558	1,79
47,351	47,450	1,899	976	976	54,351	54,450	2,483	1,256	1,364	61,351	61,450	3,134	1,564 nued on r	1,79

Personal Income Tax Booklet 2016 Page 81

# 2016 California Tax Table - continued

	atus: 1 or 3			' Filing S	1			RDP Filing	Jointly; Q				d of House	
f Your T ncome			e Tax For ing Status		If Your Ta			ne Tax For ing Status	i	If Your Ta			ne Tax For ing Status	
\t .east	But Not Over	1 Or 3 Is	2 Or 5 Is	4 Is	At Least	But Not Over	1 Or 3 Is	2 Or 5 Is	4 Is	At Least	But Not Over	1 Or 3 Is	2 Or 5 Is	4 Is
61,451		3,143	1,570	1,807	68,451	68,550	3,794	1,990	2,367	75,451	75,550	4,445	2,410	2,97
61,551 61,651		3,152 3,162	1,576 1,582	1,815 1,823	68,551 68,651	68,650 68,750	3,803 3,813	1,996 2,002	2,375 2,383	75,551 75,651	75,650 75,750	4,454 4,464	2,416 2,422	2,98 2,99
61,751 61,851		3,171 3,180	1,588 1,594	1,831 1,839	68,751 68,851	68,850 68,950	3,822 3,831	2,008 2,014	2,391 2,399	75,751 75,851	75,850 75,950	4,473 4,482	2,428 2,434	3,00 3,01
61,951		3,190	1,600	1,847	68,951	69,050	3,841	2,020	2.407	75,951	76,050	4,492	2,440	3,02
62,051 62,151	62,150	3,199	1,606 1,612	1,855 1,863	69,051 69,151	69,150	3,850 3,859	2,026 2,032	2,415 2,423	76,051 76,151	76,150	4,501 4,510	2,446 2,452	3,03 3,04
62,251	62,350	3,208 3,217	1,618	1,871	69,251	69,250 69,350	3,868	2,038	2,431	76,251	76,250 76,350	4,519	2,458	3.05
62,351 62,451		3,227	1,624 1,630	1,879 1,887	69,351 69,451	69,450 69,550	3,878	2,044	2,439	76,351 76,451	76,450 76,550	4,529 4,538	2,464	3,06
62,551	62,650	3,245	1,636	1,895	69,551	69,650	3,896	2,056	2,455	76,551	76,650	4,547	2,476	3,08
62,651 62,751		3,255 3,264	1,642 1,648	1,903 1,911	69,651 69,751	69,750 69,850	3,906 3,915	2,062 2,068	2,463 2,471	76,651 76,751	76,750 76,850	4,557 4,566	2,482 2,488	3,08
62,851	62,950	3,273	1,654	1,919	69,851	69,950	3,924	2,074	2,479	76,851	76,950	4,575	2,494	3,10
62,951 63,051		3,283 3,292	1,660 1,666	1,927 1,935	69,951 70,051	70,050 70,150	3,934 3,943	2,080 2,086	2,487 2,495	76,951 77,051	77,050 77,150	4,585 4,594	2,500 2,506	3,11 3,12
63,151	63,250	3,301	1,672	1,943	70,151	70,250	3,952	2,092	2,503	77,151	77,250	4,603	2,512	3,13
63,251 63,351		3,310 3,320	1,678 1,684	1,951 1,959	70,251 70,351	70,350 70,450	3,961 3,971	2,098 2,104	2,511 2,519	77,251 77,351	77,350 77,450	4,612 4,622	2,518 2,524	3,14 3,15
63,451		3,329	1,690	1,967	70,451	70,550	3,980	2,110	2,527	77,451	77,550	4,631	2,530	3,16 3,17
63,551 63,651		3,338 3,348	1,696 1,702	1,975 1,983	70,551 70,651	70,650 70,750	3,989 3,999	2,116 2,122	2,535 2,543	77,551 77,651	77,650 77,750	4,640 4,650	2,536 2,542	3,18
63,751 63,851		3,357 3,366	1,708 1,714	1,991 1,999	70,751 70,851	70,850 70,950	4,008 4,017	2,128 2,134	2,551 2,559	77,751 77,851	77,850 77,950	4,659 4,668	2,548 2,554	3,19 3,20
63,951	64,050	3,376	1,720	2,007	70,951	71,050	4,027	2,140	2,567	77,951	78,050	4,678	2,560	3,2
64,051 64,151		3,385 3,394	1,726 1,732	2,015 2,023	71,051 71,151	71,150 71,250	4,036 4,045	2,146 2,152	2,575 2,583	78,051 78,151	78,150 78,250	4,687 4,696	2,566 2,572	3,2
64,251	64,350	3,403	1,738	2,031	71,251	71,350	4,054	2,158	2,591	78,251	78,350	4,705	2,578	3,23
64,351 64,451		3,413	1,744 1,750	2,039	71,351 71,451	71,450 71,550	4,064 4,073	2,164 2,170	2,599	78,351 78,451	78,450 78,550	4,715 4,724	2,584	3,24
64,551	64,650	3,431	1,756	2,055	71,551	71,650	4,082	2,176	2,615	78,551	78,650	4,733	2,596	3.26
64,651 64,751		3,441 3,450	1,762 1,768	2,063 2,071	71,651 71,751	71,750 71,850	4,092 4,101	2,182 2,188	2,624 2,634	78,651 78,751	78,750 78,850	4,743 4,752	2,602 2,608	3,2 3,2
64,851		3,459	1,774	2,079	71,851	71,950	4,110	2,194	2,643	78,851	78,950	4,761	2,614	3,29
64,951 65,051		3,469 3,478	1,780 1,786	2,087 2,095	71,951 72,051	72,050 72,150	4,120 4,129	2,200 2,206	2,652 2,661	78,951 79,051	79,050 79,150	4,771 4,780	2,620 2,626	3,30 3,3
65,151 65,251		3,487 3,496	1,792 1,798	2,103 2,111	72,151 72,251	72,250 72,350	4,138 4,147	2,212 2,218	2,671 2,680	79,151 79,251	79,250 79,350	4,789 4,798	2,632 2,638	3,32 3,33
65,351		3,506	1,804	2,119	72,351	72,450	4,157	2,224	2,689	79,351	79,450	4,808	2,644	3,34
65,451 65,551	65,550 65,650	3,515 3,524	1,810 1,816	2,127 2,135	72,451 72,551	72,550 72,650	4,166 4,175	2,230 2,236	2,699 2,708	79,451 79,551	79,550 79,650	4,817 4,826	2,650 2,656	3,35 3,35
65,651	65,750	3,534	1,822	2,143	72,651	72,750	4,185	2,242	2,717	79,651	79,750	4,836	2,662	3,36
65,851		3,543 3,552	1,828 1,834	2,151 2,159	72,751	72,850 72,950	4,194 4,203	2,248 2,254	2,727 2,736	79,751	79,850 79,950	4,845 4,854	2,668 2,674	3,38
65,951		3,562	1,840	2,167	72,951	73,050	4,213	2,260	2,745	79,951	80,050	4,864	2,680	3,39
66,051 66,151		3,571 3,580	1,846 1,852	2,175 2,183	73,051 73,151	73,150 73,250	4,222 4,231	2,266 2,272	2,754 2,764	80,051 80,151	80,150 80,250	4,873 4,882	2,686 2,692	3,40 3,41
66,251 66,351	66,350 66,450	3,589 3,599	1,858 1,864	2,191 2,199	73,251 73,351	73,350 73,450	4,240 4,250	2,278 2,284	2,773 2,782	80,251 80,351	80,350 80,450	4,891 4,901	2,698 2,704	3,42 3,43
66,451		3,608	1,870	2,207	73,451	73,550	4,259	2,290	2,792	80,451	80,550	4,910	2,710	3,44
66,551 66,651	66,650	3,617 3,627	1,876 1,882	2,215 2,223	73,551 73,651	73,650 73,750	4,268 4,278	2,296 2,302	2,801 2,810	80,551 80,651	80,650 80,750	4,919 4,929	2,716 2,722	3,45 3,46
66,751	66,850	3,636	1,888	2,231	73,751	73,850	4,287	2,308	2,820	80,751	80,850	4,938	2,728	3,47
66,851 66,951		3,645 3,655	1,894	2,239	73,851 73,951	73,950 74,050	4,296 4,306	2,314	2,829	80,851 80,951	80,950 81,050	4,947 4,957	2,734	3,48
67,051	67,150	3,664	1,906	2.255	74,051	74,150	4,315	2,326	2,847	81,051	81,150	4,966	2,746	3,49
67,151 67,251	67,350	3,673 3,682	1,912 1,918	2,263 2,271	74,151 74,251	74,250 74,350	4,324 4,333	2,332 2,338	2,857 2,866	81,151 81,251	81,250 81,350	4,975 4,984	2,752 2,758	3,50 3,51
67,351	67,450	3,692	1,924	2,279	74,351	74,450	4,343	2,344	2,875	81,351	81,450	4,994	2,764	3,52
67,451 67,551	67,650	3,701 3,710	1,930 1,936	2,287 2,295	74,451 74,551	74,550 74,650	4,352 4,361	2,350 2,356	2,885 2,894	81,451 81,551	81,550 81,650	5,003 5,012	2,770 2,776	3,53 3,54
67,651 67,751	67,750	3,720 3,729	1,942 1,948	2,303 2,311	74,651 74,751	74,750 74,850	4,371 4,380	2,362 2,368	2,903 2,913	81,651 81,751	81,750 81,850	5,022 5,031	2,782 2,788	3,55 3,56
67,851		3,738	1,954	2,319	74,851	74,950	4,389	2,374	2,922	81,851	81,950	5,040	2,794	3,57
67,951 68,051		3,748 3,757	1,960 1,966	2,327 2,335	74,951 75,051	75,050 75,150	4,399 4,408	2,380 2,386	2,931 2,940	81,951 82,051	82,050 82,150	5,050 5,059	2,800 2,806	3,58 3,59
68,151	68,250	3,766	1,972	2,343	75,151	75,250	4,417	2,392	2,950	82,151	82,250	5,068	2,812	3,60
68,251 68,351		3,775 3,785	1,978 1,984	2,351 2,359	75,251 75,351	75,350 75,450	4,426 4,436	2,398 2,404	2,959 2,968	82,251 82,351	82,350 82,450	5,077 5,087	2,818 2,824	3,61 3,61
												Conti	nued on r	

Page 82 Personal Income Tax Booklet 2016

Filing status: 1 or 3 (Single; Married/RDP Filing			Filing S						Qualifying Widow(er)) 4 (Head of Household)				hold)	
If Your T Income			e Tax For ng Status		If Your Ta			ne Tax For ing Status		If Your Ta Income	_		ne Tax For ing Status	i .
At Least	But Not Over	1 Or 3 Is	2 Or 5 Is	4 Is	At Least	But Not Over	1 Or 3 Is	2 Or 5 Is	4 Is	At Least	But Not Over	1 Or 3 Is	2 Or 5 Is	4 Is
82,451 82,551 82,651 82,751 82,851	82,650 82,750 82,850	5,096 5,105 5,115 5,124 5,133	2,830 2,836 2,842 2,848 2,854	3,629 3,638 3,647 3,657 3,666	88,951 89,051 89,151 89,251 89,351	89,050 89,150 89,250 89,350 89,450	5,701 5,710 5,719 5,728 5,738	3,335 3,343 3,351 3,359 3,367	4,233 4,242 4,252 4,261 4,270	95,451 95,551 95,651 95,751 95,851	95,550 95,650 95,750 95,850 95,950	6,305 6,314 6,324 6,333 6,342	3,855 3,863 3,871 3,879 3,887	4,838 4,847 4,856 4,866 4,875
82,951 83,051 83,151 83,251 83,351	83,150 83,250 83,350	5,143 5,152 5,161 5,170 5,180	2,860 2,866 2,872 2,879 2,887	3,675 3,684 3,694 3,703 3,712	89,451 89,551 89,651 89,751 89,851	89,550 89,650 89,750 89,850 89,950	5,747 5,756 5,766 5,775 5,784	3,375 3,383 3,391 3,399 3,407	4,280 4,289 4,298 4,308 4,317	95,951 96,051 96,151 96,251 96,351	96,050 96,150 96,250 96,350 96,450	6,352 6,361 6,370 6,379 6,389	3,895 3,903 3,911 3,919 3,927	4,884 4,893 4,903 4,912 4,921
83,451 83,551 83,651 83,751 83,851	83,650 83,750 83,850	5,189 5,198 5,208 5,217 5,226	2,895 2,903 2,911 2,919 2,927	3,722 3,731 3,740 3,750 3,759	89,951 90,051 90,151 90,251 90,351	90,050 90,150 90,250 90,350 90,450	5,794 5,803 5,812 5,821 5,831	3,415 3,423 3,431 3,439 3,447	4,326 4,335 4,345 4,354 4,363	96,451 96,551 96,651 96,751 96,851	96,550 96,650 96,750 96,850 96,950	6,398 6,407 6,417 6,426 6,435	3,935 3,943 3,951 3,959 3,967	4,931 4,940 4,949 4,959 4,968
83,951 84,051 84,151 84,251 84,351	84,150 84,250 84,350	5,236 5,245 5,254 5,263 5,273	2,935 2,943 2,951 2,959 2,967	3,768 3,777 3,787 3,796 3,805	90,451 90,551 90,651 90,751 90,851	90,550 90,650 90,750 90,850 90,950	5,840 5,849 5,859 5,868 5,877	3,455 3,463 3,471 3,479 3,487	4,373 4,382 4,391 4,401 4,410	96,951 97,051 97,151 97,251 97,351	97,050 97,150 97,250 97,350 97,450	6,445 6,454 6,463 6,472 6,482	3,975 3,983 3,991 3,999 4,007	4,977 4,986 4,996 5,005 5,014
84,451 84,551 84,651 84,751 84,851	84,650 84,750 84,850	5,282 5,291 5,301 5,310 5,319	2,975 2,983 2,991 2,999 3,007	3,815 3,824 3,833 3,843 3,852	90,951 91,051 91,151 91,251 91,351	91,050 91,150 91,250 91,350 91,450	5,887 5,896 5,905 5,914 5,924	3,495 3,503 3,511 3,519 3,527	4,419 4,428 4,438 4,447 4,456	97,451 97,551 97,651 97,751 97,851	97,550 97,650 97,750 97,850 97,950	6,491 6,500 6,510 6,519 6,528	4,015 4,023 4,031 4,039 4,047	5,024 5,033 5,042 5,052 5,061
84,951 85,051 85,151 85,251 85,351	85,150 85,250 85,350	5,329 5,338 5,347 5,356 5,366	3,015 3,023 3,031 3,039 3,047	3,861 3,870 3,880 3,889 3,898	91,451 91,551 91,651 91,751 91,851	91,550 91,650 91,750 91,850 91,950	5,933 5,942 5,952 5,961 5,970	3,535 3,543 3,551 3,559 3,567	4,466 4,475 4,484 4,494 4,503	97,951 98,051 98,151 98,251 98,351	98,050 98,150 98,250 98,350 98,450	6,538 6,547 6,556 6,565 6,575	4,055 4,063 4,071 4,079 4,087	5,070 5,079 5,089 5,098 5,107
85,451 85,551 85,651 85,751 85,851	85,650 85,750 85,850	5,375 5,384 5,394 5,403 5,412	3,055 3,063 3,071 3,079 3,087	3,908 3,917 3,926 3,936 3,945	91,951 92,051 92,151 92,251 92,351	92,050 92,150 92,250 92,350 92,450	5,980 5,989 5,998 6,007 6,017	3,575 3,583 3,591 3,599 3,607	4,512 4,521 4,531 4,540 4,549	98,451 98,551 98,651 98,751 98,851	98,550 98,650 98,750 98,850 98,950	6,584 6,593 6,603 6,612 6,621	4,095 4,103 4,111 4,119 4,127	5,117 5,126 5,135 5,145 5,154
85,951 86,051 86,151 86,251 86,351	86,150 86,250 86,350	5,422 5,431 5,440 5,449 5,459	3,095 3,103 3,111 3,119 3,127	3,954 3,963 3,973 3,982 3,991	92,451 92,551 92,651 92,751 92,851	92,550 92,650 92,750 92,850 92,950	6,026 6,035 6,045 6,054 6,063	3,615 3,623 3,631 3,639 3,647	4,559 4,568 4,577 4,587 4,596	98,951 99,051 99,151 99,251 99,351	99,050 99,150 99,250 99,350 99,450	6,631 6,640 6,649 6,658 6,668	4,135 4,143 4,151 4,159 4,167	5,163 5,172 5,182 5,191 5,200
86,451 86,551 86,651 86,751 86,851	86,650 86,750 86,850	5,468 5,477 5,487 5,496 5,505	3,135 3,143 3,151 3,159 3,167	4,001 4,010 4,019 4,029 4,038	92,951 93,051 93,151 93,251 93,351	93,050 93,150 93,250 93,350 93,450	6,073 6,082 6,091 6,100 6,110	3,655 3,663 3,671 3,679 3,687	4,605 4,614 4,624 4,633 4,642	99,451 99,551 99,651 99,751 99,851	99,550 99,650 99,750 99,850 99,950	6,677 6,686 6,696 6,705 6,714	4,175 4,183 4,191 4,199 4,207	5,210 5,219 5,228 5,238 5,247
86,951 87,051 87,151 87,251 87,351	87,150 87,250 87,350	5,515 5,524 5,533 5,542 5,552	3,175 3,183 3,191 3,199 3,207	4,047 4,056 4,066 4,075 4,084	93,451 93,551 93,651 93,751 93,851	93,550 93,650 93,750 93,850 93,950	6,119 6,128 6,138 6,147 6,156	3,695 3,703 3,711 3,719 3,727	4,652 4,661 4,670 4,680 4,689	OVER \$	100,000 6100,000 YO ING THE TA	6,721 OU MUST AX RATE S	4,213 COMPUTE SCHEDULI	5,254 EYOUR ES.
87,451 87,551 87,651 87,751 87,851	87,650 87,750 87,850	5,561 5,570 5,580 5,589 5,598	3,215 3,223 3,231 3,239 3,247	4,094 4,103 4,112 4,122 4,131	93,951 94,051 94,151 94,251 94,351	94,050 94,150 94,250 94,350 94,450	6,166 6,175 6,184 6,193 6,203	3,735 3,743 3,751 3,759 3,767	4,698 4,707 4,717 4,726 4,735					
87,951 88,051 88,151 88,251 88,351	88,150 88,250 88,350	5,608 5,617 5,626 5,635 5,645	3,255 3,263 3,271 3,279 3,287	4,140 4,149 4,159 4,168 4,177	94,451 94,551 94,651 94,751 94,851	94,550 94,650 94,750 94,850 94,950	6,212 6,221 6,231 6,240 6,249	3,775 3,783 3,791 3,799 3,807	4,745 4,754 4,763 4,773 4,782					
88,451 88,551 88,651 88,751 88,851	88,650 88,750 88,850	5,654 5,663 5,673 5,682 5,691	3,295 3,303 3,311 3,319 3,327	4,187 4,196 4,205 4,215 4,224	94,951 95,051 95,151 95,251 95,351	95,050 95,150 95,250 95,350 95,450	6,259 6,268 6,277 6,286 6,296	3,815 3,823 3,831 3,839 3,847	4,791 4,800 4,810 4,819 4,828					

# **2016 California Tax Rate Schedules**



To e-file and eliminate the math, go to ftb.ca.gov. To figure your tax online, go to ftb.ca.gov and search for tax calculator.

Use only if your taxable income on Form 540, line 19 is more than \$100,000. If \$100,000 or less, use the Tax Table.

	If the amount on Form 540, line 19 is over – But not over –	Enter on Form 540, line 31	of the amount over –
Schedule X – Use if your filing status is Single or Married/RDP Filing Separately	\$ 0 \$ 8,015	\$ 0.00 + 1.00%	\$ 0
	8,015 19,001	80.15 + 2.00%	8,015
	19,001 29,989	299.87 + 4.00%	19,001
	29,989 41,629	739.39 + 6.00%	29,989
	41,629 52,612	1,437.79 + 8.00%	41,629
	52,612 268,750	2,316.43 + 9.30%	52,612
	268,750 322,499	22,417.26 + 10.30%	268,750
	322,499 537,498	27,953.41 + 11.30%	322,499
	537,498 AND OVER	52,248.30 + 12.30%	537,498
Schedule Y – Use if your filing status is Married/RDP Filing Jointly or Qualifying Widow(er) with Dependent Child	\$ 0 \$ 16,030	\$ 0.00 + 1.00%	\$ 0
	16,030 38,002	160.30 + 2.00%	16,030
	38,002 59,978	599.74 + 4.00%	38,002
	59,978 83,258	1,478.78 + 6.00%	59,978
	83,258 105,224	2,875.58 + 8.00%	83,258
	105,224 537,500	4,632.86 + 9.30%	105,224
	537,500 644,998	44,834.53 + 10.30%	537,500
	644,998 1,074,996	55,906.82 + 11.30%	644,998
	1,074,996 AND OVER	104,496.59 + 12.30%	1,074,996
Schedule Z – Use if your filing status is Head of Household	\$ 0 \$ 16,040	\$ 0.00 + 1.00%	\$ 0
	16,040 38,003	160.40 + 2.00%	16,040
	38,003 48,990	599.66 + 4.00%	38,003
	48,990 60,630	1,039.14 + 6.00%	48,990
	60,630 71,615	1,737.54 + 8.00%	60,630
	71,615 365,499	2,616.34 + 9.30%	71,615
	365,499 438,599	29,947.55 + 10.30%	365,499
	438,599 730,997	37,476.85 + 11.30%	438,599

AND OVER

70,517.82 + 12.30%

730,997

# **How to Figure Tax Using the 2016 California Tax Rate Schedules**

730,997

**Example:** Chris and Pat Smith are filing a joint tax return using Form 540. Their taxable income on Form 540, line 19 is \$125,000.

Step 1: Using Schedule Y, they find the taxable income range that includes their taxable income of \$125,000.

		Example	Your Income
Step 2:	They subtract the amount at the beginning of their range from their taxable income.	\$125,000 - 105,224 \$ 19,776	\$ - \$
Step 3:	They multiply the result from Step 2 by the percentage for their range.	\$ 19,776 x .0930 \$1,839.17	\$ x
Step 4:	They round the amount from Step 3 to two decimals (if necessary) and add it to the tax amount for their income range. After rounding the result, they will enter \$6,472 on Form 540, line 31.	\$4,632.86 + 1,839.17 \$6,472.03	\$ + \$

# THIS PAGE INTENTIONALLY LEFT BLANK

# Visit our website:

# **How To Get California Tax Information**

## **Where To Get Income Tax Forms and Publications**

**By Internet** – You can download, view, and print California income tax forms and publications at **ftb.ca.gov** or you may have these forms and publications mailed to you. Many of our most frequently used forms may be filed electronically, printed out for submission, and saved for record keeping.

By phone – To order California tax forms and publications:

- Refer to the list on page 87 and find the code number for the form you want to order.
- Call 800.338.0505.
- · Follow the recorded instructions.
- · Enter the three-digit form code when you are instructed.

Allow two weeks to receive your order. If you live outside California, allow three weeks to receive your order.

**In person** – Many post offices and libraries provide free California tax booklets during the filing season.

Employees at libraries and post offices cannot provide tax information or assistance.

Bv mail - Write to:

TAX FORMS REQUEST UNIT FRANCHISE TAX BOARD PO BOX 307 RANCHO CORDOVA CA 95741-0307

### Letters

If you write to us, be sure your letter includes your social security number or individual taxpayer identification number and your daytime and evening telephone numbers. Send your letter to:

FRANCHISE TAX BOARD PO BOX 942840 SACRAMENTO CA 94240-0040

We will respond to your letter within 10 weeks. In some cases, we may call you to respond to your inquiry, or ask you for additional information. **Do not** attach correspondence to your tax return unless the correspondence relates to an item on the return.

### **Your Rights As A Taxpayer**

The FTB's goals include making certain that your rights are protected so that you have the highest confidence in the integrity, efficiency, and fairness of our state tax system. FTB 4058, California Taxpayers' Bill of Rights, includes information on your rights as a California taxpayer, the Taxpayers' Rights Advocate Program, and how to request written advice from the FTB on whether a particular transaction is taxable. See "Where To Get Income Tax Forms and Publications."

### **Privacy Notice**

The Franchise Tax Board considers the privacy of your tax information to be of the utmost importance.

**Reasons for Information Requests** – We ask for tax return information so that we can administer the tax law fairly and correctly.

**Rights and Responsibility** – You have the right to see our records that contain your personal information. To obtain information about your records, you may write to:

DISCLOSURE OFFICER MS A181 FRANCHISE TAX BOARD PO BOX 1468 SACRAMENTO CA 95812-1468

or call: 800.852.5711 within the United States, or 916.845.6500 outside of the United States.

Your Responsibility – California Revenue and Taxation Code Sections 18501 and 18621 require you to file a tax return on the forms we prescribe if you meet certain requirements. It is mandatory that you furnish all requested information. You may be charged penalties and interest, and in certain cases, you may be criminally prosecuted if you do not provide the information we ask for, or you provide fraudulent information.

Information Disclosures – As provided by law, we may give your tax information to other tax officials to determine your tax liability or collect tax amounts you owe. If you owe the Franchise Tax Board money we may also give your information to employers, financial institutions, county recorders, or others who hold assets belonging to you.

For full text of Franchise Tax Board's Privacy Notice, get FTB 1131 ENG/SP.

# Need help with your tax return?

We provide free assistance to individuals with limited income and/or over the age of 60 who need help in completing simple federal and state income tax returns. For more information, go to **ftb.ca.gov** and search for **vita**.



The window to your info ftb.ca.gov

### The window to your information . . . MyFTB Account

MyFTB Account is a secure online service allowing you to:

- View estimated tax payments, recent payments made, and the total balance due on your account.
- Look up your California wage and withholding and FTB-issued 1099-G and 1099-INT records.
- Update your mailing address and phone number.
- Pav online with Web Pav.
- Link to additional services offered by the FTB:
  - File your tax return with CalFile
  - Apply for an installment agreement
  - Check your refund status

- Request a paper copy of your filed tax return
- Sign-up for estimated tax payment email reminders

Go to ftb.ca.gov and search for myftb account.



# Automated Phone Service

### **Automated Phone Service**

Use our automated phone service to get recorded answers to many of your questions about California Taxes and to order current year Personal Income Tax Forms and Publications. You can also:

- · Get current year tax refund information.
- Get balance due and payment information.

Have paper and pencil ready to take notes.

Telephone: 800.338.0505 from within the United States 916.845.6500 from outside the United States

#### **Answers To Tax Ouestions**

Call our automated phone service, follow the recorded instructions and enter the 3-digit code.

#### **Code Filing Assistance**

- Do I need to file a tax return?
- Which form should I use? 111
- 112 How do I file electronically and get a fast refund?
- 201 How can I get an extension to file?
- 203 What is the nonrefundable renter's credit and how do I qualify?
- I never received a Form W-2. What do I do?
- 205 I have no withholding taken out. What do I do?
- 206 Do I have to attach a copy of my federal tax return?
- 209 I lived in California for part of the year. Do I have to file a tax return?
- I did not live in California. Do I have to file a tax return?
- Who qualifies me to use the head of household filing status?
- How much can I deduct for vehicle license 222 fees?

#### **Penalties**

What is the estimate penalty rate? 403

### **Notices And Bills**

- How do I file a protest against a Notice of 503 Proposed Assessment?
- How can I get information about my 506 Form 1099-G?

#### Tax For Children

Can my child take a personal exemption credit when I claim her or him as a dependent on my tax return?

#### Miscellaneous

- What address do I send my payment to?
- How do I report a change of address?

### **Order Forms and Publications**

If your current address is on file, you can order California tax forms and publications. Call our automated phone service, follow the recorded instructions and enter the 3-digit code.

### **Code California Tax Forms and Publications**

- California Resident Income Tax Booklet: Form 540, Resident Income Tax Return
- Form 540 2EZ Tax Booklet
- Schedule CA (540), California Adjustments – Residents, FTB 3885A, Depreciation and Amortization Adjustments, and Schedule D. California Capital Gain or Loss Adjustment

Large Print Resident Booklet

970 Resident Booklet on Audio CD

907 Form 540-ES, Estimated Tax for Individuals

908 Form 540X, Amended Individual Income Tax Return

- Schedule D-1, Sales of Business Property 909
- Schedule G-1, Tax on Lump-Sum 910 Distributions
- Schedule P (540), Alternative Minimum Tax 911 and Credit Limitations - Residents
- 913 Schedule S, Other State Tax Credit
- California Nonresident Income Tax Booklet: Long and Short Form 540NR, Nonresident or Part-Year Resident Income Tax Return
- Schedule CA (540NR), California Adjustments – Nonresidents or Part-Year Residents
- Schedule P (540NR), Alternative Minimum 918 Tax and Credit Limitations - Nonresidents or Part-Year Residents
- 932 FTB 3506, Child and Dependent Care **Expenses Credit**
- 938 FTB 3514, California Earned Income Tax Credit
- 937 FTB 3516, Request for Copy of Personal Income Tax or Fiduciary Tax Return
- 921 FTB 3519, Payment for Automatic Extension for Individuals
- 922 FTB 3525, Substitute for W-2 Wage and Tax Statement
- 923 FTB 3526, Investment Interest Expense Deduction
- 939 FTB 3532, Head of Household Filing Status Schedule
- FTB 3540, Credit Carryover and Recapture 940 Summary
- FTB 3567, Installment Agreement Request FTB 3800, Tax Computation for Certain 949
- 924 Children with Investment Income
- 929 FTB 3801, Passive Activity Loss Limitations
- FTB 3805E, Installment Sale Income 925
- 928 FTB 3805P, Additional Taxes from Qualified Retirement Plans
- FTB 3805V, Net Operating Loss (NOL) -926 Individuals
- FTB 4058, California Taxpayers' Bill of 943
- 927 FTB 5805, Underpayment of Estimated Tax by Individuals and Fiduciaries
- FTB Pub. 1001, Supplemental Guidelines to 919 California Adjustments
- 920 FTB Pub. 1005, Pension and Annuity Guidelines
- FTB Pub. 1006, California Tax Forms and Related Federal Forms
- 946 FTB Pub. 1008, Federal Tax Adjustments and Your Notification Responsibilities
- FTB Pub. 1031, Guidelines for Determining 941 Resident Status
- 942 FTB Pub. 1032, Tax Information for Military Personnel
- 951 FTB Pub. 1051A, Guidelines for Married/ RDP Filing Separate Returns
- FTB Pub. 1540, California Head of Household Filing Status

## (Keep This Booklet For Future Use)

### **Current Year Refund Information**

If you file by mail, wait at least 8 weeks after you file your tax return before you call to find out about your refund. You need your social security number, the numbers in your street address, box number, route number, or PMB number, and your ZIP Code to use this service.

### **Balance Due and Payment** Information

Wait at least 45 days from the date you mailed your payment before you call to verify receipt. You need your social security number, the numbers in your street address, box number, route number, or PMB number, and your ZIP Code to use this

### **General Phone Service**

Telephone assistance is available year-round from 7 a.m. until 5 p.m. Monday through Friday, except holidays. Hours are subject to change.

Telephone: 800.852.5711 from within

the United States

916.845.6500 from outside

the United States

800.829.1040 for federal

tax questions, call the IRS TTY/TDD:

800.822.6268 for persons with hearing or speech impairments

Large-print forms and instructions - The Resident Booklet is available in large print upon request and is also available on audio CD. See "Order Forms and Publications" or "Where To Get Income Tax Forms and Publications."

### Asistencia en español

Asistencia telefónica está disponible durante todo el año desde las 7 a.m. hasta las 5 p.m. de lunes a viernes, excepto días feriados. Las horas están sujetas a cambios.

Teléfono: 800.852.5711 dentro de los

Estados Unidos

916.845.6500 fuera de los

**Estados Unidos** 

800.829.1040 para preguntas sobre impuestos federales llame al IRS

800.822.6268 para personas con TTY/TDD:

discapacidades auditivas o

del habla

# THIS PAGE INTENTIONALLY LEFT BLANK

# Visit our website:

ftb.ca.gov